

Workbook. 2023-2024

GENERAL INFORMATION

Our production started off and continues to be of an artisanal nature. Our lamps are not produced in large series, from moulds or sophisticated plants but they are hand-crafted by our artisans. Slight flaws are thus not to be considered defects, but rather the typical characteristics of manual work.

Catellani & Smith declares under its own responsibility that its products meet the essential requirements of EC directives and comply with EN 60598 for luminaires and related components. Catellani & Smith lamps are built with a voltage of 220/240V. The pricelist specifies which luminaires are compatible with a voltage of 110V (with standard EC components and not with UL certified components) and which ones can be compatible upon request, by making some styling and technical modifications (price estimate to be provided).

Production is tested 100%; each product undergoes a thorough quality control that guarantees it is intact and fully functional. The guarantee covers the item for 2 years from the date of purchase, including the right to a replacement or to the repair of the product or parts thereof affected by manufacturing defects detected at the time of purchase or that arise over the next two years. The guarantee does not cover any damage to luminaires caused by connection to incompatible dimmers or control and dimming systems. Compatibility of our products with dimmers or home automation systems must be checked prior to purchase and it is the responsibility of the customer or person acting for him/her.

The guarantee does not include any refunds for the intervention of gualified staff (electrician, etc.) or costs for the installation/disassembly or costs related to equipment (such as scaffolding access platforms, scaffolding, etc.) required to access the luminaires and perform maintenance and control operations on them.

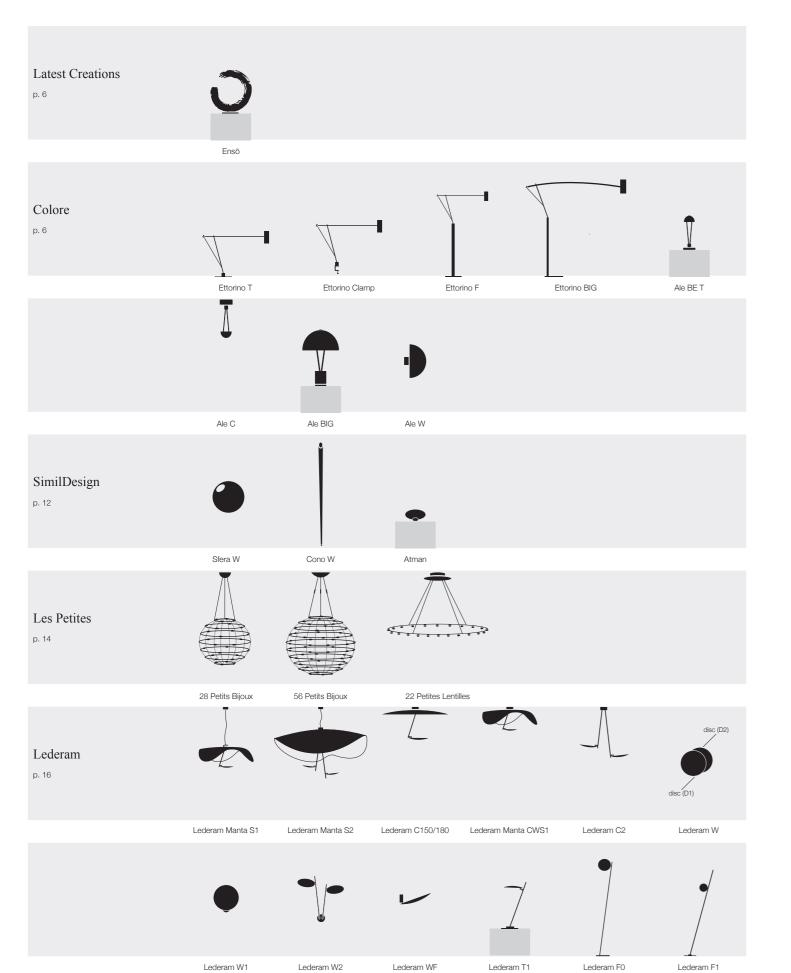
It is advisable always to test the luminaires on the ground before final installation if they are to be fitted under special circumstances or connected to control and dimming systems.

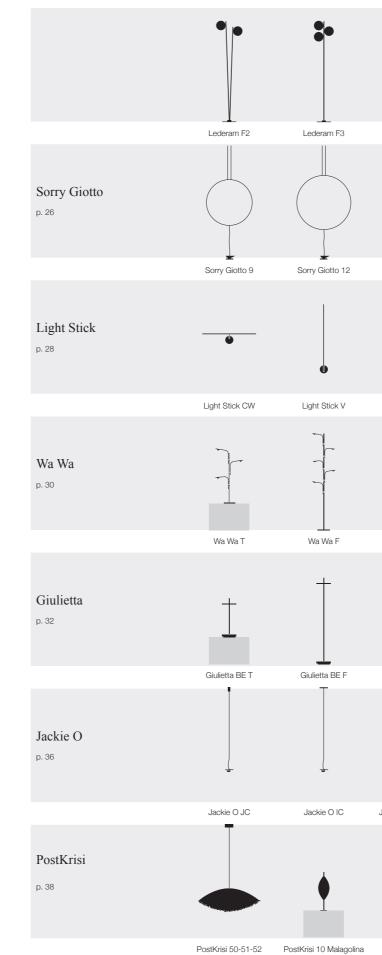
In compliance with the regulations in force, the manufacturer reserves the right to make any styling or technical changes without prior notice. Such changes also include the type and wattage of light bulbs and electronic parts. These changes are due to market availability issues since it is continuously growing and evolving, and it tends to eliminate certain products in favour of others, discontinuing their production without notice (which is increasingly often the case with LED bulbs).

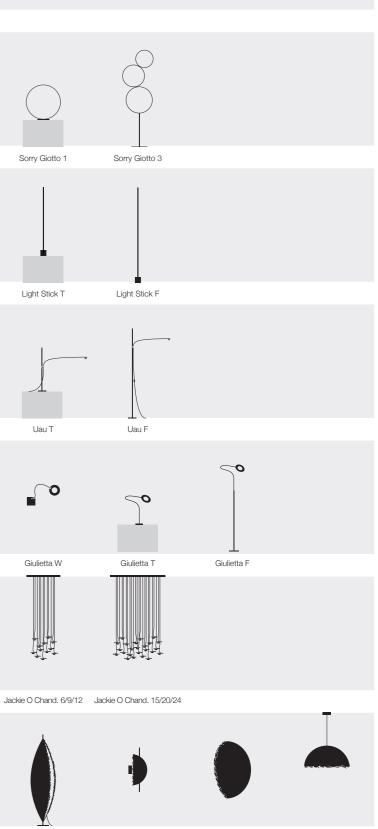
According to regulation 2017/1369, starting from 01/03/2022 the new energy efficiency classification comes into force, which also concerns light sources. The rating scale goes from A (maximum efficiency) to G (minimum efficiency), replacing the previous scale from A +++ to D, as required by Directive 2010/30 / EU currently in force. Based on warehouse supplies, we will update the indication of the energy class in our documentation.

The Catellani & Smith Workbook is designed to help and protect the customer in his/her choice of products. We therefore recommend that you read each section thoroughly, given the complexity of the electronic parts, and that you check the compatibility between the various components (such as dimmers, light sources, etc.) and contact qualified staff for the choice and installation of products.

Latest creations / Colore / SimilDesign / Les Petites / Lederam / Sorry Giotto / Light Stick / Wa Wa / Giulietta / Jackie O / PostKrisi / Fil de Fer / Lucenera / Stchu-Moon / Macchina della Luce / Luci d'Oro / Turciù / Oggetti Senza Tempo / Other Smiths / Medousê / More / Sypha / Fil de Fer / Limited edition





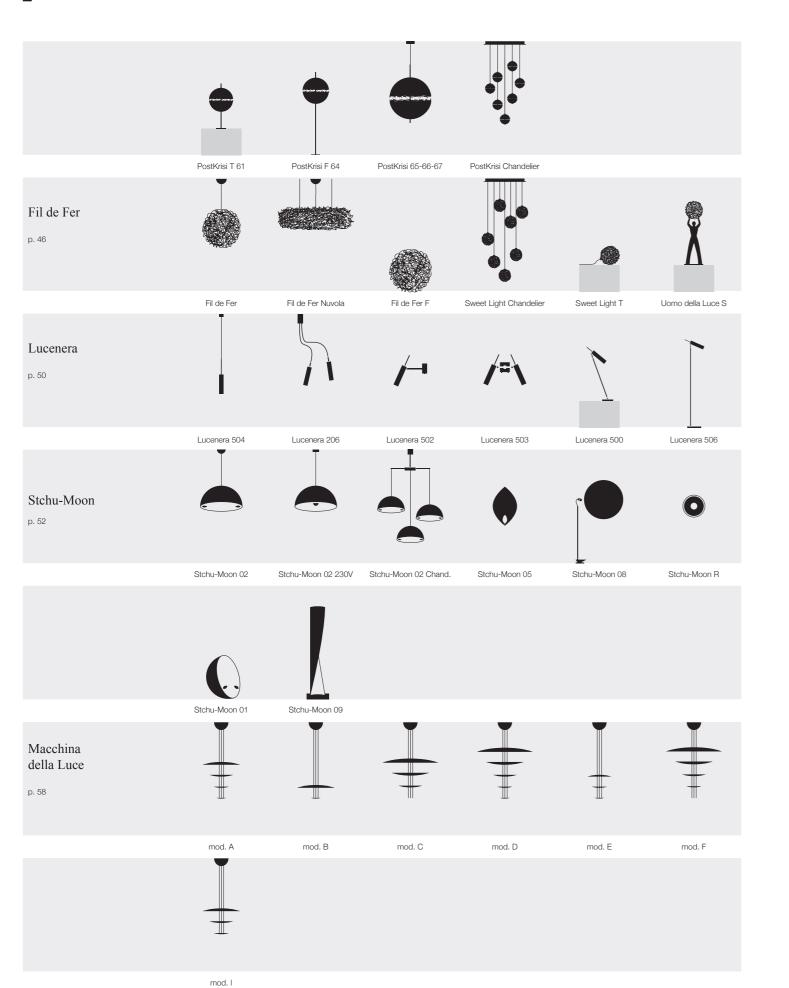


PostKrisi F 100

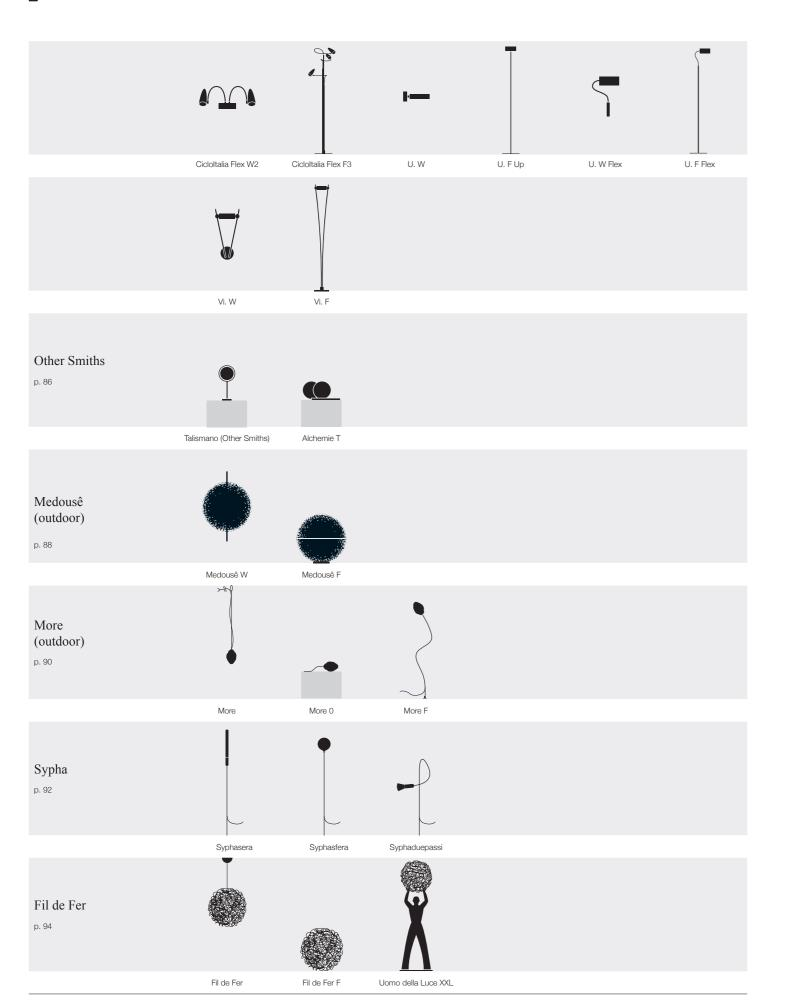
PostKrisi W 21-40

PostKrisi CW 70

PostKrisi 49









Technical information

p. 100

| Mains voltage LED | p. 100 | Ou |
|--|--------|-----|
| Lederam: colour combinations and details | p. 102 | Me |
| Chandelier | p. 104 | Ins |
| Macchina della Luce LED boards | p. 106 | PS |
| Stchu-Moon LED boards | p. 107 | Dri |
| Outdoor: Gel box system | p. 108 | Ins |
| Outdoor: Quick connectors system | p. 109 | Dir |
| | | |

| Outdoor accessories | p. 110 |
|---|--------|
| Medousê installation suggestions | p. 111 |
| Installation suggestions for Sypha/More | p. 112 |
| PSU (Power Supply Unit) Kits for Jackie O and Gold Moon | p. 114 |
| Drivers @24V DC | p. 115 |
| Instructions for the connection of multiple Pepita and Ametista | p. 116 |
| Dimming wiring diagrams | p. 117 |

Latest creations

[*Finishes*] // **Brass** (an alloy of copper and zinc) is a very elegant finish, yellow-gold in colour, with an excellent corrosion resistance. We use it untreated, therefore it may oxidise with time. Regular cleaning helps preserving its original appearance and slow down the ageing process, which might be anyway accelerated by the weather, frequent handling or conditions of high humidity. / **Hand painting** is chosen for its deliberate textured effect and uniqueness of result. Any irregularities or unevenness in the coating cannot be considered defect, but rather a hallmark of the artisanal crafting process.

[*Note*] // The **lumen** value refers to the rated lumen output of the light source; for the driver 110-240V is supplied with the electrical plug suitable for the market of reference differs from your standard.

p. 17

| Enso / table lamp | voltage | source | type | watt | lumen | К | CRI | en. class | driver/transformer | dimmer |
|--|----------|-------------------------|-----------|--------------|-------|------|-----|-----------|--------------------|--------------------------------|
| ENSO / blue / brass base / black dimmer and wire | 110-240V | constant current LED | LED board | 11x1W 11W | 1749 | 2700 | >90 | F | plug driver* | included (memory last step) |

66 cm ca.

25x15 cm

Colore

[*Finishes*] // **Brass** (an alloy of copper and zinc) is a very elegant finish, yellow-gold in colour, with an excellent corrosion resistance. We use it untreated, therefore it may oxidise with time. Regular cleaning helps preserving its original appearance and slow down the ageing process, which might be anyway accelerated by the weather, frequent handling or conditions of high humidity.

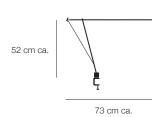
[Note] // The lumen value refers to the rated lumen output of the light source; for the lamp's output please refer to our bim files (see website). / (*) The plug driver 110-240V is supplied with the electrical plug suitable for the market of reference only. Please specify in stage of order if the destination of the product differs from your standard.

p. 23 52 cm ca.

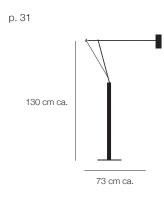
| Ettorino T / table lamp | voltage | source | type | watt | lumen | К | CRI | en. class | driver/transformer | dimmer |
|---|----------|--------------------------------|---------|------|-------|------|-----|-----------|--------------------|--------|
| ETRT / colourful (white/red/yellow/blue) / red man silhouette / nickel dimmer / blue wire | | | | | | | | | | |
| ETRTB / black / red man silhouette / nickel dimmer / black wire | 110-240V | constant current LED 300 mA | COB LED | 10W | 1441 | 2700 | 80 | E | plug driver* | |
| ETRTW / white / red man silhouette / nickel dimmer / blue wire | | | | | | | | | | |

| ne lamp's output please refer to our bim files (see website). / (*) The plug ice only. Please specify in stage of order if the destination of the product |
|--|
| |
| |
| |
| |
| |
| |
| |
| |

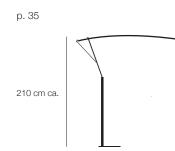
p. 27



| Ettorino Clamp / table lamp with clamp | voltage | source | type | watt | lumen | К | CRI | en. class | driver/transformer | dimmer |
|---|----------|--------------------------------|---------|------|-------|------|-----|-----------|--------------------|--------------------------------|
| ETRC / colourful (white/red/yellow/blue) / red man silhouette / nickel dimmer / blue wire | | | | | | | | | | |
| ETRCB / black / red man silhouette / nickel dimmer / black wire | 110-240V | constant current LED 300 mA | COB LED | 10W | 1441 | 2700 | 80 | E | plug driver* | included (memory last step) |
| ETRCW / white / red man silhouette / nickel dimmer / blue wire | | | | | | | | | | |



| Ettorino F / standing lamp | voltage | source | type | watt | lumen | К | CRI | en. class | driver/transformer | dimmer |
|---|----------|--------------------------------|---------|------|-------|------|-----|-----------|--------------------|-------------|
| ETRF / colourful (white/red/yellow/blue) / red man silhouette / blue wire | | | | | | | | | | |
| ETRFB / black / red man silhouette / black wire | 110-240V | constant current LED 300 mA | COB LED | 10W | 1441 | 2700 | 80 | E | plug driver* | push dimmer |
| ETRFW / white / red man silhouette / blue wire | | | | | | | | | | |



| Ettorino BIG / standing lamp | voltage | source | type | watt | lumen | К | CRI | en. class | driver/transformer | dimming |
|--|----------|-------------------------|--------------|------|-------|------|-----|-----------|--------------------|----------------------------|
| ETRBIG / colourful (white/red/yellow/blue) / red man silhouette / black wire | | | COB LED | 15W | 2187 | 2700 | 80 | D | | push dimmer (downwards) |
| ETRBIGB / black / red man silhouette / black wire | 110-240V | constant current LED | | | | | | | plug driver* | on/off |
| ETRBIGW / white / red man silhouette / black wire | | | interch. LED | 1W | 140 | 2700 | 85 | D | | (upwards) |

205 cm ca.

| | Ale BE T / battery table lamp | battery | source | type | watt | lumen | K | CRI | en. class | battery charger | dimmer |
|-----------|---|--------------------------|------------------|-----------|-------|-------|------|-----|-----------|-------------------------|--------|
| \square | ALEBT / colourful (white/red/yellow/blue) / black fly | | | | | | | | | | |
| 30 cm ca. | ALEBTFL / fluo (orange/blue/yellow/magenta) / black fly | Li-iON 3,7V 4100 mA/h | constant voltage | LED board | 1.5W | 219 | 2700 | >80 | | input 110/240V output | on/off |
| <u> </u> | ALEBTB / black / white fly | | LED | LED board | 1,500 | 219 | 2700 | >00 | | 5V@1,2 A (EU plug only) | switch |
| Ø 11 cm | ALEBTW / white / black fly | | | | | | | | | | |

8

p. 41

p. 45



| Ale C / ceiling lamp | voltage | source | type | watt | lumen | К | CRI | en. class | driver/transformer | dimming |
|--|--------------------------------|------------------|---------|------|-------|------|-----|-----------|-------------------------|------------|
| ALEC / colourful (white/red/yellow/blue) | | | | | | | | | | |
| ALECFL / fluo (orange/blue/yellow/magenta) | 240V | constant current | COB LED | 9W | 1296 | 2700 | 80 | _ | constant current driver | IGBT/Triac |
| ALECB / black | (110V available on request) | LED 270 mA | COB LED | 900 | 1290 | 2700 | 80 | | constant current onver | dimmable |
| ALECW / white | 1 | | | | | | | | | |

p. 49 76 cm ca.

| Ale BIG / table lamp | voltage | source | type | watt | lumen | К | CRI | en. class | driver/transformer | dimmer |
|--|----------|----------------------|---------|------|-------|------|-----|-----------|--------------------|------------|
| LEBIG / colourful (white/red/yellow/blue) / black fly and wire | | | | | | | | | | |
| LEBIGFL / fluo (orange/yellow/magenta) / black fly and wire | 110-240V | constant current LED | COB LED | 15W | 2187 | 2700 | 80 | D | plug driver* | push dimme |
| LEBIGB / black / white fly / black wire | | | OOD LED | 1500 | 2107 | 2100 | 00 | U | plug unver | pusirumini |
| ALEBIGW / white / black fly and wire | | | | | | | | | | |

| p. | 55 |
|-----|----|
| P . | ~~ |

10

Ø 25 cm ca.

| Ale W / wall lamp | voltage | source | type | watt | lumen | К | CRI | en. class | driver/transformer | dimming |
|--|--|------------------|------------|-----------|-------|------|------|-----------|-------------------------|-------------------------|
| ALEW / colourful (white base / blue shade) / black fly | | | | | | | | | | |
| ALEWFL / fluo (white base / magenta shade) / black fly | 240V (110V available on request) | constant current | LED board | 13W | 2019 | 2700 | >80 | F | constant current driver | IGBT/Triac |
| ALEWB / black (white base / black shade) / white fly | | | LED 500 mA | LLD board | 1377 | 2019 | 2700 | 200 | | Constant Current Univer |
| ALEWW / white (white base and shade) / black fly | | | | | | | | | | |

| Hand painting is chosen for its deliberate textured effect and uniqueness of result. Any irregularities in the coating cannot be considered defect, but rather a hallmark of the artisanal crafting process. g (metal plating process) is chosen by the designer for its elegant and warm finish. To prevent any natural ss, it requires regular cleaning. In alternative to nickel coating, customized finishes (i.e. chrome plating) d upon request. | [<i>Note</i>] // The lun driver 110-240V is differs from your st | nen value refers to the ra s supplied with the electr tandard. | ated lumen output of th | ne light source; ne market of rel | for the lamp | p's output p ly. Please s | please refer specify in st | r to our bim file tage of order if | s (see website). / (*) Th the destination of the p | ∋ plug oduct |
|--|---|--|---------------------------------------|---|---|--|---|---|--|--|
| | | | | | | | | | | |
| | | | | | | | | | | |
| | Ŭ | | | | | | | | | dimming IGBT/Triac |
| | Il lamp Il mirrored | - | 240V (110V available constant current | 240V (110V available constant current COP LED | 240V (110V available constant current COR LED 15W | 240V (110V available constant current COP LED 15W 2197 | 240V (110V available constant current COP LED 15W 2197 2700 | 240V (110V available constant current COP LED 15W 2192 2700 290 | 240V (110V available constant current COP LED 15W 2197 2700 80 D | 240V (110V available constant current COR LED 15W 2197 2700 P0 D constant current driver |

| p. | 65 | |
|----|----|--|
| | | |



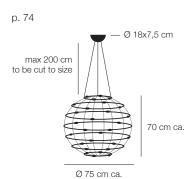
| $Cono \ W$ / wall lamp with floor connection | voltage | source | type | watt | lumen | к | CRI | en. class | driver/transformer | dimmer |
|--|---------|-------------------------------|---------|--------|-------|------|-----|-----------|--------------------|---------------|
| CNW / blue/internal irregular with gold coloured leaf / black wire | | constant current LED 450mA | COB LED | 15W | 2187 | 2700 | 80 | D | plug driver* | push dimmer |
| | | LED bulb | G4 bulb | max 1W | 67 | 2700 | 80 | F | - plug driver* | on/off switch |

p. 66

| | 8 cm |
|-------|------|
| 16 cm | |

| Atman / table lamp | voltage | source | type | watt | lumen | к | CRI | en. class | driver/transformer dimmer |
|--|-------------------------------|--------------------------------|--------------|------|-------|------|-----|-----------|--|
| AT / oval crystal glass / nickel base / blue wire / black dimmer | 220-240V (EU plug only) | constant current LED 350 mA | interch. LED | 1x1W | 140 | 2700 | 85 | D | constant current plug driver included (EU plug only) (memory 100%) |
| ATPL / oval crystal glass / nickel base / blue wire / black dimmer | 110-240V (all other plugs) | constant current LED 350 mA | interch. LED | 1x1W | 140 | 2700 | 85 | D | constant current plug driverincluded(all other plugs)*(memory last step) |

| Les Petites | [<i>Finishes</i>] // Satin brass (an alloy of copper and zinc) is a very elegant finish, yellow-gold in colour, with an excellent corrosion resistance. We use it untreated, therefore it may oxidise with time. Regular cleaning helps preserving its original appearance and slow down the ageing process, which might be anyway accelerated by the weather, frequent handling or conditions of high humidity. | [<i>Note</i>] // The lumen value refers to the rated lumen output of the light source; for the lamp's output please refer to our bim files (see website). / (*) The remote control provided allows to switch on and dim independently the LED strip on the base and the LEDs on the oval. The system (we use Casambi) can be programmed and controlled also via app. / (**) Our LEDs can be dimmed by using compatible dimmers tested specifically to dim very low loads. We suggest checking the minimum load of the dimmer before installation. |
|-------------|---|--|
| | | |
| | | |



| | 28 Petits Bijoux / pendant lamp | voltage | source | type | watt | lumen | K | CRI | en. class | driver/transformer | dimming |
|------|---|---------------|-----------------------------|--------------------|--------------|-------|------|-----|-----------|-------------------------|---------------------|
| :11) | PB28 / untreated brass rings / white base / transparent covers with brass clips | 110V* or 240V | constant voltage 24V LED | interch. LED board | 28x1W 28W | 4004 | 2700 | >80 | G | constant voltage driver | YES IGBT/Triac** |

*110V version available with white base Ø 21x10,5 cm

weight 6 kg



| | 56 Petits Bijoux / pendant lamp | voltage | source | type | watt | lumen | к | CRI | en. class | driver/transformer | dimming |
|---|---|--------------|-----------------------------|--------------------|--------------|-------|------|-----|-----------|-------------------------|---------------------|
| 1 | PB56 / untreated brass rings / white base / transparent covers with brass clips | 110V or 240V | constant voltage 24V LED | interch. LED board | 56x1W 56W | 8008 | 2700 | >80 | G | constant voltage driver | YES IGBT/Triac** |

weight 13 kg

| p. 83 | Ø 17x4 cm | 22 Petites Lentilles / pendant lamp | voltage | source | type | watt | lumen | К | CRI | en. class | driver/transformer | dimming |
|----------------------------|---------------------------------------|---|----------------|------------------|---|--------------|-------|------|------|-----------|-------------------------|-------------------------|
| | | PL22 / untreated brass oval / white base / transparent lens with brass holder | 110\/ or 040\/ | constant voltage | interch. LED board | 22x1W 22W | 3146 | 2700 | . 90 | | constant valtage driver | wireless indipendent |
| max 200 cm to be cut to | | | 110V or 240V | 24V LED | low voltage LED strip (directed upwards) | 4W | 150 | 2700 | >80 | G | constant voltage driver | (remote control incl.)* |
| to be cut to size | · · · · · · · · · · · · · · · · · · · | | | | | | | | | | | |

120x60 cm ca.

Lederam

F

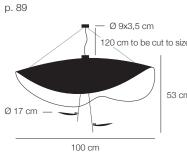
[*Note*] // The **lumen** value refers to the rated lumen output of the light source; for the lamp's output please refer to our bim files (see website). / (*) Mains voltage LED modules and COB LED are dimmable using IGBT (trailing edge) dimmers designed specifically for LED sources. Their dimming is extremely delicate: incompatible dimmers may cause irreparable damage to the LED. Some dimmers on the market have a NO button (Normally Open) or are specific connector socket-mounted or recessed. They are generally inserted into junction boxes; their limited thickness facilitates the installer's task and makes the dimmer fit for installation even in shallow boxes. Dimmers with an integrated radio dimmer for both manual (NO button) and wireless control are also available. It is important to note that during adjustment the dimming appears less precise, with some flickering. Furthermore some types of dimmer, even if they have been recommended by the manufacturers themselves, have visible flickering (almost essentially down to a minimum) depending on the mains and on the type of interference present. The problem can be solved by increasing the minimum value setting of the potentiometer on the dimmer. Low voltage DALI or 1...10V versions available on request. / (**) The plug driver 110-240V is supplied with the electrical plug suitable for the market of reference only. Please specify in stage of order if the destination of the product differs from your standard.

p. 88



| | Lederam Manta S1 / pendant lamp | voltage | source | type | watt | lumen | к | CRI | en. class | driver/transformer | dimming |
|-----|--|---------|--|--------------|------------------|--------|--------|------|-----------|--------------------|---------|
| | LS13 / shade black/gold / black rod / gold disc / black base | | | | | | | | | | |
| | LS14 / shade black/copper / black rod / copper disc / black base | | | | | | | | | | |
| | LS15 / shade white/white / gold rod / white disc / white base | 240V | mains voltage LED (mains voltage LED) | LED module | 1x17W (1x14W) | (1540) | 2700 | >80 | | | YES* |
| | LS16 / shade white/gold / satin rod / white disc / white base | (110V) | | (LED module) | | | (2700) | (80) | (A+) | - | (YES*) |
| ca. | LS18 / shade white/white / satin rod / white disc / white base | () | (| (| () | (| (, | (00) | (/ | | () |
| | LS110 / shade white/white / white rod / white disc / white base | | | | | | | | | | |

weight 2 kg



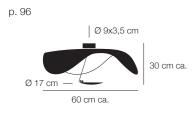
| | Lederam Manta S2 / pendant lamp | voltage | source | type | watt | lumen | К | CRI | en. class | driver/transformer | dimming |
|---------|---|---------|---------------------|--------------|----------------|--------|--------|------|-----------|--------------------|---------|
| to size | LS23 / shade black/gold / black rods / gold discs / black bases | | | | | | | | | | |
| | LS24 / shade black/copper / black rods / copper discs / black bases | 240V | mains voltage LED | LED module | 2x17W 34W | 3100 | 2700 | >80 | F | | YES* |
| | LS25 / shade white/white / gold rods / white discs / white bases | | | | | | | | | - | |
| 53 cm | LS26 / shade white/gold / satin rods / white discs / white bases | (110V) | (mains voltage LED) | (LED module) | (2x14W 28W) | (3080) | (2700) | (80) | (A+) | | (YES*) |
| | LS28 / shade white/white / satin rods / white discs / white bases | | | | | | | | | | |

weight 5,5 kg

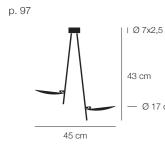
p. 93

| p. 93 | Lederam C150 / ceiling lamp | voltage | source | type | watt | lumen | к | CRI | en. class | driver/transformer | dimming |
|------------|--|---------|---------------------|--------------|---------|--------|--------|------|-----------|--------------------|---------|
| Ø 9x3,5 cm | LC1503 / shade black/gold / black rod / gold disc / black base | | | | | | | | | | |
| 26 cm ca | LC1504 / shade black/copper / black rod / copper disc / black base | | | | | | | | _ | | |
| Ø 17 cm — | LC1505 / shade white/white / gold rod / white disc / white base | 240V | mains voltage LED | LED module | 1x17W | 1550 | 2700 | >80 | F | | YES* |
| Ø 50 cm | LC1506 / shade white/gold / satin rod / white disc / white base | (110V) | (mains voltage LED) | (LED module) | (1x14W) | (1540) | (2700) | (80) | (A+) | - | (YES*) |
| | LC1508 / shade white/white / satin rod / white disc / white base | | (| () | () | (, | () | (00) | (/ | | |
| | LC15010 / shade white/white / white rod / white disc / white base | | | | | | | | | | |

| p. 93 | | Lederam C180 / ceiling lamp | voltage | source | type | watt | lumen | К | CRI | en. class | driver/transformer | dimming |
|------------|-----------|--|---------|---------------------|------------|----------|--------|--------|------|-----------|--------------------|---------|
| Ø 9x3,5 cm | | LC1803 / shade black/gold / black rod / gold disc / black base | | | | | | | | | | |
| | | LC1804 / shade black/copper / black rod / copper disc / black base | | | | | | | | | | |
| | 35 cm ca. | LC1805 / shade white/white / gold rod / white disc / white base | 240V | mains voltage LED | LED module | 1x25W | 2875 | 2700 | 90 | E | | YES* |
| Ø 25 cm — | | LC1806 / shade white/gold / satin rod / white disc / white base | (110V) | (mains voltage LED) | (COB LED) | (1x30W) | (2190) | (2700) | (90) | (A+) | - | (YES*) |
| 80 cm ca. | | LC1808 / shade white/white / satin rod / white disc / white base | | (mano voltago EED) | (000 220) | (1,0011) | (2100) | (2100) | (00) | (***) | | (120) |
| | | LC18010 / shade white/white / white rod / white disc / white base | | | | | | | | | | |



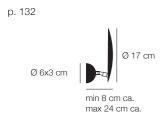
| Lederam Manta CWS1 / ceiling or wall lamp | voltage | source | type | watt | lumen | К | CRI | en. class | driver/transformer | dimming |
|--|---------|---------------------|--------------|---------|--------|--------|------|-----------|--------------------|---------|
| LCWS13 / shade black/gold / black rod / gold disc / black base | | | | | | | | | | |
| LCWS14 / shade black/copper / black rod / copper disc / black base | | | | | | | | | | |
| LCWS15 / shade white/white / gold rod / white disc / white base | 240V | mains voltage LED | LED module | 1x17W | 1550 | 2700 | >80 | F | | YES* |
| LCWS16 / shade white/gold / satin rod / white disc / white base | (110V) | (mains voltage LED) | (LED module) | (1x14W) | (1540) | (2700) | (80) | (A+) | - | (YES*) |
| LCWS18 / shade white/white / satin rod / white disc / white base | (1.01) | (mane ronage 220) | (225 110000) | | (1010) | (2.00) | (00) | () | | (120) |
| LCWS110 / shade white/white / white rod / white disc / white base | | | | | | | | | | |



| | Lederam C2 / ceiling lamp | voltage | source | type | watt | lumen | к | CRI | en. class | driver/transformer | dimming |
|---------|---|---------|---------------------|--------------|----------------|--------|--------|------|-----------|--------------------|---------|
| <2,5 cm | LC22 / black discs / satin rods / black base | | | | | | | | | | |
| | LC23 / gold discs / black rods / black base | 240V | mains voltage LED | LED module | 2x17W 34W | 3100 | 2700 | >80 | F | | YES* |
| ı | LC24 / copper discs / black rods / black base | _ | | | | | | | | - | |
| 17 cm | LC25 / white discs / gold rods / white base | (110V) | (mains voltage LED) | (LED module) | (2x14W 28W) | (3080) | (2700) | (80) | (A+) | | (YES*) |
| | LC26 / white discs / satin rods / white base | | | | | | | | | | |

| p. 99 | Lederam W 17 / wall lamp | voltage | source | type | watt | lumen | K | CRI | en. class | driver/transformer | dimming |
|-------------------------|---|---------|---------------------|--------------|---------|--------|--------|------|-----------|--------------------|---------|
| disc (D2) disc (D1) | LW171 / disc D1 black/copper - disc D2 copper/black / black base | | | | | | | | | | |
| | LW172 / disc D1 black/gold - disc D2 gold/black / black base | 0.4017 | | | | 4550 | 0700 | | _ | | VEOL |
| Ø 7x2,5 cm | LW173 / disc D1 gold/gold - disc D2 gold/white / white base | 240V | mains voltage LED | LED module | 1x17W | 1550 | 2700 | >80 | F | | YES* |
| | LW174 / disc D1 copper/copper - disc D2 copper/white / white base | (110V) | (mains voltage LED) | (LED module) | (1x14W) | (1540) | (2700) | (80) | (A+) | | (YES*) |
| 9 cm ca. | LW175 / disc D1 white/gold - disc D2 gold/white / white base | | (| | | | (, | (34) | | | · · · / |
| | LW176 / disc D1 white/copper - disc D2 copper/white / white base | | | | | | | | | | |

| p. 99 | Lederam W 25 / wall lamp | Voltago | 001/200 | turo | wott | lumon | к | CRI | | driver/transformer | dimming |
|-----------------------|---|---------|---------------------|--------------|---------|--------|--------|------|-----------|--------------------|------------|
| p. 99 | | voltage | source | type | watt | lumen | r. | | en. class | unver/transformer | aiming |
| disc (D2) disc (D1) | LW251 / disc D1 black/copper - disc D2 copper/black / black base | | | | | | | | | | |
| | LW252 / disc D1 black/gold - disc D2 gold/black / black base | 0.4014 | | | | 4550 | 0700 | | _ | | N/FOt |
| Ø 7x2,5 cm | LW253 / disc D1 gold/gold - disc D2 gold/white / white base | 240V | mains voltage LED | LED module | 1x17W | 1550 | 2700 | >80 | F | | YES* |
| UET | LW254 / disc D1 copper/copper - disc D2 copper/white / white base | (110V) | (mains voltage LED) | (LED module) | (1x14W) | (1540) | (2700) | (80) | (A+) | | (YES*) |
| 9 cm ca | LW255 / disc D1 white/gold - disc D2 gold/white / white base | | (| | | | | | | | - <i>T</i> |
| 9 cm ca | LW256 / disc D1 white/copper - disc D2 copper/white / white base | | | | | | | | | | |



| | Lederam W1 17 / wall lamp | voltage | source | type | watt | lumen | К | CRI | en. class | driver/transformer | dimming |
|-----------|---|---------|---------------------|--------------|---------|--------|--------|------|-----------|--------------------|---------|
| | LW1171 / black disc / black base | | | | | | | | _ | | |
| 17 cm | LW1173 / gold/black disc / black base | 240V | mains voltage LED | LED module | 1x17W | 1550 | 2700 | >80 | F | _ | YES* |
| | LW1174 / copper/black disc / black base | (110V) | (mains voltage LED) | (LED module) | (1x14W) | (1540) | (2700) | (80) | (A+) | | (YES*) |
| a. ca. | LW1176 / white disc / white base | | | | | | | | | | . , |

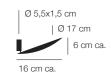




| Lederam W1 25 / wall lamp | voltage | source | type | watt | lumen | К | CRI | en. class | driver/transformer | dimming | |
|--|----------|----------------------------|---------------------------------|--------------|--------|--------|------|-----------|--------------------|---------|----------|
| LW1251 / disc Ø 25 cm black / black base | | | | | | | | _ | | | |
| LW1253 / disc Ø 25 cm gold/black / black base | 240V | mains voltage LED | LED module | 1x17W | 1550 | 2700 | >80 | F | | YES* | |
| LW1254 / disc Ø 25 cm copper/black/ black base | . (110V) | (mains voltage LED) | (LED module) | (1x14W) | (1540) | (2700) | (80) | (A+) | | (YES*) | |
| LW1256 / disc Ø 25 cm white / white base | (1100) | (TTUV) (mains voitage LED) | (mains voitage LED) (LED module | (LED MODULE) | . , | | | (| | | <i>I</i> |

| p. 101 | Lederam W2 / wall lamp | voltage | source | type | watt | lumen | K | CRI | en. class | driver/transformer | dimming |
|------------|---|---------|---------------------|--------------|----------------|--------|--------|------|-----------|--------------------|---------|
| | LW22 / black discs / satin rods / black base | | | | | | | | | | |
| 47 cm | LW23 / gold discs / black rods / black base | 240V | mains voltage LED | LED module | 2x17W 34W | 3100 | 2700 | >80 | F | | YES* |
| | LW24 / copper discs / black rods / black base | | | | | | | | | - | |
| Ø 7x2,5 cm | LW25 / white discs / gold rods / white base | (110V) | (mains voltage LED) | (LED module) | (2x14W 28W) | (3080) | (2700) | (80) | (A+) | | (YES*) |
| 45 cm | LW26 / white discs / satin rods / white base | | | | | | | | | | |

p. 102



| Lederam WF 17 / wall lamp | voltage | source | type | watt | lumen | К | CRI | en. class | driver/transformer | dimming |
|---|---------|---------------------|--------------|---------|--------|--------|------|-----------|--------------------|---------|
| LWF171 / black disc / black base | | | | | | | | _ | | |
| LWF173 / gold/white disc / white base | 240V | mains voltage LED | LED module | 1x17W | 1550 | 2700 | >80 | F | | YES* |
| LWF174 / copper/white disc / white base | (110V) | (mains voltage LED) | (LED module) | (1x14W) | (1540) | (2700) | (80) | (A+) | - | (YES*) |
| LWF176 / white disc / white base | | (| (| | (1910) | () | (30) | | | (|



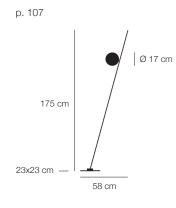
| | Lederam WF 25 / wall lamp | voltage | source | type | watt | lumen | К | CRI | en. class | driver/transformer | dimming |
|----------|---|---------|---------------------|--------------|---------|--------|--------|------|-----------|--------------------|---------|
| 5 cm | LWF251 / black disc / black base | 0.401/ | | | 4.0514 | 0075 | 0700 | | _ | | NEO1 |
| 9 cm ca. | LWF253 / gold/white disc / white base | 240V | mains voltage LED | LED module | 1x25W | 2875 | 2700 | 90 | E | _ | YES* |
| | LWF254 / copper/white disc / white base | (110V) | (mains voltage LED) | (LED module) | (1x28W) | (2580) | (2700) | (80) | (A+) | | (YES*) |
| | LWF256 / white disc / white base | | | × , | | | | | | | |



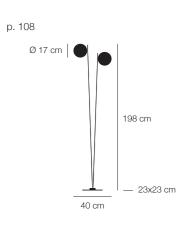


| | Lederam T1 / table lamp | voltage | source | type | watt | lumen | К | CRI | en. class | driver/transformer | dimmer |
|----|---|----------|---------------------|---------|-------|-------|------|-----|-----------|--------------------|--------------------------------|
| n | LT12LVO / black disc / satin rod / black base/cable/dimmer | | | | | | | | | | |
| | LT13LVO / gold disc / black rod / black base/cable/dimmer | | | | | | | | | | |
| | LT14LVO / copper disc / black rod / black base/cable/dimmer | 110-240V | costant current LED | COB LED | 1x10W | 1441 | 2700 | 80 | E | plug driver** | included (memory last step) |
| cm | LT15LVO / white disc / gold rod / white base / black dimmer / blue cable | | | | | | | | | | |
| | LT16LVO / white disc / satin rod / white base / black dimmer / blue cable | | | | | | | | | | |

| p. 104 | | Lederam F0 / standing lamp | voltage | source | type | watt | lumen | к | CRI | en. class | driver/transformer | dimmer |
|-----------|------------|---|----------|-------------------------------|---------|-------|-------|------|-----|-----------|--------------------|--------------------------------|
| Ø 25 cm | | LF012LVO / brass disc / black rod / black base/cable/dimmer LF02LVO / black disc / satin rod / black base/cable/dimmer | | | | | | | | | | |
| | | LF03LVO / gold disc / black rod / black base/cable/dimmer LF04LVO / copper disc / black rod / black base/cable/dimmer | 110-240V | costant current LED 500 mA | COB LED | 1x17W | 2500 | 2700 | 80 | E | plug driver** | included (memory last step) |
| | 190 cm | LF06LVO / white disc / satin rod / white base / black cable/dimmer | | | | | | | | | | |
| | | | | | | | | | | | | |
| 25 cm | — 25x25 cm | | | | | | | | | | | |

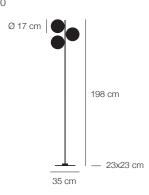


| | Lederam F1 / standing lamp | voltage | source | type | watt | lumen | К | CRI | en. class | driver/transformer dimmer | |
|----|--|---------|---------------------|--------------|---------|--------|--------|------|-----------|-----------------------------|-------|
| | LF12 / black disc / satin rod / black base/cable/dimmer | | | | | | | | | | |
| cm | LF13 / gold disc / black rod / black base/cable/dimmer | 240V | mains voltage LED | LED module | 1x17W | 1550 | 2700 | >80 | F | included (memory last s | |
| | LF14 / copper disc / black rod / black base/cable/dimmer | | | | | | | | | - | |
| | LF15 / white disc / gold rod / white base/cable/dimmer | (110V) | (mains voltage LED) | (LED module) | (1x14W) | (1540) | (2700) | (80) | (A+) | (included (memory last s | step) |
| | LF16 / white disc / satin rod / white base/cable/dimmer | | | | | | | | | | |



| Lederam F2 / standing lamp | voltage | source | type | watt | lumen | к | CRI | en. class | driver/transformer | dimmer |
|--|---------------------------------|---------------------|--------------|----------------|--------|--------|------|-----------|--------------------|---------------------------------|
| LF22 / black discs / satin rods / black base/cable/dimmer | | | | | | | | | | |
| LF23 / gold discs / black rods / black base/cable/dimmer | 240V | mains voltage LED | LED module | 2x17W 34W | 3100 | 2700 | >80 | F | | included (memory last step) |
| LF24 / copper discs / black rods / black base/cable/dimmer | | | | | | | | | - | |
| LF25 / white discs / gold rods / white base/cable/dimmer | (110V available with on/off) | (mains voltage LED) | (LED module) | (2x14W 28W) | (3080) | (2700) | (80) | (A+) | | (included (memory last step) |
| LF26 / white discs / satin rods / white base/cable/dimmer |] | | | | | | | | | |





| Lederam F3 / standing lamp | voltage | source | type | watt | lumen | К | CRI | en. class | driver/transformer | dimmer |
|---|---------------------------------|---------------------|--------------|----------------|--------|--------|------|-----------|--------------------|---------------------------------|
| LF32 / black discs / satin rod / black base/cable/dimmer | | | | | | | | | | |
| LF33 / gold discs / black rod / black base/cable/dimmer | 240V | mains voltage LED | LED module | 3x17W 51W | 4650 | 2700 | >80 | F | | included (memory last step) |
| LF34 / copper discs / black rod / black base/cable/dimmer | | | | | | | | | - | |
| LF35 / white discs / gold rod / white base/cable/dimmer | (110V available with on/off) | (mains voltage LED) | (LED module) | (3x14W 42W) | (4620) | (2700) | (80) | (A+) | | (included (memory last step) |
| LF36 / white discs / satin rod / white base/cable/dimmer | | | | | | | | | | |

Sorry Giotto

[*Finishes*] // Hand painting is chosen for its deliberate textured effect and uniqueness of result. Any irregularities or unevenness in the coating cannot be considered defect, but rather a hallmark of the artisanal crafting process. / Rough iron (untreated metal) is chosen by the designer specifically because of its uniqueness and its natural ageing property. The appearance of any uneven rust patches does not constitute a defect, since it is a typical sign of the ageing process, which might be considerably accelerated in conditions of high humidity or direct exposure to outdoor weathering.

[*Note*] // The **lumen** value refers to the rated lumen output of the light source; for the driver 110-240V is supplied with the electrical plug suitable for the market of reference differs from your standard.

p. 115

| . 115 | Sorry Giotto 9 / 12 / pendant lamp with floor connection | voltage | source | type | watt | |
|-----------------------------|---|-----------|------------------|--------------|--------------|--|
| adjustable | SG9 / ring Ø 90 cm blue / black anvil / blue wires / black dimmer | 110.040\/ | constant current | interch, LED | 12x1W 12W | |
| hanging wires max 300 cm | SG12 / ring Ø 120 cm blue / black anvil / blue wires / black dimmer | 110-240V | LED 350 mA | interch. LED | 15x1W 15W | |
| Ø 90 / 120 cm | | | | | | |

cable: from lamp to dimmer 250 cm / from dimmer to plug driver 180 cm

H distance from the wall 50 cm ca

— 35x20 cm

p. 117



| | Sorry Giotto 1 / table lamp | voltage | source | type | watt | lumen | к | CRI | en. class | driver/transformer | dimmer |
|----|--|-------------------------------|--------------------------------|--------------|------------|-------|------|-----|-----------|--|--------------------------------|
| | SG1 / blue ring / rough iron base / blue wire / black dimmer | 220-240V (EU plug only) | constant current LED 350 mA | interch. LED | 4x1W 4W | 560 | 2700 | 85 | D | constant current plug driver (EU plug only) | included (memory 100%) |
| cm | SG1PL / blue ring / rough iron base / blue wire / black dimmer | 110-240V (all other plugs) | constant current LED 350 mA | interch. LED | 4x1W 4W | 560 | 2700 | 85 | D | constant current plug driver (all other plugs)* | included (memory last step) |

| p. 118 Sorry Giotto 3 / standing lamp K CRI en. | . class driver/transformer dimmer |
|--|--|
| Ø 40 cm - () SG3 / blue rings / black base and stem / blue wires / black dimmer 110-240V constant current LED 350 mA interch. LED 16x1W 16W 2240 2700 85 | D constant current included plug driver* (memory last step) |
| Ø 50 cm — | |
| | |
| \emptyset 60 cm — () 220 cm | |
| | |

280 cm

| e lamp's output please refer to our bim files (see website). / (*) The plug |
|---|
| ce only. Please specify in stage of order if the destination of the product |

| lumen | К | CRI | en. class | driver/transformer | dimmer |
|-------|------|-----|-----------|--------------------|--------------------|
| 1680 | 2700 | 85 | D | constant current | included |
| 2100 | 2700 | 60 | D | plug driver* | (memory last step) |

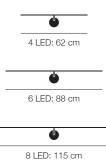
| _ | | ~ | |
|---|-----|-----|----|
| | r | - 1 | |
| | | - | ъ. |
| | 1.5 | ~ | - |
| | | | |

Light Stick

[*Finishes*] // **Nickel coating** (metal plating process) is chosen by the designer for its elegant and warm finish. To prevent any natural oxidation process, it requires regular cleaning. In alternative to nickel coating, customized finishes (i.e. chrome plating) can be provided upon request.

[*Note*] // The **lumen** value refers to the rated lumen output of the light source; for the lamp's output please refer to our bim files (see website). / (*) Our LEDs can be dimmed by using compatible dimmers tested specifically to dim very low loads. We suggest checking the minimum load of the dimmer before installation. / (**) The plug driver 110-240V is supplied with the electrical plug suitable for the market of reference only. Please specify in stage of order if the destination of the product differs from your standard.

p. 123

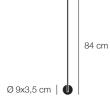


| Light Stick CW / wall or ceiling lamp | voltage | source | type | watt | lumen | K | CRI | en. class | driver/transformer | dimn |
|--|------------------------------|------------------|---------------|------|-------|--------|-----|-----------|--------------------|------------|
| LSP4 / nickel rod and base | | | | 4x1W | 500 | | | | | |
| LSP4G / satin gold rod and base | 240V (110V available | constant current | interch. LED | 4W | 560 | - 2700 | 85 | | constant current | Y |
| LSP6 / nickel rod and base | with not dimmable driver) | LED 350 mA | Interch. LED | 6x1W | 840 | 2700 | 00 | | driver | IGBT/Triac |
| P4 / nickel rod and base P4G / satin gold rod and base P6 / nickel rod and base P6G / satin gold rod and base P8 / nickel rod and base | | | | 6W | 840 | | | | | |
| LSP8 / nickel rod and base | 240V (110V available | constant current | interch. LED | 8x1W | 1120 | 2700 | 85 | | constant current | Y |
| SP4 / nickel rod and base SP4G / satin gold rod and base SP6 / nickel rod and base SP6G / satin gold rod and base | on request) | LED 350 mA | Interest. EED | 8W | 1120 | 2700 | 85 | | driver | IGBT/Triac |

base Ø 9x3,5 cm / H ledge 17 cm







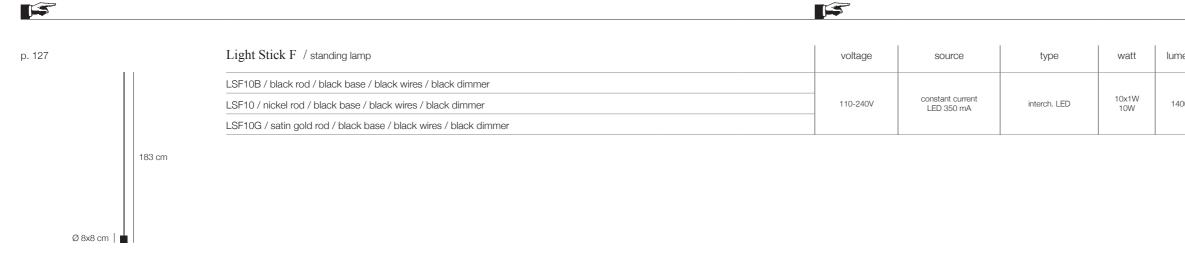
| Light Stick V / wall lamp | voltage | source | type | watt | lumen | к | CRI | en. class | driver/transformer | dimming |
|---|---------------------------|------------------|--------------|------|-------|------|-----|-----------|--------------------|-------------|
| LSPV6 / nickel vertical rod and base | 240V (110V available | constant current | intoroh LED | 6x1W | 840 | 2700 | 85 | D | constant current | YES |
| LSPV6G / satin gold vertical rod and base | with not dimmable driver) | LED 350 mA | interch. LED | 6W | 840 | 2700 | 60 | | driver | IGBT/Triac* |

H ledge 17 cm



Ø 7x7 cm |

| nen | К | CRI | en. class | driver/transformer | dimmer | |
|-----|------|-----|-----------|-----------------------------------|--------------------------------|--|
| 10 | 2700 | 85 | D | constant current plug driver** | included (memory last step) | |



Wa Wa

[*Finishes*] // Nickel coating (metal plating process) is chosen by the designer for its elegant and warm finish. To prevent any natural oxidation process, it requires regular cleaning. In alternative to nickel coating, customized finishes (i.e. chrome plating) can be provided upon request. / **Brass** (an alloy of copper and zinc) is a very elegant finish, yellow-gold in colour, with an excellent corrosion resistance. We use it untreated, therefore it may oxidise with time. Regular cleaning helps preserving its original appearance and slow down the ageing process, which might be anyway accelerated by the weather, frequent handling or conditions of high humidity. / **Copper** is a very malleable and ductile metal, chosen for its high thermal and electrical conductivity, as well as for its typical reddish-orange colour. We use it untreated, therefore it may oxidise with time, forming a green patina. Regular cleaning helps preserving its original appearance and slow down the ageing helps preserving its original or conditions of high humidity.

[*Note*] // The **lumen** value refers to the rated lumen output of the light source; for the lamp's output please refer to our bim files (see website). / (*) Our LEDs can be dimmed by using compatible dimmers tested specifically to dim very low loads. We suggest checking the minimum load of the dimmer before installation. / (**) The plug driver 110-240V is supplied with the electrical plug suitable for the market of reference only. Please specify in stage of order if the destination of the product differs from your standard.

| p. 130 | |
|--------|--|
| | |

15x15 cm —

| Wa Wa T / table lamp | voltage | source | type | watt | lumen | К | CRI | en. class | driver/transformer | dimmer |
|---|----------|--------------------------------|--------------|------------|-------|------|-----|-----------|-----------------------------------|--------------------------------|
| WW / nickel structure, base and sticks / glass lens / blue wires / black dimmer | 110-240V | constant current LED 350 mA | interch. LED | 3x1W 3W | 420 | 2700 | 85 | D | constant current plug driver** | included (memory last step) |

p. 133



70 cm

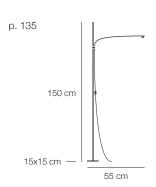
| Wa Wa F / standing lamp | voltage | source | type | watt | lumen | К | CRI | en. class | driver/transformer | dimmer |
|--|------------|------------------|--------------|------------|-------|------|-----|-----------|--------------------|--------------------|
| WWF / nickel structure, base and sticks / glass lens / black wires / black dimmer | - 110-240V | constant current | interch. LED | 5x1W | 700 | 2700 | 85 | D | constant current | included |
| WWFBR / brass base and structure / copper sticks / glass lens / black wires / black dimmer | | LED 350 mA | | 5x1W 5W | 700 | 2700 | 65 | D | plug driver** | (memory last step) |

base cod. WWF: 20x20 cm base cod. WWFBR: 16x16 cm

| nen | К | CRI | en. class | driver/transformer | dimmer | |
|-----|------|-----|-----------|-----------------------------------|--------------------------------|--|
| 100 | 2700 | 85 | D | constant current plug driver** | included (memory last step) | |

65 cm

p. 134 55 cm Uau T / table lamp voltage source type watt lume UAU / nickel structure and base / glass lens / blue wire / black dimmer 110-240V constant current LED 350 mA interch. LED 1x1W 140



— 10x10 cm

| Uau F / standing lamp | voltage | source | type | watt | lumen | К | CRI | en. class | driver/transformer | dimmer |
|--|----------|--------------------------------|--------------|------|-------|------|-----|-----------|-----------------------------------|--------------------------------|
| UAUF / nickel structure and base / glass lens / blue wire / black dimmer | 110-240V | constant current LED 350 mA | interch. LED | 1x1W | 140 | 2700 | 85 | D | constant current plug driver** | included (memory last step) |

Giulietta

[Note] // The lumen value refers to the rated lumen output of the light source; for the lamp's output please refer to our bim files (see website).

| | Giulietta BE T / battery table lamp | battery | source | type | watt | lumen | к | CRI | en. class | battery charger | dimmer |
|-----------|--|--------------------------|----------------------|-----------|---------|-------|------|-----|-----------|-----------------------------------|----------------|
| — Ø 13 cm | GBB / black hoop and base / brass rod | Li-iON 3,7V 4100 mA/h | constant voltage LED | LED board | 1x2,6W | 189 | 2700 | >90 | G | input 110/240V output 5V@1,2 A | included touch |
| 37 cm | GBBR / vintage brass hoop and base / brass rod | | constant voltage LED | LED board | 122,000 | 109 | 2700 | >90 | G | (EU plug only) | Included touch |
| or on | | | | | | | | | | | |

p. 139



| nen | К | CRI | en. class | driver/transformer | dimmer |
|-----|------|-----|-----------|-----------------------------------|--------------------------------|
| 40 | 2700 | 85 | D | constant current plug driver** | included (memory last step) |

p. 141

+

110 cm

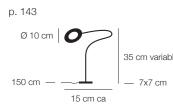
| | Giulietta BE F / battery standing lamp | | source | type | watt | lumen | К | CRI | en. class | battery charger | dimmer |
|-----------|---|--------------------------|----------------------|-----------|---------|-------|------|------|-----------|-----------------------------------|----------------|
| — Ø 13 cm | GBFB / black hoop and base / brass rod | Li-iON 3,7V 4100 mA/h | | LED board | 1x2.6W | 189 | 2700 | - 00 | | input 110/240V output 5V@1,2 A | included touch |
| | GBFBR / vintage brass hoop and base / brass rod | | constant voltage LED | LED DOard | 172,000 | 189 | 2100 | >90 | G | (EU plug only) | Included touch |

p. 142 Ø 10 cm

> _____ 7,5x7,5x3 cm

Ø 13 cm

| | Giulietta W / wall lamp | voltage | source | type | watt | lumen | K | CRI | en. class | driver/transformer | dimming |
|---------------|--------------------------------------|--------------|------------------|-----------|---------|-------|------|------|-----------|-------------------------|------------------------|
| | GPB / black structure / black hoop | 1101/0=0401/ | constant voltage | | 1x2,6W | 189 | 2700 | . 00 | 0 | constant valtage driver | included touch-less |
| 5 cm variable | GPNC / black structure / nickel hoop | 110V or 240V | LED 5V | LED board | 1x2,000 | 189 | 2700 | >90 | G | constant voltage driver | (memory last step) |



| | Giulietta T / USB table lamp | voltage | source | type | watt | lumen | К | CRI | en. class | driver/transformer | dimmer |
|--|--|----------|------------------|-----------|---------|-------|------|-----|-----------|--------------------|------------------------|
| | GB / black structure / black hoop / black wire | 110-240V | constant voltage | LED board | 1x2,6W | 189 | 2700 | >90 | C | USB plug driver | included touch-less |
| | GNC / black structure / nickel hoop / black wire | 110-2400 | LED 5V | LED board | 182,000 | 109 | 2700 | >90 | G | (EU plug only) | (memory last step) |

| p. 145 | | Giulietta F / USB standing lamp | voltage | source | type | watt | lumen | к | CRI | en. class | driver/transformer | dimmer |
|----------|-------------------------------|--|----------|------------------|-----------|---------|-------|------|-----|-----------|-----------------------------------|------------------------|
| ≤ 0 | Ø 10 cm | GFB / nickel base and rod / black flex / black hoop / black wire | 110-240V | constant voltage | LED board | 1x2,6W | 189 | 2700 | >90 | G | USB plug driver (EU plug only) | included touch-less |
| | | GFNC / nickel base and rod / black flex / nickel hoop / black wire | 110-2400 | LED 5V | ELD board | 172,000 | 109 | 2100 | 290 | G | (EU plug only) | (memory last step) |
| 105 cm | 130 cm variable — 15x15 cm | | | | | | | | | | | |

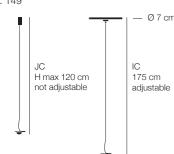
Jackie O

[*Finishes*] // **Nickel coating** (metal plating process) is chosen by the designer for its elegant and warm finish. To prevent any natural oxidation process, it requires regular cleaning. In alternative to nickel coating, customized finishes (i.e. chrome plating) can be provided upon request. / Satin steel - the standard modular metal bases are composed of a satin steel plate mounted on a white lacquered metal frame and fixed to it by nickel square-head screws. On request we can supply the plate white matt lacquered as the frame.

[*Note*] // The **lumen** value refers to the rated lumen output of the light source; for the lamp's output please refer to our bim files (see website). / (*) Our LEDs can be dimmed by using compatible dimmers tested specifically to dim very low loads. We suggest checking the minimum load of the dimmer before installation.

p. 149

p. 150



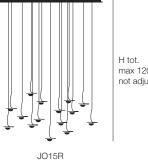
| 7 | idinoit | ĸ | CRI | en. class | driver/transformer | dimming |
|---|----------|------|-----|-----------|----------------------|---------|
| 7 cm JOJCLVO / mod. JC / nickel jack connection / blue wire / nickel curl LED Jack/interch. | | 0700 | | | not included | |
| JOICLVO / mod. IC / nickel plate with tensioner / blue wire / nickel curl interch. LED 1x1V | (10) 143 | 2700 | >80 | G | available on request | - |

installation hole Jackie O JC Ø 1,25 cm installation hole Jackie O IC Ø 5,5 cm

JO9Q

| | Jackie O Chandelier 6 / 9 / 12 / pendant lamp | voltage | source | type | watt | lumen | К | CRI | en. class | driver/transformer | dimming |
|------------------------------|--|--|-----------------------------|-------------------|--------------|-------|------|-----|-----------|----------------------------|--------------------|
| • | JO6QLVO / satin steel base 30x30 cm / blue wires / nickel curls | | | | 6x1W 6W | 858 | | | | | |
| | JO9QLVO / satin steel base 30x30 cm / blue wires / nickel curls | 240V (available 110V DALI dimmable) | constant voltage 24V LED | LED Jack/interch. | 9x1W 9W | 1287 | 2700 | >80 | G | constant voltage driver | YES IGBT/Triac* |
| H tot. | JO12QLVO / satin steel base 30x30 cm / blue wires / nickel curls | | | | 12x1W 12W | 1716 | | | | | |
| max 120 cm not adjustable | | | | | | | | | | | |

p. 150



| | Jackie O Chandelier 15 / 20 / 24 / pendant lamp | voltage | source | type | watt | lumen | К | CRI | en. class | driver/transformer | dimming |
|------------------------|---|--------------|------------------|-------------------|-------|-------|------|-----|-----------|--------------------|-------------|
| | JO15QLVO / satin steel base 60x60 cm / blue wires / nickel curls | | | | 15x1W | 2145 | | | | | |
| | JO15RLVO / satin steel base 150x30 cm / blue wires / nickel curls | | | | 15W | 2140 | | | | | |
| ot. | JO20QLVO / satin steel base 60x60 cm / blue wires / nickel curls | 110V or 240V | constant voltage | LED Jack/interch. | 20x1W | 2860 | 2700 | >80 | G | constant voltage | YES |
| k 120 cm adjustable | JO20RLVO / satin steel base 150x30 cm / blue wires / nickel curls | 1100 01 2400 | 24V LED | | 20W | 2000 | 2100 | 200 | G | driver | IGBT/Triac* |
| | JO24QLVO / satin steel base 60x60 cm / blue wires / nickel curls | | | | 24x1W | 3432 | | | | | |
| | JO24RLVO / satin steel base 150x30 cm / blue wires / nickel curls | | | | 24W | 0-102 | | | | | |

PostKrisi

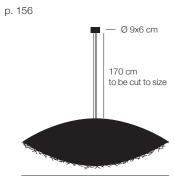
[*Finishes*] // Hand painting is chosen for its deliberate textured effect and uniqueness of result. Any irregularities or unevenness in the coating cannot be considered defect, but rather a hallmark of the artisanal crafting process. / Brass (an alloy of copper and zinc) is a very elegant finish, yellow-gold in colour, with an excellent corrosion resistance. We use it untreated, therefore it may oxidise with time. Regular cleaning helps preserving its original appearance and slow down the ageing process, which might be anyway accelerated by the weather, frequent handling or conditions of high humidity. / Copper is a very malleable and ductile metal, chosen for its high thermal and electrical conductivity, as well as for its typical reddish-orange colour. We use it untreated, therefore it may oxidise with time. Regular cleaning helps preserving its original appearance and slow down the ageing process, which might be on ductile metal, chosen for its high thermal and electrical conductivity, as well as for its typical reddish-orange colour. We use it untreated, therefore it may oxidise with time, forming a green patina. Regular cleaning helps preserving its original appearance and slow down the ageing process, which might be anyway accelerated by the weather, frequent handling or conditions of high humidity. / Nickel coating (metal plating process) is chosen by the designer for its elegant and warm finish. To prevent any natural oxidation process, it requires regular cleaning. In alternative to nickel coating, customized finishes (i.e. chrome plating) can be provided upon request. / Satin steel - the standard modular metal bases are composed of a satin steel plate mounted on a white lacquered metal frame and fixed to it by nickel square-head screws. On request we can supply the plate white matt lacquered as the frame.

[*Note*] // The **lumen** value refers to the rated lumen output of the light source; for the lamp's output please refer to our bim files (see website). / (*) LED bulbs can be dimmed using compatible dimmers, which have been tested specifically for dimming very low loads. The manufacturers of LED bulbs are required to draw up a list of suggested dimmers for the dimming of their products, with an indication of the maximum number of bulbs dimmable with the various types of dimmer. / (**) The plug driver 110-240V is supplied with the electrical plug suitable for the market of reference only. Please specify in stage of order if the destination of the product differs from your standard.



| PostKrisi 50 / 51 / pendant lamp | voltage | source | type | watt | lumen | К | CRI | en. class | driver/transformer | dimming |
|--|----------------|-------------------|----------------|--------|-------|------|-----|-----------|--------------------|-------------|
| PK50LN / PostKrisi 50 / shade 85x35 cm natural / grey braided cable / nickel base | 110V (bulb not | | 507 h. lh | 4.014/ | | 0700 | | | | YES |
| PK51LN / PostKrisi 51 / shade 115x40 cm natural / grey braided cable / nickel base | supplied)-240V | mains voltage LED | E27 bulb | 1x8W | 900 | 2700 | >80 | E | - | IGBT/Triac* |
| PK50LW / PostKrisi 50 / shade 85x35 cm white / grey braided cable / nickel base | | | | | | | | | | |
| PK51LW / PostKrisi 51 / shade 115x40 cm white / grey braided cable /nickel base | | | | | | | | | | |
| PK50LG / PostKrisi 50 / shade 85x35 cm gold / grey braided cable / nickel base | 110V (bulb not | mains voltage LED | E27 bulb | 1x7W | 600 | 2700 | 80 | | | YES |
| PK51LG / PostKrisi 51 / shade 115x40 cm gold / grey braided cable / nickel base | supplied)-240V | mains voltage LED | silver crowned | 12/10 | 000 | 2700 | 00 | F | - | IGBT/Triac* |
| PK50LS / PostKrisi 50 / shade 85x35 cm silver / grey braided cable / nickel base | | | | | | | | | | |
| PK51LS / PostKrisi 51 / shade 115x40 cm silver / grey braided cable / nickel base | | | | | | | | | | |

weight: PK50 1,5 kg / PK51 2,8 kg



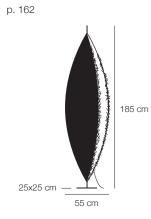
| | PostKrisi 52 / pendant lamp | voltage | source | type | watt | lumen | к | CRI | en. class | driver/transformer | dimming |
|---|--|-----------------------------------|-------------------|----------------------------|-------------|-------|------|-----|-----------|--------------------|--------------------|
| | PK52LN / natural shade / grey braided cables / nickel base | 110V (bulbs not supplied)-240V | mains voltage LED | E27 bulb | 3x8W 24W | 2700 | 2700 | >80 | E | - | YES IGBT/Triac* |
| | PK52LW / white shade / grey braided cables / nickel base | Supplied-240V | | | | | | | | | |
| Э | PK52LG / gold shade / grey braided cables / nickel base | 110V (bulbs not supplied)-240V | mains voltage LED | E27 bulb silver crowned | 3x7W 21W | 1800 | 2700 | 80 | F | - | YES IGBT/Triac* |
| | PK52LS / silver shade / grey braided cables / nickel base | | | | | | | | | | |

170xH50 cm

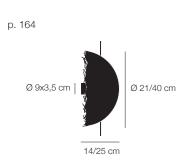
weight 3 kg

p. 161

| | PostKrisi 10 Malagolina / table lamp | voltage | source | type | watt | lumen | К | CRI | en. class | driver/transformer | dimmer |
|-------|--|----------|------------------|---------------|------|-------|------|-----|-----------|--------------------|------------------|
| | PKM10LN / natural shade / nickel base and structure / blue wire / black dimmer | | | | | | | | | | |
| | PKM10LW / white shade / nickel base and structure / blue wire / black dimmer | 110-240V | constant current | interch. LED | 2x1W | 280 | 2700 | 85 | | constant current | included |
| 42 cm | PKM10LG / gold shade / nickel base and structure / blue wire / black dimmer | 110-2407 | LED 350 mA | Interent. LLD | 2W | 200 | 2700 | 00 | | plug driver** | (memory last ste |
| | PKM10LS / silver shade / nickel base and structure / blue wire / black dimmer | | | | | | | | | | |




| PostKrisi F 100 / standing lamp | voltage | source | type | watt | lumen | К | CRI | en. class | driver/transformer | dimmer |
|---|----------|--------------------------------|--------------|------------|-------|------|-----|-----------|-----------------------------------|--------------------------------|
| PKF100W / white shade / nickel base and structure / black wires / black dimmer | | | | | | | | | | |
| PKF100G / gold shade / nickel base and structure / black wires / black dimmer | 110-240V | constant current LED 350 mA | interch. LED | 8x1W 8W | 1120 | 2700 | 85 | D | constant current plug driver** | included (memory last step) |
| PKF100S / silver shade / nickel base and structure / black wires / black dimmer | | | | | | | | | | |



| | PostKrisi W 21 / 40 / wall lamp | voltage | source | type | watt | lumen | к | CRI | en. class | driver/transformer | dimming |
|----|--|----------|--------------------------------|--------------|------------|-------|------|-----|-----------|-------------------------|----------------------|
| | PKP21LN / PostKrisi W 21 / shade Ø 21 cm natural / nickel base | | | | | | | | | | |
| | PKP21LW / PostKrisi W 21 / shade Ø 21 cm white / nickel base | | | | | | | | | | |
| cm | PKP21LG / PostKrisi W 21 / shade Ø 21 cm gold / nickel base | | | | | | | | | | |
| | PKP21LS / PostKrisi W 21 / shade Ø 21 cm silver / nickel base | 110-240V | constant current LED 350 mA | interch. LED | 2x1W 2W | 280 | 2700 | 85 | D | constant current driver | NO av. on request |
| | PKP40LW / PostKrisi W 40 / shade Ø 40 cm white / nickel base | | | | | | | | | | |
| | PKP40LG / PostKrisi W 40/ shade Ø 40 cm gold / nickel base | | | | | | | | | | |
| | PKP40LS / PostKrisi W 40 / shade Ø 40 cm silver / nickel base | | | | | | | | | | |

Ø 21 cm: rod H 22 cm Ø 40 cm: rod H 60 cm



| PostKrisi CW 70 / ceiling or wall lamp | voltage | source | type | watt | lumen | к | CRI | en. class | driver/transformer | dimming |
|--|----------------------|------------------|---------|--------|-------|------|-----|-----------|--------------------|---------|
| PKCW7LVOG / gold shade | 240V (available 110V | constant current | COB LED | 1x15W | 2187 | 2700 | 80 | D | constant current | YES |
| PKCW7LVOS / silver shade | DALI dimmable) | LED 450 mA | COB LED | 121300 | 2107 | 2700 | 80 | | LED driver | Triac |

voltage

110V (bulb not supplied)-240V source

mains voltage LED

type

E27 bulb silver crowned watt

1x7W

p. 168



PostKrisi 49 / pendant lamp

PK494LWG / shade Ø 40 cm white/gold / white braided cable / white base

PK494LWS / shade Ø 40 cm white/silver / white braided cable / white base

 $\frac{\mathsf{PK496LWG}\,/\,\mathsf{shade}\,\varnothing\,60\,\,\mathsf{cm}\,\,\mathsf{white}\,\mathsf{braided}\,\,\mathsf{cable}\,/\,\,\mathsf{white}\,\,\mathsf{base}}{\mathsf{PK496LWS}\,/\,\,\mathsf{shade}\,\varnothing\,60\,\,\mathsf{cm}\,\,\mathsf{white}\,\mathsf{silver}\,/\,\,\mathsf{white}\,\,\mathsf{braided}\,\,\mathsf{cable}\,/\,\,\mathsf{white}\,\,\mathsf{base}}$

| weight: Ø 40 cm 1 k | g / Ø 60 cm 1,5 kg | |
|---------------------|--------------------|--|

| lumen | K | CRI | en. class | driver/transformer | dimming |
|-------|------|-----|-----------|--------------------|--------------------|
| 600 | 2700 | 80 | F | - | YES IGBT/Triac* |


p. 168

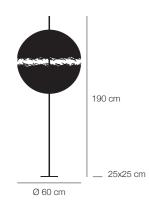
/ pendant lamp voltage source



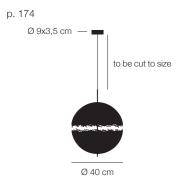
| PostKrisi 49 / pendant lamp | voltage | source | type | watt | lumen | К | CRI | en. class | driver/transformer | dimming |
|--|-----------------|-------------------|----------------|------|-------|------|-----|-----------|--------------------|-------------|
| PK498LWG / shade Ø 80 cm white/gold / white braided cable / white base | | | | | | | | | | |
| PK498LWS / shade Ø 80 cm white/silver / white braided cable / white base | 110V (bulbs not | mains voltage LED | E27 bulb | 3x7W | 1800 | 2700 | 80 | E | | YES |
| PK4910LWG / shade Ø 100 cm white/gold / white braided cable / white base | supplied)-240V | mains voltage LED | silver crowned | 21W | 1800 | 2700 | 80 | Г | - | IGBT/Triac* |
| PK4910LWS / shade Ø 100 cm white/silver / white braided cable / white base | | | | | | | | | | |

weight: Ø 80 cm 2,8 kg / Ø 100 cm 3 kg





| PostKrisi F 64 / standing lamp | voltage | source | type | watt | lumen | к | CRI | en. class | driver/transformer | dimmer |
|---|-----------------------------------|-------------------|----------|------|-------|------|-----|-----------|--------------------|--------------------|
| PK64LN / natural shades / black base / brass rod / black cable and dimmer | | | | | | | | | | |
| PK64LNNC / natural shades / nickel rod and base / black cable and dimmer | 110V (bulbs not supplied)-240V | mains voltage LED | E27 bulb | 3x8W | 2700 | 2700 | >80 | E | | included |
| PK64LW / white shades / black base / brass rod / black cable and dimmer | | | E27 DUID | 24W | 2700 | 2700 | | | - | (memory last step) |
| PK64LWNC / white shades / nickel rod and base / black cable and dimmer | | | | | | | | | | |



| | PostKrisi 65 / pendant lamp | voltage | source | type | watt | lumen | К | CRI | en. class | driver/transformer | dimming |
|----|---|-----------------------------------|-------------------|----------|------|-------|------|-----|-----------|--------------------|-------------|
| | PK65LN / shades Ø 40 cm natural / brass structure / black cable and base | 110V (bulbs not supplied)-240V | mains voltage LED | | 3x8W | 2700 | | >80 | E | | |
| ze | PK65LNNC / shades Ø 40 cm natural / nickel structure and base / black cable | | | E27 bulb | | | 2700 | | | | YES |
| | PK65LW / shades Ø 40 cm white / brass structure / black cable and base | | | E27 DUID | 24W | | | | E | - | IGBT/Triac* |
| | PK65LWNC / shades Ø 40 cm white / nickel structure and base / black cable |] | | | | | | | | | |

| nen | К | CRI | en. class | driver/transformer | dimmer | |
|-----|------|-----|-----------|--------------------|--------------------------------|--|
| 00 | 2700 | >80 | E | - | included (memory last step) | |

F


p. 174

Ø 9x3,5 cm —

PostKrisi 66 / pendant lamp voltage source type watt lume PK66LN / shades Ø 60 cm natural / brass structure / black cable and base to be cut to size PK66LNNC / shades Ø 60 cm natural / nickel structure and base / black cable 110V (bulbs not supplied)-240V 3x8W 24W mains voltage LED E27 bulb 2700 $\mbox{PK66LW}$ / shades Ø 60 cm white / brass structure / black cable and base PK66LWNC / shades Ø 60 cm white / nickel structure and base / black cable

H 210 cm / H rod 83 cm / weight 3,5 kg

Ø 60 cm



H 220 cm / H rod 100 cm / weight 5 kg

p. 176

Ø 80 cm

H tota not ad CPK10CL

| PostKrisi Chandelier / pendant lamp | voltage | source | type | watt | lumen | К | CRI | en. class | driver/transformer | dimming |
|---|--------------------------------------|----------------------|---------|-------------------|-------|------|-----|-----------|--------------------|-----------|
| CPK3QL / satin base 30x30 cm / 3x PK14 / H 180 cm | 110V or 240V | 12V DC LED bulb | G4 bulb | 3x max 1W 3W | 207 | 2700 | 80 | G | low voltage driver | NO |
| CPK5QL / satin base 30x30 cm / 5x PK14 / H 180 cm | | | | 5x max 1W 5W | 345 | | | | low voltage driver | YES Triac |
| CPK7CL / satin base Ø 40 cm / 7x PK14 / H 180 cm | 240V | IOV available 12V DC | | | | | | | | |
| CPK7QL / satin base 60x60 cm / 7x PK14 / H 180 cm | (110V available with not dimmable | | G4 bulb | 7x max 1W 7W | 483 | 2700 | 80 | G | | |
| CPK7RL / satin base 90x30 cm / 3x PK20 and 4x PK14 / H 180 cm | driver) | | | | | | | | | |
| CPK10CL / satin base Ø 78 cm / 4x PK20 and 6x PK14 / H 300 cm | | | | 10x max 1W 10W | 690 | | | | | |

PK14 = PostKrisi sphere Ø 14 cm natural with jack

PK20 = PostKrisi sphere Ø 20 cm natural with jack

| nen | К | CRI | en. class | driver/transformer | dimming |
|-----|------|-----|-----------|--------------------|--------------------|
| 00 | 2700 | >80 | E | - | YES IGBT/Triac* |

| nen | К | CRI | en. class | driver/transformer | dimming | |
|-----|------|-----|-----------|--------------------|--------------------|--|
| 00 | 2700 | >80 | E | - | YES IGBT/Triac* | |

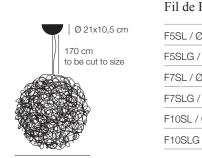
p. 180

Fil de Fer

[*Finishes*] // **Nickel coating** (metal plating process) is chosen by the designer for its elegant and warm finish. To prevent any natural oxidation process, it requires regular cleaning. In alternative to nickel coating, customized finishes (i.e. chrome plating) can be provided upon request. / **Rough iron** (untreated metal) is chosen by the designer specifically because of its uniqueness and its natural ageing property. The appearance of any uneven rust patches does not constitute a defect, since it is a typical sign of the ageing process, which might be considerably accelerated in conditions of high humidity or direct exposure to outdoor weathering.

[Cables] // (s) suspension cable. / (el) electrical cable.

[Note] // The lumen value refers to the rated lumen output of the light source; for the lamp's output please refer to our bim files (see website).



| Fil de Fer / pendant lamp | voltage | source | type | watt | lumen | К | CRI | en. class | driver/transformer | dimmin |
|--|---------|---|---------|------------|-------|------|-----|-----------|----------------------------------|-----------|
| FSSL / Ø 50 cm aluminium / steel cable ^(s) / grey braided cable ^(e) / nickel base | | 240V (110V available 12V DC with not dimmable LED bulb driver) | | 12x max 1W | 828 | | | | | |
| 5SLG / Ø 50 cm matt gold anodized / steel cable ^(s) / gold braided cable ^(e) / gold-plated base | | | G4 bulb | 12W | 020 | 2700 | 80 | | | YES Triac |
| 7SL / Ø 70 cm aluminium / steel cable ^(s) / grey braided cable ^(e) / nickel base | | | | 18x max 1W | 1242 | | | <u> </u> | electronic 12V DC low voltage | |
| 7SLG / Ø 70 cm matt gold anodized / steel cable ^(s) / gold braided cable ^(e) / gold-plated base | | | | 18W | | | 80 | G | | |
| $10 \mathrm{SL}$ / Ø 100 cm aluminium / steel cable ^(s) / grey braided cable ^(a) / nickel base | | | | 24x max 1W | 1656 | | | | | |
| F10SLG / Ø 100 cm matt gold anodized / steel cable ^(s) / gold braided cable ^(e) / gold-plated base | | | | 24W | 0001 | | | | | |

Ø 50/70/100 cm

weight: Ø 50 8 kg / Ø 70 10 kg / Ø 100 16 kg



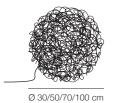
| | Fil de Fer Nuvola / pendant lamp | voltage | source | type | watt | lumen | к | CRI | en. class | driver/transformer | dimming | |
|----|--|---------------|--------------------|---------|-------------------|-------|------|-----|-----------|----------------------------------|-----------|--|
| cm | FNVAL / mod. A / aluminium / steel cables ^(s) / grey braided cable ^(e) / nickel base | | | | 24x max 1W 24W | 1656 | | | | | | |
| | FNVEL / mod. E / aluminium / steel cables ^(s) / grey braided cable ^(e) / nickel base | 110V* or 240V | 12V DC LED bulb | G4 bulb | 36x max 1W 36W | 2484 | 2700 | 80 | G | electronic 12V DC low voltage | YES Triac | |
| | FNVFL / mod. F / aluminium / steel cables ^(s) / grey braided cable ^(e) / nickel base | | | | 44x max 1W 44W | 3036 | | | | | | |

* mod. A 110V available with not dimmable driver

Further dimensions and gold finish available on request.

mod. A / 120x50x H 35 cm / weight 10 kg mod. E / 200x80x H 50 cm / weight 14 kg mod. F / 240x140x H 50 cm / weight 21 kg cables 170 cm to be cut to size

| -1 | 00 | |
|--------|----|--|
| | | |
| | | |



Fil de Fer F / floor lamp voltage source type watt lume F3L / Ø 30 cm aluminium / grey braided cable / black dimmer 8x max 1W 552 8W F3LG / Ø 30 cm gold / gold braided cable / black dimmer F5L / Ø 50 cm aluminium / grey braided cable / black dimmer 10x1W 690 10 max W F5LG / Ø 50 cm gold / gold braided cable / black dimmer 12V DC LED bulb 110-240V G4 bulb F7L / Ø 70 cm aluminium / grey braided cable / black dimmer 15x1W 103 15 max W F7LG / Ø 70 cm gold / gold braided cable / black dimmer F10L / Ø 100 cm aluminium / grey braided cable / black dimmer 20x max 1W 138 20W F10LG / Ø 100 cm gold / gold braided cable / black dimmer

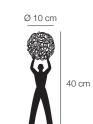
12V cable: 170 cm / plug cable: 180 cm

| К | CRI | en. class | driver/transformer | dimmer |
|------|-----------|-----------|--------------------|-----------------------|
| | | | | |
| 0700 | 00 | 0 | low voltage | included |
| 2700 | 80 | G | plug driver | (memory last step) |
| | | | | |
| | K 2700 | | | 2700 80 C low voltage |

| | | Sweet Light Chandelier / pendant lamp | voltage | source | type | watt | lumen | K | CRI | en. class | driver/transformer | dimmir |
|----------|--|---|--------------------------------------|--------------------|-------------------|-------------------|-------|------|-----|-----------|--------------------|-----------|
| | L | CSL3QL / 3x Sweet Light Ø 10 cm / satin base 30x30 cm / H 180 cm | 110V or 240V | 12V DC LED bulb | G4 bulb | 3x max 1W 3W | 207 | 2700 | 80 | G | low voltage driver | YES Tr |
| | | CSL5QL / 5x Sweet Light Ø 10 cm / satin base 30x30 cm / H 180 cm | | | | 5x max 1W 5W | 345 | | | | | YES Triac |
| | | CSL7CL / 7x Sweet Light Ø 10 cm / satin base Ø 40 cm / H 180 cm | | | | 7x max 1W | 483 | | | | | |
| | max H not adjustable | CSL7QL / 7x Sweet Light Ø 10 cm / satin base 60x60 cm / H 180 cm | 240V | | | 7W | 400 | | | | low voltage driver | |
| | | CSL10CL / 10x Sweet Light Ø 10 cm / satin base Ø 78 cm / H 180 cm | (110V available with not dimmable | 12V DC LED bulb | G4 bulb | 10x max 1W 10W | 690 | 2700 | 80 | G | | |
| | CSL15QL / 15x Sweet Light Ø 10 cm / satin base 60x60 cm / H 300 cm | driver) | | | 15x max 1W 15W | 1035 | | | | | | |
| | | CSL20CL / 20x Sweet Light Ø 10 cm / satin base Ø 78 cm / H 300 cm | | | | 20x max 1W 20W | 1380 | | | | | |
| CSL10CL | | CSL35CL / 35x Sweet Light Ø 10 cm / satin base Ø 78 cm / H 400 cm | | | | 35x max 1W 35W | 2415 | | | | | |
| 0021002 | | Standard version with aluminium Sweet Light spheres. | | | | · | | | | | | |
| | | For further models see also PostKrisi Chandelier page 48. | | | | | | | | | | |
| | | | | | | | | | | | | |
| 2 | | Sweet Light T / table lamp | voltage | source | type | watt | lumen | к | CRI | en. class | driver/transformer | dimm |
| <i>i</i> | | SI I / Ø 10 cm aluminium / blue wire | | | | | | | | | | |
| <u>A</u> | | SLL / Ø 10 cm aluminium / blue wire | | | | | | | | | | |

cable: 250 cm

p. 195



12x12 cm

\$26

Ø 10 cm

SLLBR / Ø 10 cm brass / blue wire

SLLS / Ø 10 cm silver / blue wire

| Uomo della Luce S / table lamp | voltage | source | type | watt | lumen | к | CRI | en. class | driver/transformer | dimmer |
|--|----------|--------------------|---------|-----------|-------|------|-----|-----------|----------------------------|--------------------------------|
| USL / rough iron structure / sphere Ø 10 cm aluminium / black dimmer / black wires | 110-240V | 12V DC LED bulb | G4 bulb | 1x max 1W | 69 | 2700 | 80 | G | low voltage plug driver | included (memory last step) |

110-240V

12V DC LED bulb

G4 bulb

1x max 1W

| lumen | К | CRI | en. class | driver/transformer | dimmer |
|-------|------|-----|-----------|----------------------------|--------------------------------------|
| 69 | 2700 | 80 | G | low voltage plug driver | included touch (on the sphere) |

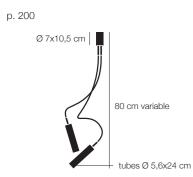
Lucenera

[*Finishes*] // **Nickel coating** (metal plating process) is chosen by the designer for its elegant and warm finish. To prevent any natural oxidation process, it requires regular cleaning. In alternative to nickel coating, customized finishes (i.e. chrome plating) can be provided upon request. / **Carbon tubes**. The production of the tubes is partially craftmade. Any imperfection in the texture is a peculiarity of the product and sign of craftsmanship. The quality of the tubes is guaranteed by using LED bulbs only, preferably with the max wattage included in our standard products.

[*Note*] // The **lumen** value refers to the rated lumen output of the light source; for the lamp's output please refer to our bim files (see website). / (*) LED bulbs can be dimmed using compatible dimmers, which have been tested specifically for dimming very low loads. The manufacturers of LED bulbs are required to draw up a list of suggested dimmers for the dimming of their products, with an indication of the maximum number of bulbs dimmable with the various types of dimmer.

p. 199 Ø 9x3,5 cm I 170 cm to be cut to size tube Ø 5,6x24 cm

| Lucenera 504 / pendant lamp | voltage | source | type | watt | lumen | К | CRI | en. class | driver/transformer | din |
|---|----------------|-------------------|-----------|--------|-------|------|-----|-----------|--------------------|-----|
| L504L / black tube and base / metal braided cable / nickel details | 110V (bulb not | | | 4 | 375 | | | | | |
| L504LW / white tube and base / metal braided cable / nickel details | supplied)-240V | mains voltage LED | GU10 bulb | 1x5,5W | 375 | 3000 | >90 | G | - | IGB |



| Lucenera 206 / ceiling lamp | voltage | source | type | watt | lumen | к | CRI | en. class | driver/transformer | dimming |
|---|-----------------|-------------------|-----------|--------|-------|------|-----|-----------|--------------------|-------------|
| L20680L / black tubes/base/flexible pipes / nickel details | 110V (bulbs not | mains voltage LED | GU10 bulb | 2x5,5W | 750 | 3000 | >90 | G | | YES |
| L20680LW / white tubes/base/flexible pipes / nickel details | supplied)-240V | mains voltage LED | | 11W | 750 | 3000 | 290 | G | - | IGBT/Triac* |

p. 202-203

| /·=`\ | |
|-------------------|--|
| tubes Ø 5,6x24 cm | |

| Lucenera 502 / 503 / wall lamp | voltage | source | type | watt | lumen | К | CRI | en. class | driver/transformer | dimming |
|--|-----------------|-------------------|------------|---------|-------|------|-----|-----------|--------------------|---------------------|
| L502L / Lucenera 502 / black tube/base/rod / nickel details | 110V (bulb not | mains voltage LED | GU10 bulb | 1x5,5W | 375 | 3000 | >90 | G | | NO on/off switch |
| L502LW / Lucenera 502 / white tube/base/rod / nickel details | supplied)-240V | mains voltage LLD | GO TO BUID | 120,577 | 515 | 3000 | 250 | G | _ | included |
| | | | | | | | | | | |
| L503L / Lucenera 503 / black tubes/base/rods / nickel details | 110V (bulbs not | mains voltage LED | GU10 bulb | 2x5,5W | 750 | 3000 | >90 | G | _ | NO on/off switch |
| L503LW / Lucenera 503 / white tubes/base/rods / nickel details | supplied)-240V | mano voltago LED | | 11W | 100 | 0000 | 200 | G | | included |

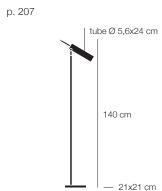
F

....

p. 205 80 cm

16x16 cm

| | Lucenera 500 / table lamp | voltage | source | type | watt | lumen | K | CRI | en. class | driver/transformer | dimmer |
|---|---|---|-------------------|-----------|---------|-------|------|-----|-----------|--------------------|-------------|
| n | L500L / black tube/base/stand / nickel details | 240V (110V available with on/off - bulb not | | GU10 bulb | 1x5,5W | 075 | 3000 | >90 | 0 | | included |
| | L500LW / white tube/base/stand / nickel details | supplied) | mains voltage LED | GOTO BUID | 1x3,3vv | 3/5 | 3000 | >90 | G | - | (memory 0%) |
| | | | | | | | | | | | |



| | Lucenera 506 / standing lamp | voltage | source | type | watt | lumen | К | CRI | en. class | driver/transformer | dimmer |
|---------------|---|----------------------------------|-------------------|-----------|---------|-------|------|------|-----------|--------------------|--------------------|
| e Ø 5,6x24 cm | L506L / black tube/base/stand / nickel details | 110V (bulb not supplied)-240V | mains voltage LED | | 1x5.5W | 075 | 3000 | . 00 | <u>_</u> | | included |
| | L506LW / white tube/base/stand / nickel details | supplied)-240V | mains voltage LED | GU10 bulb | 1x5,5vv | 375 | 3000 | >90 | G | - | (memory last step) |

Stchu-Moon

[*Finishes*] // **Rough iron** (untreated metal) is chosen by the designer specifically because of its uniqueness and its natural ageing property. The appearance of any uneven rust patches does not constitute a defect, since it is a typical sign of the ageing process, which might be considerably accelerated in conditions of high humidity or direct exposure to outdoor weathering. / **Nickel coating** (metal plating process) is chosen by the designer for its elegant and warm finish. To prevent any natural oxidation process, it requires regular cleaning. In alternative to nickel coating, customized finishes (i.e. chrome plating) can be provided upon request.

[Cables] // (s) suspension cable. / (el) electrical cable.

[*Note*] // The **lumen** value refers to the rated lumen output of the light source; for the lamp's output please refer to our bim files (see website). / (*) LED bulbs can be dimmed using compatible dimmers, which have been tested specifically for dimming very low loads. The manufacturers of LED bulbs are required to draw up a list of suggested dimmers for the dimming of their products, with an indication of the maximum number of bulbs dimmable with the various types of dimmer. / (**) The plug driver 110-240V is supplied with the electrical plug suitable for the market of reference only. Please specify in stage of order if the destination of the product differs from your standard.

| . 211 | Stchu-Moon 02 / pendant lamp | voltage | source | type | watt | lumen | К | CRI | en. class | driver/transformer | dimming |
|-------------------|--|-------------------------|-----------|-----------|------|-------|------|-----|-----------|--------------------|-----------|
| ♥ — Ø 15x7,5 cm | SM24LS / Ø 40 cm silver (exterior black) / steel spoons / black cable and base | | | | | | | | | | |
| 170 cm | SM24LG / Ø 40 cm gold (exterior black) / steel spoons / black cable and base | | | | | | | | | | |
| to be cut to size | SM24LC / Ø 40 cm copper (exterior black) / steel spoons / black cable and base | 240V (110V available | 24V DC | LED board | 2x4W | 840 | 2700 | >80 | F | electronic 24V DC | YES Triac |
| | SM26LS / Ø 60 cm silver (exterior black) / steel spoons / black cable and base | on request) | LED board | LLD board | 8W | 040 | 2700 | 200 | | low voltage | TEO Inac |
| | SM26LG / Ø 60 cm gold (exterior black) / steel spoons / black cable and base | | | | | | | | | | |
| Ø 40/60 cm | SM26LC / Ø 60 cm copper (exterior black) / steel spoons / black cable and base | | | | | | | | | | |

| | Stchu-Moon 02 / pendant lamp | voltage | source | type | watt | lumen | К | CRI | en. class | driver/transformer | dimming |
|-------------------|--|-------------------------|-----------|-----------|------|-------|------|-----|-----------|--------------------|-----------|
| — Ø 15x7,5 cm | SM28LS / Ø 80 cm silver (exterior black) / steel spoons / steel cable ^(s) / black cable ^(e) and base | | | | | | | | | | |
| 170 cm | SM28LG / Ø 80 cm gold (exterior black) / steel spoons / steel cable ^(s) / black cable ^(e) and base | | | | | | | | | | |
| to be cut to size | SM28LC / Ø 80 cm copper (exterior black) / steel spoons / steel cable ^(s) / black cable ^(e) and base | 240V (110V available | 24V DC | LED board | 4x4W | 1680 | 2700 | >80 | _ | electronic 24V DC | YES Triac |
| | SM210LS / Ø 100 cm silver (exterior black) / steel spoons / steel cable ^(s) / black cable ^(e) and base | on request) | LED board | LED board | 16W | 1080 | 2700 | >00 | F | low voltage | TEO INAC |
| | SM210LG / Ø 100 cm gold (exterior black) / steel spoons / steel cable $^{\rm (s)}$ / black cable $^{\rm (s)}$ and base | | | | | | | | | | |
| | SM210LC / Ø 100 cm copper (exterior black) / steel spoons / steel cable ^(s) / black cable ^(e) and base | | | | | | | | | | |

weight: Ø 80 cm 6,5 kg / Ø 100 cm 7,5 kg

| | Stchu-Moon 02 230V / pendant lamp | voltage | source | type | watt | lumen | К | CRI | en. class | driver/transformer | dimming |
|-----------------------------|---|----------------|-------------------|----------------|-------|-------|------|-----|-----------|--------------------|------------|
| ━ ─ Ø 9x3,5 cm | SM24230LS / Ø 40 cm silver (exterior black) / black cable / nickel base | | | | | | | | | | |
| 170 cm to be cut to size | SM24230LG / Ø 40 cm gold (exterior black) / black cable / nickel base | | | | | | | | | | |
| | SM24230LC / Ø 40 cm copper (exterior black) / black cable / nickel base | 110V (bulb not | mains voltage LED | E27 bulb | 1x7W | 600 | 2700 | 80 | F | - | YES |
| | SM26230LS / Ø 60 cm silver (exterior black) / black cable / nickel base | supplied)-240V | mains voltage LLD | silver crowned | 12/10 | 000 | 2700 | 00 | | - | IGBT/Triac |
| | SM26230LG / Ø 60 cm gold (exterior black) / black cable / nickel base | | | | | | | | | | |
| Ø 40/60 cm | SM26230LC / Ø 60 cm copper (exterior black) / black cable / nickel base | | | | | | | | | | |

weight: Ø 40 cm 1,8 kg / Ø 60 cm 2,8 kg



weight: Ø 80 cm 6,5 kg / Ø 100 cm 7,5 kg

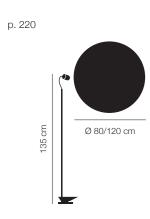
| 6,5 cm | Stchu-Moon 02 Chandelier / pendant lamp | voltage | source | type | watt | lumen | К | CRI | en. class | driver/transformer | dimming |
|----------------|---|-----------------------------------|-----------|-----------|------|-------|------|-----|-----------|--------------------|----------|
| | SM234LS / Ø 40 cm silver (exterior black) / steel spoons / black cables and structure | | | | | | | | | | |
| 9,5 cm | SM234LG / Ø 40 cm gold (exterior black) / steel spoons / black cables and structure | | | | | | | | | | |
| 5 cm | SM234LC / Ø 40 cm copper (exterior black) / steel spoons / black cables and structure | 240V (110V available | 24V DC | LED board | 6x4W | 2520 | 2700 | >80 | | electronic 24V DC | YES Tria |
| | SM236LS / Ø 60 cm silver (exterior black) / steel spoons / black cables and structure | on request 110V or push dimm.) | LED board | LED board | 24W | 2520 | 2700 | >80 | F | low voltage | TES IN |
| | SM236LG / Ø 60 cm gold (exterior black) / steel spoons / black cables and structure | | | | | | | | | | |
| | SM236LC / Ø 60 cm copper (exterior black) / steel spoons / black cables and structure | | | | | | | | | | |

3x Ø 40 cm H max 190 cm / tot. Ø 105 cm / weight 13,5 cm 3x Ø 60 cm H max 200 cm / tot. Ø 145 cm / weight 18,5 cm

| nen | К | CRI | en. class | driver/transformer | dimming |
|-----|------|-----|-----------|--------------------|--------------------|
| 00 | 2700 | 80 | F | - | YES IGBT/Triac* |

6 cn 30 cm 20 cm

| Stchu-Moon 05 / wall lamp | voltage | source | type | watt | lumen | к | CRI | en. class | driver/transformer | dimming |
|--|---------------------------------------|---------------------|-----------|------|-------|------|-----|-----------|----------------------------------|-----------|
| SM5LS / silver (exterior white) / steel spoon / white base | 240V | | | | | | | | | |
| SM5LG / gold (exterior white) / steel spoon / white base | (110V available on request 110V or | 24V DC LED board | LED board | 1x4W | 420 | 2700 | >80 | F | electronic 24V DC low voltage | YES Triac |
| SM5LC / copper (exterior white) / steel spoon / white base | push dimm.) | | | | | | | | | |



| Stchu-Moon 08 / wall/standing lamp | voltage | source | type | watt | lumen | К | CRI | en. class | driver/transformer | dimmer |
|---|----------|---------------------|------------|----------|-------|------|-----|-----------|--------------------|--------------------|
| SM88LS / Ø 80 cm silver (exterior grey matt) / nickel light structure / black anvil | | | | | | | | | | |
| SM88LG / Ø 80 cm gold (exterior grey matt) / nickel light structure / black anvil | | | | | | | | | | |
| SM88LC / Ø 80 cm copper (exterior grey matt) / nickel light structure / black anvil | | low voltage LED 12V | GU5.3 bulb | 1.7 5\1/ | 630 | 2000 | 90 | F | _ | included |
| SM812LS / Ø 120 cm silver (exterior grey matt) / nickel light structure / black anvil | 110-240V | low voltage LED 12v | | 1x7,5W | | 3000 | 90 | F | - | (memory last step) |
| SM812LG / Ø 120 cm gold (exterior grey matt) / nickel light structure / black anvil | - | | | | | | | | | |
| SM812LC / Ø 120 cm copper (exterior grey matt) / nickel light structure / black anvil | | | | | | | | | | |

⊣ recommended distance from lamp to disc 25 cm ca

p. 221



| $Stchu-Moon\ R\ /\ {\sf recessed\ lamp\ for\ plasterboard\ ceiling}$ | | voltage | source | type | watt | lumen | К | CRI | en. class | driver/transformer | dimming |
|--|-----------|----------|-------------------|---------------------------|------|-------|------|-----|-----------|--------------------|--------------------|
| SMI14S / Ø 14 cm silver (bulb not included) | | | | | | | | | | | |
| SMI14G / Ø 14 cm gold (bulb not included) | | - | mains voltage | GU10 bulb not included | - | - | - | - | - | - | - |
| SMI14C / Ø 14 cm copper (bulb not included) | | | | | | | | | | | |
| LS4 / LED bulb | net price | 220-240V | mains voltage LED | GU10 bulb | 5,5W | 375 | 3000 | >90 | G | - | YES IGBT/Triac* |

installation hole Ø 13 cm / depth 15 cm

| | Stchu-Moon 01 / floor lamp | voltage | source | type | watt | lumen | К | CRI | en. class | driver/transformer | dimmer |
|---------|--|----------|-----------|-----------|------------|-------|------|-----|-----------|--------------------|-----------------|
| | SM14LS / Ø 40 cm silver (ext. black) / steel spoon / metal braided cable / black dimmer/cable | | | | | | | | | | |
| Ø 40 cm | SM14LG / Ø 40 cm gold (ext. black) / steel spoon / metal braided cable / black dimmer/cable | | | | 1x4W | 420 | | | | | |
| | SM14LC / Ø 40 cm copper (ext. black) / steel spoon / metal braided cable / black dimmer/cable | 110-240V | 24V DC | LED board | | | 2700 | >80 | 5 | low voltage | included |
| | SM16LS / Ø 60 cm silver (ext. black) / steel spoons / metal braided cable / black dimmer/cable | 110-2407 | LED board | LED board | | | 2700 | 200 | | plug driver** | (memory last te |
| Ø 60 cm | SM16LG / Ø 60 cm gold (ext. black) / steel spoons / metal braided cable / black dimmer/cable | | | | 2x4W 8W | 840 | | | | | |
| | SM16LC / Ø 60 cm copper (ext. black) / steel spoons / metal braided cable / black dimmer/cable | | | | | | | | | | |

| Stchu-Moon 09 / standing lamp | voltage | source | type | watt | lumen | K | CRI | en. class | driver/transformer | dimmer |
|--|----------|--|-----------|------------|-------|------|-----|-----------|------------------------------|--------------------------------|
| SM9LS / silver (rough iron ext.) / steel spoons / metal braided cable / black dimmer/cable | | | | | | | | | | |
| SM9LG / gold (rough iron ext.) / steel spoons / metal braided cable / black dimmer/cable | 110-240V | 24V DC LED board (1x candle included) | LED board | 2x4W 8W | 840 | 2700 | >80 | F | low voltage plug driver** | included (memory last step) |
| SM9LC / copper (rough iron ext.) / steel spoons / metal braided cable / black dimmer/cable | | | | | | | | | | |

Macchina della Luce

50x50 cm

[Finishes] // Nickel coating (metal plating process) is chosen by the designer for its elegant and warm finish. To prevent any natural oxidation process, it requires regular cleaning. In alternative to nickel coating, customized finishes (i.e. chrome plating) can be provided upon request. / **Brass** (an alloy of copper and zinc) is a very elegant finish, yellow-gold in colour, with an excellent corrosion resistance. We use it untreated, therefore it may oxidise with time. Regular cleaning helps preserving its original appearance and slow down the ageing process, which might be anyway accelerated by the weather, frequent handling or conditions of high humidity.

[Note] // The lumen value refers to the rated lumen output of the light source; for the lamp's output please refer to our bim files (see website). / (*) LED bulbs can be dimmed using compatible dimmers, which have been tested specifically for dimming very low loads. The manufacturers of LED bulbs are required to draw up a list of suggested dimmers for the dimming of their products, with an indication of the maximum number of bulbs dimmable with the various types of dimmer.

| | Macchina della Luce mod. A / pendant lamp | voltage | source | type | watt |
|--------------|---|----------|---------------------|-----------|-------------|
| Ø 21x10,5 cm | MALG / discs Ø 80-50-30-18 cm / gold / nickel base / brass rods | | | | |
| | MALS / discs Ø 80-50-30-18 cm / silver / nickel base / aluminium rods | 220-240V | 24V DC LED board | LED board | 7x6W 42W |
| — Ø 80 cm | MALC / discs Ø 80-50-30-18 cm / copper / nickel base / brass rods | | | | |
| — Ø 50 cm | | 1 | | | |
| — Ø 30 cm | MALG110V / discs Ø 80-50-30-18 cm / gold / nickel base / brass rods | | | | |
| — Ø 18 cm | MALS110V / discs Ø 80-50-30-18 cm / silver / nickel base / aluminium rods | 110V | 24V DC LED board | LED board | 7x6W 42W |
| | MALC110V / discs Ø 80-50-30-18 cm / copper / nickel base / brass rods | | | | |

weight 10 kg / rods 300 cm available on request

rods 145 cm

to be cut to size -

| | | Macchina della Luce mod. B / pendant lamp | voltage | source | type | watt | lumen | к | CRI | en. class | driver/transformer | dimming |
|----------------------|--------------|---|----------|---------------------|-----------|-------------|-------|------|-----|-----------|----------------------------------|-----------|
| 1 | Ø 21x10,5 cm | MBLG / discs Ø 80-18 cm / gold / nickel base / brass rods | | | | | | | | | | |
| | | MBLS / discs Ø 80-18 cm / silver / nickel base / aluminium rods | 220-240V | 24V DC LED board | LED board | 2x6W 12W | 1260 | 2700 | 80 | F | electronic 24V DC low voltage | YES Triac |
| rods 145 cm | | MBLC / discs Ø 80-18 cm / copper / nickel base / brass rods | | | | | | | | | | |
| to be cut to size | | | 1 | | | 1 | | | 1 | | | |
| | — Ø 80 cm | MBLG110V / discs Ø 80-18 cm / gold / nickel base / brass rods | | | | | | | | | | |
| | ⊥ — Ø 18 cm | MBLS110V / discs Ø 80-18 cm / silver / nickel base / aluminium rods | 110V | 24V DC LED board | LED board | 2x6W 12W | 1260 | 2700 | 80 | F | electronic 24V DC low voltage | YES Triac |
| | | MBLC110V / discs Ø 80-18 cm / copper / nickel base / brass rods | | | | | | | | | | |

| lumen | К | CRI | en. class | driver/transformer | dimming |
|-------|------|-----|-----------|----------------------------------|-----------|
| 4410 | 2700 | 80 | F | electronic 24V DC low voltage | YES Triac |
| | | | | | |
| | | | | | |

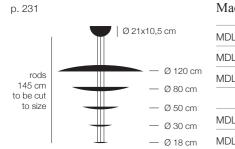
| 4410 2700 80 F electronic 24V DC VES Tri | зC |
|--|----|
|--|----|

F

rods 145 cm to be cut to size

Macchina della Luce mod. C / pendant lamp voltage source type watt Ø 21x10,5 cm MCLG / discs Ø 120 (flying leaf)-80-50 cm / gold / nickel base / brass rods 24V DC LED board 7x6W 42W 220-240V LED board MCLS / discs Ø 120 (flying leaf)-80-50 cm / silver / nickel base / aluminium rods MCLC / discs Ø 120 (flying leaf)-80-50 cm / copper / nickel base / brass rods — Ø 120 cm — Ø 80 cm MCLG110V / discs Ø 120 (flying leaf)-80-50 cm / gold / nickel base / brass rods — Ø 50 cm 24V DC LED board 7x6W 42W LED board 110V MCLS110V / discs Ø 120 (flying leaf)-80-50 cm / silver / nickel base / aluminium rods MCLC110V / discs Ø 120 (flying leaf)-80-50 cm / copper / nickel base / brass rods

weight 13 kg / rods 300 cm available on request



| Macchina della Luce mod. D / pendant lamp | voltage | source | type | watt | lumen | К | CRI | en. class | driver/transformer | dimming |
|---|----------|---------------------|-----------|--------------|-------|------|-----|-----------|----------------------------------|-----------|
| MDLG / discs Ø 120 (flying leaf)-80-50-30-18 cm / gold / nickel base / brass rods | | | | | | | | | | |
| MDLS / discs Ø 120 (flying leaf)-80-50-30-18 cm / silver / nickel base / aluminium rods | 220-240V | 24V DC LED board | LED board | 10x6W 60W | 6300 | 2700 | 80 | F | electronic 24V DC low voltage | YES Triac |
| MDLC / discs Ø 120 (flying leaf)-80-50-30-18 cm / copper / nickel base / brass rods | | | | | | | | | | |
| | | | | | | | | | | 1 |
| MDLG110V / discs Ø 120 (flying leaf)-80-50-30-18 cm / gold / nickel base / brass rods | | | | | | | | | | |
| MDLS110V / discs Ø 120 (flying leaf)-80-50-30-18 cm / silver / nickel base / aluminium rods | 110V | 24V DC LED board | LED board | 8x6W 48W | 5040 | 2700 | 80 | F | electronic 24V DC low voltage | YES Triac |
| | | | | | | | | | | |

weight 16 kg / rods 300 cm available on request

| | | Macchina della Luce mod. E / pendant lamp | voltage | source | type | watt | lumen | K | CRI | en. class | driver/transformer | dimming |
|----------------------|--------------|--|----------|---------------------|-----------|-------------|-------|------|-----|-----------|----------------------------------|-----------|
| | Ø 21x10,5 cm | MELG / discs Ø 50-30-18 cm / gold / nickel base / brass rods | | | | | | | | | | |
| | | MELS / discs Ø 50-30-18 cm / silver / nickel base / aluminium rods | 220-240V | 24V DC LED board | LED board | 4x6W 24W | 2520 | 2700 | 80 | F | electronic 24V DC low voltage | YES Triac |
| rods 145 cm | | MELC / discs Ø 50-30-18 cm / copper / nickel base / brass rods | | | | | | | | | | |
| to be cut to size | — Ø 50 cm | | | | 1 | | | | | | | |
| | — Ø 30 cm | MELG110V / discs Ø 50-30-18 cm / gold / nickel base / brass rods | | | | | | | | | | |
| | — Ø 18 cm | MELS110V / discs Ø 50-30-18 cm / silver / nickel base / aluminium rods | 110V | 24V DC LED board | LED board | 4x6W 24W | 2520 | 2700 | 80 | F | electronic 24V DC low voltage | YES Triac |
| | | MELC110V / discs Ø 50-30-18 cm / copper / nickel base / brass rods | | | | | | | | | | |

weight 6 kg / rods 300 cm available on request

| | | Macchina della Luce mod. F / pendant lamp | voltage | source | type | watt | lumen | к | CRI | en. class | driver/transformer | dimming |
|----------------------|-------------------------|--|----------|---------------------|-----------|-------------|-------|------|-----|-----------|----------------------------------|-----------|
| I | Ø 21x10,5 cm | MFLG / discs Ø 120 (flying leaf)-80-50-30 cm / gold / nickel base / brass rods | | | | | | | | | | |
| | G 100 | MFLS / discs Ø 120 (flying leaf)-80-50-30 cm / silver / nickel base / aluminium rods | 220-240V | 24V DC LED board | LED board | 9x6W 54W | 5670 | 2700 | 80 | F | electronic 24V DC low voltage | YES Triac |
| rods 145 cm | — Ø 120 cm — Ø 80 cm | MFLC / discs Ø 120 (flying leaf)-80-50-30 cm / copper / nickel base / brass rods | | | | | | | | | | |
| to be cut to size | — Ø 50 cm | | | 1 | | | | | | | | |
| | — Ø 30 cm | MFLG110V / discs Ø 120 (flying leaf)-80-50-30 cm / gold / nickel base / brass rods | _ | | | | | | | | | |
| | | MFLS110V / discs Ø 120 (flying leaf)-80-50-30 cm / silver / nickel base / aluminium rods | 110V | 24V DC LED board | LED board | 8x6W 48W | 5040 | 2700 | 80 | F | electronic 24V DC low voltage | YES Triac |
| | | MFLC110V / discs Ø 120 (flying leaf)-80-50-30 cm / copper / nickel base / brass rods | | | | | | | | | | |

| lumen | К | CRI | en. class | driver/transformer | dimming |
|-------|------|-----|-----------|----------------------------------|-----------|
| 4410 | 2700 | 80 | F | electronic 24V DC low voltage | YES Triac |
| | | | | | |
| 4410 | 2700 | 80 | F | electronic 24V DC low voltage | YES Triac |

| p. 232 | | Macchina della Luce mod. I / pendant lamp | voltage | source | type | watt | lumen | к | CRI | en. class | driver/transformer | dimming |
|----------------------|--------------|--|----------|---------------------|-----------|-------------|-------|------|-----|-----------|----------------------------------|-----------|
| | Ø 21x10,5 cm | MILG / discs Ø 80-50-30 cm / gold / nickel base / brass rods | | | | | | | | | | |
| | | MILS / discs Ø 80-50-30 cm / silver / nickel base / aluminium rods | 220-240V | 24V DC LED board | LED board | 5x6W 30W | 3150 | 2700 | 80 | F | electronic 24V DC low voltage | YES Triac |
| rods 145 cm | | MILC / discs Ø 80-50-30 cm / copper / nickel base / brass rods | | | | | | | | | | |
| to be cut to size | — Ø 80 cm | | | | | | | | | | | |
| - | — Ø 50 cm | MILG110V / discs Ø 80-50-30 cm / gold / nickel base / brass rods | | | | | | | | | | |
| | — Ø 30 cm | MILS110V / discs Ø 80-50-30 cm / silver / nickel base / aluminium rods | 110V | 24V DC LED board | LED board | 5x6W 30W | 3150 | 2700 | 80 | F | electronic 24V DC low voltage | YES Triac |
| | | MILC110V / discs Ø 80-50-30 cm / copper / nickel base / brass rods | | | | | | | | | | |

weight 8 kg / rods 300 cm available on request

Luci d'Oro

[Finishes] // Nickel coating (metal plating process) is chosen by the designer for its elegant and warm finish. To prevent any natural oxidation process, it requires regular cleaning. In alternative to nickel coating, customized finishes (i.e. chrome plating) can be provided upon request. / **Brass** (an alloy of copper and zinc) is a very elegant finish, yellow-gold in colour, with an excellent corrosion resistance. We use it untreated, therefore it may oxidise with time. Regular cleaning helps preserving its original appearance and slow down the ageing process, which might be anyway accelerated by the weather, frequent handling or conditions of high humidity. / Rough iron (untreated metal) is chosen by the designer specifically because of its uniqueness and its natural ageing property. The appearance of any uneven rust patches does not constitute a defect, since it is a typical sign of the ageing process, which might be considerably accelerated in conditions of high humidity or direct exposure to outdoor weathering.

[Note] // The lumen value refers to the rated lumen output of the light source; for the lamp's output please refer to our bim files (see website). / (*) LED bulbs can be dimmed using compatible dimmers, which have been tested specifically for dimming very low loads. The manufacturers of LED bulbs are required to draw up a list of suggested dimmers for the dimming of their products, with an indication of the maximum number of bulbs dimmable with the various types of dimmer. / (**) Our LEDs can be dimmed by using compatible dimmers tested specifically to dim very low loads. We suggest checking the minimum load of the dimmer before installation.





| | Malagola 27 / pendant lamp | voltage | source | type | watt | lumen | К | CRI | en. class | driver/transformer | dimming |
|------|--|----------|----------------------|---------|------|-------|------|-----|-----------|-------------------------|---------|
| 5 cm | ML27LG / gold / black base and cable | | | | | | | | | | |
| | ML27LS / silver / black base and cable | 110-240V | constant current LED | COB LED | 1x2W | 300 | 2700 | >80 | F | constant current driver | NO |
| size | ML27LC / copper / black base and cable | | | | | | | | | | |

weight 0,9 kg

| p. 237 | |
|--------|-----------------------------|
| | — Ø 9x3,5 cm |
| | 170 cm to be cut to size |
| | 25 cm |
| | 55x30 cm |

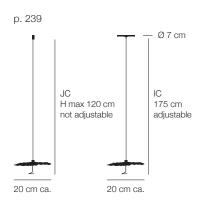
| | Malagola 55 / pendant lamp | voltage | source | type | watt | lumen | К | CRI | en. class | driver/transformer | dimming |
|------|--|----------------------------------|-------------------|----------------------------|------|-------|------|-----|-----------|--------------------|--------------------|
| m | ML55LG / gold / black-cloth cable / black base | | | | | | | | | | |
| | ML55LS / silver / black-cloth cable / black base | 110V (bulb not supplied)-240V | mains voltage LED | E27 bulb silver crowned | 1x7W | 600 | 2700 | 80 | F | - | YES IGBT/Triac* |
| size | ML55LC / copper / black-cloth cable / black base | | | | | | | | | | |

weight 1,7 kg

| p. 237 | |
|--------|-----------------------------|
| Π | — Ø 9x5 cm |
| | 170 cm to be cut to size |
| | 45 cm |
| | cm |


| Malagola 110 / pendant lamp | voltage | source | type | watt | lumen | К | CRI | en. class | driver/transformer | dimming |
|---|-----------------------------------|-------------------|----------------------------|-------------|-------|------|-----|-----------|--------------------|--------------------|
| ML110LG / gold / black-cloth cable / black base | | | | | | | | | | |
| ML110LS / silver / black-cloth cable / black base | 110V (bulbs not supplied)-240V | mains voltage LED | E27 bulb silver crowned | 3x7W 21W | 1800 | 2700 | 80 | F | - | YES IGBT/Triac* |
| ML110LC / copper / black-cloth cable / black base | | | | | | | | | | |

weight 4,5 kg



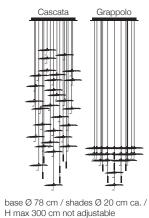
| Gold Moon JC / IC / pendant lamp | voltage | source | type | watt | lumen | к | CRI | en. class | driver/transformer | dimming |
|--|---------|------------------|-------------------|------|-------|------|-----|-----------|----------------------|---------|
| GMJCLVO / mod. JC / nickel jack connection / black wire / black/gold wrap shade / copper curl | | constant voltage | LED Jack/interch. | 1x1W | 140 | 2700 | >80 | | not included | |
| GMICLVO / mod. IC / nickel plate with tensioner / black wire / black/gold wrap shade / copper curl | - | 24V LED | interch. LED | | 143 | 2700 | >80 | G | available on request | - |

installation hole mod. JC Ø 1,3 cm installation hole mod. IC Ø 5,5 cm



| Gold Moon Chandelier / pendant lamp | voltage | source | type | watt | lumen | К | CRI | en. class | driver/transformer | dimming |
|---|--------------|-----------------------------|-------------------|--------------|-------|------|-----|-----------|----------------------------|---------------------|
| Cascata | | | | | | | | | | |
| | | | | 20x1W 20W | 2860 | | | | | |
| | 110V or 240V | constant voltage 24V LED | LED Jack/interch. | 25x1W 25W | 3575 | 2700 | >80 | G | constant voltage driver | YES IGBT/Triac** |
| CGM35CLVO / satin steel base / 35x black/gold wrap shades / copper curls / nickel jack / black wires | | | | 35x1W 35W | 5005 | | | | | |
| Grappolo | | | | | | | | | | |
| | | | | 20x1W 20W | 2860 | | | | | |
| CGM25CLVOG / satin steel base / 25x black/gold wrap shades / copper curls / nickel jack / black wires | 110V or 240V | constant voltage 24V LED | LED Jack/interch. | 25x1W 25W | 3575 | 2700 | >80 | G | constant voltage driver | YES IGBT/Triac** |
| | 110V or 240V | | | 35x1W 35W | 5005 | | | | | |

base Ø 78 cm / shades Ø 20 cm ca. / H max 300 cm not adjustable



Gold Moon Chandelier with Spot Light / pendant lamp voltage source type watt Cascata 20x1W 20W CGMSPL20CLVO / satin steel base / 17x GM / 3x SPL / copper curls / nickel jack / black wires constant voltage 24V LED 25x1W 25W 110V or 240V LED Jack/interch. CGMSPL25CLVO / satin steel base / 22x GM / 3x SPL / copper curls / nickel jack / black wires 35x1W 35W CGMSPL35CLVO / satin steel base / 29x GM / 6x SPL / copper curls / nickel jack / black wires Grappolo 20x1W 20W CGMSPL20CLVOG / satin steel base / 17x GM / 3x SPL / copper curls / nickel jack / black wires constant voltage 24V LED 25x1W 25W 110V or 240V CGMSPL25CLVOG / satin steel base / 22x GM / 3x SPL / copper curls / nickel jack / black wires LED Jack/interch. 35x1W 35W CGMSPL35CLVOG / satin steel base / 29x GM / 6x SPL / copper curls / nickel jack / black wires GM= black/gold shades Ø 20 cm / SPL= black/brass Spot Light Further base dimensions and finish (ie. white/silver - black/silver shades) available.

| lumen | К | CRI | en. class | driver/transformer | dimming |
|-------|------|-----|-----------|----------------------------|---------------------|
| | | | | | |
| 2860 | | | | | |
| 3575 | 2700 | >80 | G | constant voltage driver | YES IGBT/Triac** |
| 5005 | | | | | |
| | | | | | |
| 2860 | | | | | |
| 3575 | 2700 | >80 | G | constant voltage driver | YES IGBT/Triac** |
| 5005 | | | | | |
| | | | | 1 | |

F

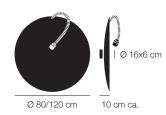
24,6 cm

| DiscO / ceiling lamp | voltage | source | type | watt | lumen | К | CRI | en. class | driver/transformer | dimming |
|--|-------------------------|----------------------|---------|--------|-------|------|-----|-----------|--------------------|---------|
| DSOLG / gold / polished aluminium and nickel details | | | | | | | | | | |
| DSOLS / silver / polished aluminium and nickel details | 240V (available 110V | | COB LED | 1x15W | 2187 | 2700 | 80 | | constant current | YES |
| DSOLC / copper / polished aluminium and nickel details | DALI dimmable) | constant current LED | COB LED | 121344 | 2107 | 2700 | 80 | | LED driver | Triac |
| DSOLW / white / polished aluminium and nickel details | | | | | | | | | | |



| Luna W / wall lamp | voltage | source | type | watt | lumen | К | CRI | en. class | driver/transformer | d |
|---|--------------|--------------------------------|--------------|------------|-------|------|-----|-----------|----------------------------|---|
| LNW30G / gold / copper stick / brass flex | | | | | | | | | | |
| LNW30S / silver / copper stick / brass flex | 110V or 240V | constant current LED 350 mA | interch. LED | 2x1W 2W | 280 | 2700 | 85 | D | constant current driver | |
| LNW30C / copper / copper stick / brass flex | | | | | | | | | | |





Luna Piena 80 / 120 / ceiling or wall lamp voltage source type watt lume LP80LG / Luna Piena 80 / gold flying leaf (exterior grey matt) / brass flex / white base LP80LS / Luna Piena 80 / silver flying leaf (exterior grey matt) / nickel flex / white base 220-240V (110V available on request) LP80LC / Luna Piena 80 / copper flying leaf (exterior grey matt) / brass flex / white base low voltage LED 12V GU5.3 1x7,5W 630 LP120LG / Luna Piena 120 / gold flying leaf (exterior grey matt) / brass flex / white base LP120LS / Luna Piena 120 / silver flying leaf (exterior grey matt) / nickel flex / white base LP120LC / Luna Piena 120 / copper flying leaf (exterior grey matt) / brass flex / white base

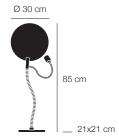
H recommended distance from lamp to disc 25 cm ca

Ø 80: flex Ø 1,3x50 cm Ø 120: flex Ø 1,5x80 cm

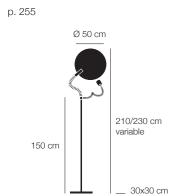
| p. 253 | | Francesca 80 / 120 / wall lamp | voltage | source | type | watt | lumen | к | CRI | en. class | driver/transformer | dimming |
|--------|----------|--|-----------------------------------|-------------------|--------------|-------------|-------|------|-----|-----------|--------------------|--------------------|
| | 12 cm ca | FR8230LWG / Francesca 80 / white/gold back side / white base | 110V (bulbs not supplied)-240V | mains voltage LED | E27 LED bulb | 8x8W 64W | 7200 | 2700 | >80 | E | - | YES IGBT/Triac* |
| | | FR8230LG / Francesca 80 / gold / gold base | | | | | | | | | | |
| | | FR8230LS / Francesca 80 / silver / silver base | | | | | | | | | | |
| | | FR8230LC / Francesca 80 / copper / copper base | | | | | | | | | | |
| | | FR12230LWG / Francesca 120 / white/gold back side / white base | | | | | | | | | | |
| | | FR12230LG / Francesca 120 / gold / gold base | | | | | | | | | | |
| | | FR12230LS / Francesca 120 / silver / silver base | | | | | | | | | | |
| | | FR12230LC / Francesca 120 / copper / copper base | | | | | | | | | | |

| nen | К | CRI | en. class | driver/transformer | dimming |
|-----|------|-----|-----------|-----------------------|-------------------|
| 30 | 3000 | 90 | F | low voltage driver | YES IGBT/Triac |

p. 254



| Luce d'Oro T / table lamp | voltage | source | type | watt | lumen | к | CRI | en. class | driver/transformer | dimmer |
|--|----------|---------------------|----------|--------|-------|------|-----|------------|----------------------------|---------------------------------|
| LOLG / gold / brass flex / rough iron base / black switch and cable | | | | | | | | | | |
| LOLS / silver / nickel flex / rough iron base / black switch and cable | 110-240V | low voltage LED 12V | GU4 bulb | 1x3,5W | 200 | 2700 | 80 | G | low voltage plug driver | NO on/off switch included |
| LOLC / copper / brass flex / rough iron base / black switch and cable | | | | | | | | plag anver | | |



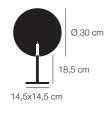
| Luce d'Oro F / standing lamp | voltage | source | type | watt | lumen | К | CRI | en. class | driver/transformer | dimmer |
|---|----------|---------------------|------------|--------|-------|------|-----|-----------|----------------------------|--------------------------------|
| LOFLG / gold / brass flex / rough iron base and structure / black cable and dimmer | | | | | | | | | | |
| LOFLS / silver / nickel flex / rough iron base and structure / black cable and dimmer | 110-240V | low voltage LED 12V | GU5.3 bulb | 1x7,5W | 630 | 3000 | 90 | F | low voltage plug driver | included (memory last step) |
| LOFLC / copper / brass flex / rough iron base and structure / black cable and dimmer | | | | | | | | | | |

p. 256

| | Ø 17 cm |
|-------|---------|
| 11 cm | |

| Luna / table candle holder | voltage | source | type | watt | lumen | К | CRI | en. class | driver/transformer | dimming |
|--------------------------------|---------|----------------------|------|------|-------|---|-----|-----------|--------------------|---------|
| LNG / gold / rough iron base | | | | | | | | | | |
| LNS / silver / rough iron base | - | candle (included) | - | - | - | | - | - | - | - |
| LNC / copper / rough iron base | | | | | | | | | | - |





| Gemma / table candle holder | voltage | source | type | watt | lumen | к | CRI | en. class | driver/transformer | dimmer |
|--|---------|----------------------|------|------|-------|---|-----|-----------|--------------------|--------|
| GMG / gold / rough iron structure | | | | | | | | | | |
| GMS / disc silver / rough iron structure | - | candle (included) | - | - | - | - | - | - | - | - |
| GMC / copper / rough iron structure | | | | | | | | | | |

 Colonna / standing lamp
 voltage
 source
 type
 watt
 lume

 CNLG / gold interior (flying leaf) / rough iron coloumn / black dimmer
 110V (bulb not supplied)-240V
 mains voltage LED
 E27 bulb
 1x17W
 1900

 CNLC / copper interior (flying leaf) / rough iron coloumn / black dimmer
 1x17W
 1x17W
 1900

p. 261-262

| Pepita 65 / recessed lamp for plasterboard ceiling | voltage | source | type | watt | lumen | к | CRI | en. class | driver/transformer | dimming |
|--|---------|-----------------------------|--------------------|------|-------|------|-----|-----------|--------------------------------------|---------|
| P65 / white / gold / transparent cover | - | constant voltage 24V LED | interch. LED board | 1x1W | 160 | 2700 | 90 | F | not included available on request | - |



Ø 33x200 cm

 $Pepita \ 102 \ / \ \text{recessed lamp for plasterboard ceiling/wall}$

| P102 / white / gold | - | constant voltage 24V LED | interch. LED board | 1x1W | 160 | 2700 | 90 | F | not included available on request | - |
|---------------------|---|-----------------------------|--------------------|------|-----|------|----|---|--------------------------------------|---|
|---------------------|---|-----------------------------|--------------------|------|-----|------|----|---|--------------------------------------|---|

Pepita 65 internal Ø 5,9 cm / external Ø 8,9 cm / depth 5,6 cm / installation hole Ø 6,5 cm

Pepita 102 internal Ø 9,7 cm / external Ø 11 cm / depth 5,5 cm / installation hole Ø 10,2 cm

Turciù

[*Finishes*] // Nickel coating (metal plating process) is chosen by the designer for its elegant and warm finish. To prevent any natural oxidation process, it requires regular cleaning. In alternative to nickel coating, customized finishes (i.e. chrome plating) can be provided upon request. / **Brass** (an alloy of copper and zinc) is a very elegant finish, yellow-gold in colour, with an excellent corrosion resistance. We use it untreated, therefore it may oxidise with time. Regular cleaning helps preserving its original appearance and slow down the ageing process, which might be anyway accelerated by the weather, frequent handling or conditions of high humidity. / **Rough iron** (untreated metal) is chosen by the designer specifically because of its uniqueness and its natural ageing property. The appearance of any uneven rust patches does not constitute a defect, since it is a typical sign of the ageing process, which might be considerably accelerated in conditions of high humidity or direct exposure to outdoor weathering.

[Note] // The **lumen** value refers to the rated lumen output of the light source; for the lamp's output please refer to our bim files (see website). / (*) LED bulbs can be dimmed using compatible dimmers, which have been tested specifically for dimming very low loads. The manufacturers of LED bulbs are required to draw up a list of suggested dimmers for the dimming of their products, with an indication of the maximum number of bulbs dimmable with the various types of dimmer.

| Turciù 36 / ceiling/pendant lamp | voltage | source | type | watt | lumen | К | CRI | en. class | driver/transformer | dimmin |
|--|-----------------|-------------------|-----------|-------|-------|------|------|-----------|--------------------|-----------|
| TRS36LNC / nickel flex (nickel lampholder) / satin nickel base | 110V (bulbs not | maina voltaga LED | E14 bulb | 36x4W | 12060 | 2700 | > 90 | E | | YES |
| S36LBR / brass flex (nickel lampholder) / satin nickel base | supplied)-240V | mains voltage LED | E 14 DUID | 144W | 12900 | 2700 | >80 | F | - | IGBT/Tria |

flex Ø 0,85 cm: 7x75 cm / 10x100 cm / 9x125 cm / 10x150 cm weight 20 kg

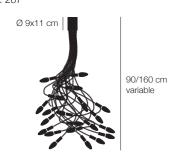
90/160 cm variable

p. 267

Ø 11x11 cm

| nen | К | CRI | en. class | driver/transformer | dimmer |
|-----|------|-----|-----------|--------------------|--------------------------------|
| 900 | 2700 | >80 | E | - | included (memory last step) |

p. 267



| Turciù 21 / ceiling/pendant lamp | voltage | source | type | watt | lumen | К | CRI | en. class | driver/transformer | dimming |
|--|-----------------|--------|----------|-------|-------|------|------|-----------|--------------------|--------------------|
| TRS21LNC / nickel flex (nickel lampholder) / satin nickel base | 110V (bulbs not | | | 21x4W | 7500 | 0700 | . 00 | F | | YES |
| TRS21LBR / brass flex (nickel lampholder) / satin nickel base | supplied)-240V | | E14 bulb | 84W | 7560 | 2700 | >80 | F | - | YES IGBT/Triac* |

flex Ø 0,85 cm: 5x100 cm / 16x150 cm weight 11 kg



| Turciù 16 / ceiling/pendant lamp | voltage | source | type | watt | lumen | к | CRI | en. class | driver/transformer | dimming | |
|--|-----------------|-------------------|----------|-------|-------|------|------|-----------|--------------------|-------------|--|
| TRS16LNC / nickel flex (nickel lampholder) / satin nickel base | 110V (bulbs not | | | 16x4W | 5760 | 0700 | . 00 | F | | YES | |
| TRS16LBR / brass flex (nickel lampholder) / satin nickel base | supplied)-240V | mains voltage LED | E14 bulb | 64W | 5760 | 2700 | >80 | F F | - | IGBT/Triac* | |

flex Ø 0,85 cm: 16x150 cm weight 9 kg



| Turciù 9 / ceiling/pendant lamp | voltage | source | type | watt | lumen | к | CRI | en. class | driver/transformer | dimming |
|---|-----------------|-------------------|-----------|------|-------|------|-----|-----------|--------------------|--------------------|
| TRS9LNC / nickel flex (nickel lampholder) / satin nickel base | 110V (bulbs not | maina voltaga LED | E14 bulb | 9x4W | 2040 | 2700 | >80 | E | | YES IGBT/Triac* |
| TRS9LBR / brass flex (nickel lampholder) / satin nickel base | supplied)-240V | mains voitage LED | E 14 DUID | 36W | 3240 | 2700 | >80 | | - | IGBT/Triac* |

flex Ø 0,85 cm: 9x150 cm weight 5 kg

| n | 262 |
|----|-----|
| μ. | 200 |



| Turciù 9 / wall lamp | voltage | source | type | watt | lumen | к | CRI | en. class | driver/transformer | dimming |
|--|-----------------|-------------------|----------|------|-------|------|------|-----------|--------------------|-------------|
| TR9LNC / nickel flex (nickel lampholder) / satin nickel base | 110V (bulbs not | maina valtaga LED | E14 bulb | 9x4W | 3240 | 2700 | > 90 | E | | YES |
| TR9LBR / brass flex (nickel lampholder) / satin nickel base | supplied)-240V | mains voltage LED | E14 Duib | 36W | 3240 | 2700 | >80 | F | - | IGBT/Triac* |



| Turciù 5 / wall lamp | voltage | source | type | watt | lumen | К | CRI | en. class | driver/transformer | dimming |
|--|-----------------------------------|-------------------|----------|------|-------|------|-----|-----------|--------------------|-------------|
| TR5LNC / nickel flex (nickel lampholder) / nickel base | 110V (bulbs not | maine veltage LED | E14 bulb | 5x4W | 1800 | 2700 | >80 | | | YES |
| TR5LBR / brass flex (nickel lampholder) / nickel base | 110V (bulbs not supplied)-240V | mains voltage LED | E14 DUID | 20W | 1800 | 2700 | >80 | F | - | IGBT/Triac* |

flex Ø 0,85 cm: 5x75 cm

| p. | 270 |
|----|-----|
|----|-----|

| Turciù 3 / 2 / wall lamp | voltage | source | type | watt | lumen | К | CRI | en. class | driver/transformer | dimming |
|---|-----------------|-------------------|-----------|------|-------|------|------|-----------|--------------------|-------------|
| TR3LNC / Turciù 3 / nickel flex (nickel lampholder) / nickel base | 110V (bulbs not | maine veltege LED | E14 bulb | 3x4W | 1000 | 0700 | . 00 | | | YES |
| TR3LBR / Turciù 3 / brass flex (nickel lampholder) / nickel base | supplied)-240V | mains voltage LED | E 14 DUID | 12W | 1080 | 2700 | >80 | | _ | IGBT/Triac* |

Ø 9x2,5 cm Ø 9x2,5 cm

| TR2LNC / Turciù 2 /nickel flex (nickel lampholder) / nickel base | 110V (bulbs not | | | 2x4W | | | | | | YES |
|--|-----------------|-------------------|----------|------|-----|------|-----|---|---|-------------|
| TR2LBR / Turciù 2 / brass flex (nickel lampholder) / nickel base | supplied)-240V | mains voltage LED | E14 bulb | 8W | 720 | 2700 | >80 | F | - | IGBT/Triac* |

flex Ø 1,3 cm: 3/2x50 cm on request available with flex Ø 0,85 cm



- All 70/80 cm variable 13 cm ___ 20x20 cm

| Bonsai / table lamp | voltage | source | type | watt | lumen | K | CRI | en. class | driver/transformer | |
|---|--|-------------------|----------|------------------|-------|------|-----|-----------|--------------------|--|
| BNLBR / LED / brass flex (nickel lampholder) / iron base / black cable and dimmer | 240V (110V available on request / bulbs not supplied) | mains voltage LED | E14 bulb | 12x2,7W 32,4W | 1800 | 2700 | >80 | G | - | |

flex Ø 0,6 cm: 12x60 cm



| Sottovento 15 / standing lamp | voltage | source | type | watt | lumen | К | CRI | en. class | driver/transformer | dimmer |
|---|----------------------------------|-------------------|----------|-------|-------|------|-----|-----------|--------------------|----------|
| SVLNC / nickel flex (nickel lampholder) / iron structure / black cable and dimmer | 240V (110V available on | maina voltago LED | E14 bulb | 15x4W | 5400 | 2700 | >80 | E | | included |
| SVLBR / brass flex (nickel lampholder) / iron structure / black cable and dimmer | request / bulbs not supplied) | mains voltage LED | E14 DUID | 60W | 5400 | 2700 | >00 | Г | - | Included |

p. 273

163 cm

flex Ø 0,85 cm: 36x150 cm

 Albero della Luce / standing lamp
 voltage
 source
 type
 watt
 lume

 ALLBR / brass flex (nickel lampholder) / iron structure / black cable
 240V
 mains voltage LED
 E14 bulb
 36x4W
 1296

Oggetti Senza Tempo

280/300 cm variable

53x53 cm

[*Finishes*] // Nickel coating (metal plating process) is chosen by the designer for its elegant and warm finish. To prevent any natural oxidation process, it requires regular cleaning. In alternative to nickel coating, customized finishes (i.e. chrome plating) can be provided upon request. / **Brass** (an alloy of copper and zinc) is a very elegant finish, yellow-gold in colour, with an excellent corrosion resistance. We use it untreated, therefore it may oxidise with time. Regular cleaning helps preserving its original appearance and slow down the ageing process, which might be anyway accelerated by the weather, frequent handling or conditions of high humidity. / **Copper** is a very malleable and ductile metal, chosen for its high thermal and electrical conductivity, as well as for its typical reddish-orange colour. We use it untreated, therefore it may oxidise with time, forming a green patina. Regular cleaning helps preserving its original appearance and slow down the ageing helps preserving its original or conductivity, as well as for its typical reddish-orange colour. We use it untreated, therefore it may oxidise with time, forming a green patina. Regular cleaning helps preserving its original appearance and slow down the ageing process, which might be anyway accelerated by the weather, frequent handling or conditions of high humidity.

[*Note*] // The **lumen** value refers to the rated lumen output of the light source; for the lamp's output please refer to our bim files (see website). / (*) LED bulbs can be dimmed using compatible dimmers, which have been tested specifically for dimming very low loads. The manufacturers of LED bulbs are required to draw up a list of suggested dimmers for the dimming of their products, with an indication of the maximum number of bulbs dimmable with the various types of dimmer. / (**) The plug driver 110-240V is supplied with the electrical plug suitable for the market of reference only. Please specify in stage of order if the destination of the product differs from your standard. / (***) Our LEDs can be dimmed by using compatible dimmers tested specifically to dim very low loads. We suggest checking the minimum load of the dimmer before installation.

p. 277



| Miracolo / table candle holder | voltage | source | type | watt | lumen | К | CRI | en. class | driver/transformer | dimming |
|--------------------------------|---------|----------------------|------|------|-------|---|-----|-----------|--------------------|---------|
| MRBR / brass flex and details | - | candle (included) | - | - | - | - | - | - | - | - |

p. 278



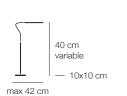
| CicloItalia T / table lamp | voltage | source | type | watt | lumen | К | CRI | en. class | driver/transformer | dimmer |
|---|----------|--------------------------------|---------|------|-------|------|-----|-----------|--------------------|----------|
| CIBR / brass base and structure / black dimmer / black wire | 110-240V | constant current LED 500 mA | COB LED | 1x5W | 600 | 2700 | 80 | F | plug driver** | included |

| nen | К | CRI | en. class | driver/transformer | dimming | |
|-----|------|-----|-----------|--------------------|--|--|
| 960 | 2700 | 80 | F | - | wireless (remote control included) | |

p. 279

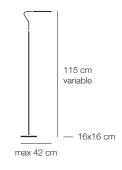
| CicloItalia F / standing lamp | voltage | source | type | watt | lumen | К | CRI | en. class | driver/transformer | dimmer |
|---|----------|------------------|---------|--------|-------|------|-----|-----------|-------------------------------|--------------------------------|
| CIFBR / black base / brass structure / black wire | 220-240V | constant current | COB LED | 1x5W | 600 | 2700 | 80 | E | plug driver (EU plug only) | included touch (memory 0%) |
| CIFBRM / black base / brass structure / black dimmer and wire | 110-240V | LED 350 mA | COB LED | 12.344 | 800 | 2700 | 00 | F | plug driver** | included (memory last step) |

p. 283



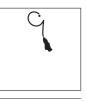
| Lola T / table lamp | voltage | source | type | watt | lumen | К | CRI | en. class | driver/transformer | dimmer |
|--|----------|--------------------------------|--------------|------------|-------|------|-----|-----------|--------------------|--------------------------------|
| LBR / brass structure / copper stick / black wire / black dimmer | 110-240V | constant current LED 350 mA | interch. LED | 3x1W 3W | 420 | 2700 | 85 | D | plug driver** | included (memory last step) |

p. 285



| Lola F / standing lamp | voltage | source | type | watt | lumen | к | CRI | en. class | driver/transformer | dimmer |
|--|----------|------------------|---------------|------|-------|------|-----|-----------|-------------------------------|--------------------------------|
| LFBR / brass structure / copper stick / black wire | 220-240V | constant current | interch. LED | 3x1W | 420 | 2700 | 85 | D | plug driver (EU plug only) | included touch (memory 0%) |
| LFBRM / brass structure / copper stick / black dimmer and wire | 110-240V | LED 350 mA | intercit. LED | 3W | 420 | 2700 | 65 | | plug driver** | included (memory last step) |

p. 286



|] | Luce che dipinge / wall lamp | voltage | source | type | watt | lumen | к | CRI | en. class | driver/transformer | dimming |
|---|--|-------------------------------------|--------------------|---------|-----------|-------|------|-----|-----------|-----------------------|---------|
| I | _D5L / white canvas / black pipe / black wrap screen | 240V (110V available on request) | 12V DC LED bulb | G4 bulb | 1x max 1W | 69 | 2700 | 80 | G | low voltage driver | NO |

50x50 cm

p. 288

| Herem | ٦ |
|-------|---|
| | |

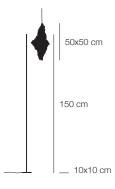
| | Herem T / USB table lamp | voltage | source | type | watt | lumen | К | CRI | en. class | driver/transformer | dimming | |
|-------------------|----------------------------|----------|----------------------------|-----------|--------|-------|------|-----|-----------|--------------------------------------|------------------------|--|
| | HRT / brass flex and shade | 110-240V | constant voltage LED 5V | LED board | 1x2,8W | 300 | 2700 | >90 | D | USB plug driver 5V (EU plug only) | included touch-less | |
| 35 cm variable | | | - | | | | | | | | | |



11x9 cm

| Nike / table lamp | voltage | source | type | watt | lumen | к | CRI | en. class | driver/transformer dim |
|--|-------------------------------|--------------------------------|--------------|------|-------|------|-----|-----------|---|
| NKL / white ceramic chalk statue / nickel flex / glass lens / blue wire / black dimmer | 220-240V (EU plug only) | constant current LED 350 mA | interch. LED | 1x1W | 140 | 2700 | 85 | D | constant current plug driver inclu (EU plug only) (memory |
| NKLPL / white ceramic chalk statue / nickel flex / glass lens / blue wire / black dimmer | 110-240V (all other plugs) | constant current LED 350 mA | interch. LED | 1x1W | 140 | 2700 | 85 | D | constant current plug driver inclu (all other plugs)** (memory |





55 cm variable

| | Shadow / standing lamp with net | voltage | source | type | watt | lumen | к | CRI | en. class | driver/transformer | dimmer |
|----|--|----------|--------------------------------|--------------|------|-------|------|-----|-----------|-----------------------------------|--------------------------------|
| | SW / black structure / brass net / black wire and dimmer | 110-240V | constant current LED 350 mA | interch. LED | 1x1W | 140 | 2700 | 85 | D | constant current plug driver** | included (memory last step) |
| cm | | | | | | | | | | | |

p. 293

| Ø 9x3,5 cm | | 12 cm ca |
|------------|--|----------|
|------------|--|----------|

| $EC \; 301$ / wall or ceiling lamp | voltage | source | type | watt | lumen | К | CRI | en. class | driver/transformer | dimming |
|---|----------|------------------|---------|------|-------|------|-----|-----------|-------------------------|---------------|
| EC301JB / black structure and base / brass joint and lens holder / glass lens | 220-240V | constant current | COB LED | 1x5W | 600 | 2700 | 600 | - | constant current driver | YES |
| EC301JW / white structure and base / brass joint and lens holder / glass lens | 220-2401 | LED 500 mA | COB LED | 5W | 000 | 2700 | 000 | | Constant Current Univer | IGBT/Triac*** |



| CicloItalia Flex C6 / ceiling/pendant lamp | voltage | source | type | watt | lumen | к | CRI | en. class | driver/transformer | dimming |
|---|--------------------------------|-------------|-------------|--------|-------|------|-----|-----------|--------------------|------------|
| CIC6B / black base and spotlights / brass flex and details / glass lens | 220-240V | low voltage | | 6x7,5W | 3780 | 3000 | | - | low voltage LED | |
| CIC6W / white base and spotlights / brass flex and details / glass lens | (110V available on request) | LED 12V | GU 5.3 bulb | 45W | 3780 | 3000 | 90 | F | transformer | YES Triac* |

flex: 5x Ø1,3x50 cm; 1x Ø1,2x100 cm



| CicloItalia Flex W1 / wall lamp | voltage | source | type | watt | lumen | К | CRI | en. class | driver/transformer | dimming |
|--|--------------------------------|-------------|-------------|---------|-------|------|-----|-----------|--------------------|---------------|
| CIW1B / black base and spotlight / brass flex and details / glass lens / with on/off | 220-240V | low voltage | | 17.5\\/ | 600 | 3000 | 00 | F | low voltage | NO |
| CIW1W / white base and spotlight / brass flex and details / glass lens / with on/off | (110V available on request) | LED 12V | GU 5.3 bulb | 1x7,5W | 630 | 3000 | 90 | F | LED transformer | on/off switch |

base: 17x5x4 cm ca.

p. 297



| CicloItalia Flex W2 / wall lamp | voltage | source | type | watt | lumen | К | CRI | en. class | driver/transformer | dimming |
|---|-----------------------------|-------------|-------------|--------|-------|------|-----|-----------|--------------------|------------|
| CIW2B / black base and spotlights / brass flex and details / glass lens | 220-240V (110V available | low voltage | GU 5.3 bulb | 2x7,5W | 1260 | 3000 | 90 | E | low voltage | YES Triac* |
| CIW2W / white base and spotlights / brass flex and details / glass lens | on request) | LED 12V | GO 3.3 DUID | 15W | 1200 | 3000 | 50 | 1 | LED transformer | TES mac |

base: 17x5x4 cm ca.

| p. 298 | CicloItalia Flex F3 / standing lamp | voltage | source | type | watt | lumen | к | CRI | en. class | driver/transformer | dimmer |
|------------|--|------------|------------------------|-------------|-----------------|-------|------|-----|-----------|--------------------|--------------------------------|
| | CIF3BM / black rod/base/spotlights / brass flex and details / glass lens | - 110-240V | low voltage LED 12V | GU 5.3 bulb | 3x7,5W 22,5W | 1890 | 3000 | 90 | F | plug driver** | included (memory last step) |
| « | CIF3WM / white rod/base/spotlights / brass flex and details / glass lens | | | | 22,011 | | | | | | |
| 170/190 cm | | | | | | | | | | | |
| variable | | | | | | | | | | | |
| | | | | | | | | | | | |
| 30x30 cm | | | | | | | | | | | |

| p. 301 | | U. |
|------------|----------------------------|----|
| Ø 9x3,5 cm | · | UV |
| | min 13 cm max 23 cm ca. | UV |

| U. W / wall lamp | voltage | source | type | watt | lumen | К | CRI | en. class | driver/transformer | dimi |
|---|--------------------------------|------------------|---------|-------|-------|------|-----|-----------|-------------------------|--------|
| UWJB / black base and shade / brass joint | 220-240V | constant current | | 1.014 | 1004 | 0700 | | | constant ourset driver | YE |
| UWJW / white base and shade / brass joint | (110V available on request) | LED 270 mA | COB LED | 1x9W | 1324 | 2700 | 80 | E | constant current driver | IGBT/1 |

| p. 303 | | U. F Up / standing lamp | voltage | source | type | watt | lumen | К | CRI | en. class | driver/transformer | dimmer |
|--------|-----------|--|------------|--------------------------------|---------|-------|-------|------|-----|-----------|--------------------|--------------------------------|
| - | • | UFUB / black rod/base/shade (internally gold) / steel silhouette with magnet UFUW / white rod/base/shade (internally gold) / steel silhouette with magnet | - 110-240V | constant current LED 500 mA | COB LED | 1x17W | 2500 | 2700 | 80 | D | plug driver** | included (memory last step) |
| | 186 cm ca | | | | | | | | | | | |
| | | | | | | | | | | | | |
| | 30x30 cm | | | | | | | | | | | |

| n | 205 |
|----|-----|
| μ. | 000 |

| | | U. W Flex / wall lamp | voltage | source | type | watt | lumen | к | CRI | en. class | driver/transformer | dimming |
|----------------------|--|--|------------|------------------|---------|-------|-------|------|-----|------------------------|-------------------------|--------------|
| | 25/55 om | UWFB / black base and shade / brass flex | 220-240V | constant current | COB LED | 1x15W | 2200 | 2700 | 80 | D | constant ourrant driver | YES Triac*** |
| 35/55 cm variable | UWFW / white base and shade / brass flex | (110V available on request) | LED 450 mA | COB LED | 121344 | 2200 | 2700 | 80 | D | constant current unver | TES INdC | |
| | | | | | | | | | | | | |

base:16x3x6 cm

| р. 307 | U. F Flex / standing lamp | voltage | source | type | watt | lumen | К | CRI | en. class | driver/transformer | dimmer |
|------------------------|---|----------|--------------------------------|---------|-------|-------|------|-----|-----------|--------------------|--------------------------------|
| | UFFB / black base and shade / brass flex UFFW / white base and shade / brass flex | 110-240V | constant current LED 450 mA | COB LED | 1x15W | 2200 | 2700 | 80 | D | plug driver** | included (memory last step) |
| 160/170 cm variable | | | | | | | | | | | |

p. 309



| | Vi. W / wall lamp | voltage | source | type | watt | lumen | К | CRI | en. class | driver/transformer | dimming |
|---|--|--------------------------------|------------------|---------|--------|-------|------|-----|-----------|-------------------------|--------------|
| | VIWB / black structure and shade / brass details | 220-240V | constant current | COB LED | 1x15W | 2200 | 2700 | 80 | | constant ourrant driver | YES Triac*** |
| ı | VIWW / white structure and shade / brass details | (110V available on request) | LED 450 mA | COB LED | 121300 | 2200 | 2700 | 00 | D | constant current driver | TES INdC |

| p. 311 | Vi. F / standing lamp | voltage | source | type | watt | lumen | К | CRI | en. class | driver/transformer | dimmer |
|------------|--|------------|--------------------------------|---------|-------|-------|------|-----|-----------|--------------------|--------------------------------|
| | VIFB / black structure and shade / brass details VIFW / white structure and shade / brass details | - 110-240V | constant current LED 450 mA | COB LED | 1x15W | 2200 | 2700 | 80 | D | plug driver** | included (memory last step) |
| 189 cm ca. | | | | | | | | | | | |
| Ø 25 cm | | | | | | | | | | | |

Other Smiths

[*Finishes*] // **Brass** (an alloy of copper and zinc) is a very elegant finish, yellow-gold in colour, with an excellent corrosion resistance. We use it untreated, therefore it may oxidise with time. Regular cleaning helps preserving its original appearance and slow down the ageing process, which might be anyway accelerated by the weather, frequent handling or conditions of high humidity.

[*Note*] // The **lumen** value refers to the rated lumen output of the light source; for the lamp's output please refer to our bim files (see website). / (*) The plug driver 110-240V is supplied with the electrical plug suitable for the market of reference only. Please specify in stage of order if the destination of the product differs from your standard.

| p. 315 | Talismano / table lamp | voltage | source | type | watt | lumen | К | CRI | en. class | driver/transformer | dimmer |
|-----------|---|----------|------------------|--------------------|------|-------|------|-----|-----------|--------------------|--------------------|
| | TLST / brass/iridescent glass / black dimmer and wire | 110-240V | constant voltage | LED flexible board | 6W | 2187 | 2700 | >80 | D | plug driver* | included |
| 29 cm ca. | | 110 2404 | 24V LED | | 011 | 2101 | 2100 | 200 | 5 | plag arrest | (memory last step) |

86

Ø 10 cm

| p. 319 | Alchemie T / table lamp | voltage | source | type | watt | lumen | К | CRI | en. class | driver/transformer | dimmer |
|------------|--|----------|-----------------------------|-----------------------|------|-------|------|-----|-----------|--------------------|----------|
| Ø 26 cm ca | AHT / brass disc / alabaster diffuser / Medea limestone base | 110-240V | constant voltage 24V LED | low voltage LED strip | 12W | 1300 | 3000 | >95 | G | plug driver* | included |


Medousê (outdoor)

54 cm ca.

Ø 26 cm ca

[*Note*] // The **lumen** value refers to the rated lumen output of the light source; for the lamp's output please refer to our bim files (see website). / (*) Mains voltage LED modules and COB LED are dimmable using IGBT (trailing edge) dimmers designed specifically for LED sources. Their dimming is extremely delicate: incompatible dimmers may cause irreparable damage to the LED. Some dimmers on the market have a NO button (Normally Open) or are specific connector socket-mounted or recessed. They are generally inserted into junction boxes; their limited thickness facilitates the installer's task and makes the dimmer fit for installation even in shallow boxes. Dimmers with an integrated radio dimmer for both manual (NO button) and wireless control are also available. It is important to note that during adjustment the dimming appears less precise, with some flickering. Furthermore some types of dimmer, even if they have been recommended by the manufacturers themselves, have visible flickering (almost essentially down to a minimum) depending on the mains and on the type of interference present. The problem can be solved by increasing the minimum value setting of the potentiometer on the dimmer. / (**) IP specifics: LED module IP64; IP average rate of the lamp 44.

p. 329



| Medousê W / wall lamp | voltage | source | type | watt | lumen | К | CRI | en. class | driver/transformer | dimming |
|--|--------------|---------------------|-----------------|-------|-------|------|-----|-----------|--------------------|---------|
| MD3P / green glass / brass rod | 110V or 240V | mains voltage LED** | LED module IP64 | 1x17W | 1650 | 2700 | 80 | Δ. | | YES* |
| MD3PTR / transparent glass / brass rod | 1100 01 2400 | mains voitage LED | LED module IP04 | | 1000 | 2100 | | At | _ | 110 |

p. 330




| Medousê F / floor lamp | voltage | source | type | watt | lumen | К | CRI | en. class | driver/transformer | dimming |
|---|--------------|---------------------|-----------------|--------|-------|------|-----|-----------|--------------------|---------|
| MD3 / Ø 30 cm / green glass / aluminium details / plug cable (code MDCV) not included | | | | | | | | | | |
| MD3TR / Ø 30 cm / transparent glass / brass details / plug cable (code MDCV) not included | 110V or 240V | mains voltage LED** | LED module IP64 | 1x25W | 2875 | 2700 | 80 | - | | YES* |
| MD5 / Ø 50 cm / green glass / aluminium details / plug cable (code MDCV) not included | 1100 01 2400 | mains volage LED | LED MODULE IF04 | 122300 | 2015 | 2700 | 80 | E | - | TEO |
| MD5TR / Ø 50 cm / transparent glass / brass details / plug cable (code MDCV) not included | | | | | | | | | | |

Ø 30/50 cm

| [<i>Finishes</i>] // Zinc plated metal is the material of the stems of the More collection. They are suitable for outdoor installation, but they are not immersion proof. [<i>Cables</i>] // (s) suspension cable. / (el) electrical cable. | [<i>Note</i>] // The lumen value refers to the rated lumen output of the light source; for (*) IP specifics: lampholder IP65 (not protected against immersion); wires and connector |
|---|--|
| | installation, but they are not immersion proof. |

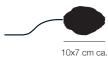
p. 334



| More / pendant lamp / driver and accessories not incl. (see pages 112-117) | voltage | source | type | watt | lumen | К | CRI | en. class | driver/transformer | dimming |
|---|---------|--------------------|-------------------------------|-----------|-------|------|-----|-----------|--------------------------------------|---------|
| MRS / transparent glass / steel cable ^(s) / grey-transparent cable ^(el) | | | | | | | | | | |
| MRSA / amber glass / steel cable ^(s) / grey-transparent cable ^(e) | - | 12V DC LED bulb | G4 bulb (IP65 lampholder)* | 1x max 1W | 69 | 2700 | 80 | G | not included available on request | - |
| MRSGR / green glass / steel cable ^(s) / grey-transparent cable ^(e) | | | | | | | | | | |

weight 1 kg

p. 337

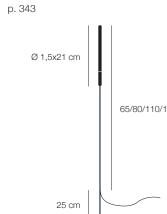


| $More \; 0 \; / \;$ floor lamp / driver and accessories not incl. (see pages 112-117) | voltage | source | type | watt | lumen | к | CRI | en. class | driver/transformer | dimming |
|---|---------|--------------------|-------------------------------|-----------|-------|------|-----|-----------|-----------------------------------|---------|
| MR0 / transparent glass / grey-transparent cable 300 cm | | | | | | | | | | |
| MR0A / amber glass / grey-transparent cable 300 cm | - | 12V DC LED bulb | G4 bulb (IP65 lampholder)* | 1x max 1W | 69 | 2700 | 80 | G | not included available on request | - |
| MR0GR / green glass / grey-transparent cable 300 cm | | | | | | | | | | |

| | More F / standing lamp / driver and accessories not incl. (see pages 112-117) | voltage | source | type | watt | lumen | К | CRI | en. class | driver/transformer | dimming |
|-----------------|---|---------|--------------------|-------------------------------|-----------|-------|------|-----|-----------|--------------------------------------|---------|
| x7 cm ca. | MR70 / H 70 cm / metal stem / transparent glass / grey-transparent cable 210 cm | | | | | | | | | | |
| | MR70A / H 70 cm / metal stem / amber glass / grey-transparent cable 210 cm | | | | | | | | | | |
| | MR70GR / H 70 cm / metal stem / green glass / grey-transparent cable 210 cm | | | G4 bulb (IP65 lampholder)* | | | | | | | |
| H 70/100/130 cm | MR100 / H 100 cm / metal stem / transparent glass / grey-transparent cable 170 cm | | | | | | | | | | |
| | MR100A / H 100 cm / metal stem / amber glass / grey-transparent cable 170 cm | - | 12V DC LED bulb | | 1x max 1W | 69 | 2700 | 80 | G | not included available on request | - |
| | MR100GR / H 100 cm / metal stem / green glass / grey-transparent cable 170 cm | | | | | | | | | | |
| | MR130 / H 130 cm / metal stem / transparent glass / grey-transparent cable 150 cm | | | | | | | | | | |
| | MR130A / H 130 cm / metal stem / amber glass / grey-transparent cable 150 cm | | | | | | | | | | |
| | MR130GR / H 130 cm / metal stem / green glass / grey-transparent cable 150 cm | | | | | | | | | | |

e; for the lamp's output please refer to our bim files (see website). / ectors IP68; drivers IP67; IP average rate of the lamp 44.

| Sypha (outdoor) | [<i>Finishes</i>] // Stems - the stems of the Sypha collection are made of brass (Syphaduepassi) or black coloured iron (Syphasera and Syphasfera). | [<i>Note</i>] // The lumen value refers to the rated lumen output of the light source; for (*) IP specifics: lampholder IP65 (not protected against immersion); wires and connectors I |
|--------------------|--|---|
| | | |
| | | |



| | Syphasera / standing lamp / driver and accessories not incl. (see pages 112-117) | voltage | source | type | watt | lumen | к | CRI | en. class | driver/transformer | dimming |
|-------------------|--|---------|----------|--------------------|--------------|-------|------|-----|-----------|--------------------------------------|---------|
| | SYS65 / H 65 cm / black stem / brass details / opaline glass / grey-transparent cable 255 cm | - | | | | | | | | | |
| | SYS80 / H 80 cm / black stem / brass details / opaline glass / grey-transparent cable 240 cm | | 12V DC | G4 bulb | 1x max 1W | 67 | 2700 | 90 | E | not included available on request | |
| | SYS110 / H 110 cm / black stem / brass details / opaline glass / grey-transparent cable 210 cm | | LED bulb | (IP65 lampholder)* | TX TIIdX TVV | 07 | 2700 | 00 | Г | | - |
| 65/80/110/140 cm | SYS140 / H 140 cm / black stem / brass details / opaline glass / grey-transparent cable 180 cm | | | | | | | | | | |
| 00/00/110/140 011 | | | | | | | | | | | |

| p. | 346 | |
|----|-----|--|

| 6 | | Syphasfera / standing lamp / driver and accessories not incl. (see pages 112-117) | voltage | source | type | watt | lumen | К | CRI | en. class | driver/transformer | dimming |
|--------|-------------|--|---------|----------|--------------------|-------------|-------|------|-----|-----------|--------------------------------------|---------|
| Ø 8 cm | | SYF60 / H 60 cm / black stem / brass details / transparent glass / grey-transparent cable 255 cm | | | | | | | | | | |
| Ť | | SYF60I / H 60 cm / black stem / brass details / irreg. transp. glass / grey-transparent cable 255 cm | | | | | | | | | | |
| | | SYF75 / H 75 cm / black stem / brass details / transparent glass / grey-transparent cable 240 cm | | | | | | | | | not included available on request | |
| 00/75 | | SYF75I / H 75 cm / black stem / brass details / irreg. transp. glass / grey-transparent cable 240 cm | | 12V DC | G4 bulb | 1x max 1W | 69 | 2700 | 80 | | | |
| 60/75/ | /105/135 cm | SYF105 / H 105 cm / black stem / brass details / transparent glass / grey-transparent cable 210 cm | - | LED bulb | (IP65 lampholder)* | TX THAX TVV | 09 | 2700 | 00 | G | | - |
| | | SYF105I / H 105 cm / black stem / brass details / irreg. transp. glass / grey-transparent cable 210 cm | | | | | | | | | | |
| | | SYF135 / H 135 cm / black stem / brass details / transparent glass / grey-transparent cable 180 cm | | | | | | | | | | |
| | | | | | | | | | | | | |



p. 349

25 cm

for the lamp's output please refer to our bim files (see website). / ors IP68; drivers IP67; IP average rate of the lamp 44.

| nen | К | CRI | en. class | driver/transformer | dimming |
|-----|------|-----|-----------|--------------------------------------|---------|
| 57 | 2700 | 80 | F | not included available on request | - |

Fil de Fer (outdoor)

[Finishes] // Rough iron (untreated metal) is chosen by the designer specifically because of its uniqueness and its natural ageing property. The appearance of any uneven rust patches does not constitute a defect, since it is a typical sign of the ageing process, which might be considerably accelerated in conditions of high humidity or direct exposure to outdoor weathering.

IP67; IP average rate of the lamp 44.

[Cables] // (s) suspension cable. / (el) electrical cable.

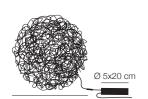
p. 353



| Fil de Fer / outdoor pendant lamp | voltage | source | type | watt | lumen | К | CRI | en. class | driver/transformer | dimmer |
|---|--------------|--------------------|---------------------------------|-------------------|-------|------|-----|-----------|---------------------------|--------|
| F5SIPL / Ø 50 cm / aluminium / steel cables ^(s) / metal braided cable ^(e) / chrome base | | | | 8x max 1W 8W | 552 | | | | | |
| F7SIPL / Ø 70 cm / aluminium / steel cables ^(s) / metal braided cable ^(a) / chrome base | 110V or 240V | 12V DC LED bulb | G4 bulbs (IP65 lampholder)** | 16x max 1W 16W | 1104 | 2700 | 80 | G | electronic 12V DC IP67 | NO |
| F10SIPL / Ø 100 cm / aluminium / steel cables ^(s) / metal braided cable ^(e) / chrome base | | | | 20x max1W 20W | 1380 | | | | | |

weight: Ø 50 8,5 kg / Ø 70 13 kg / Ø 100 18 kg

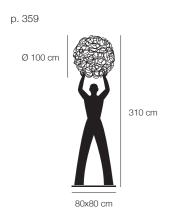
p. 354



Ø 50/70/100 cm

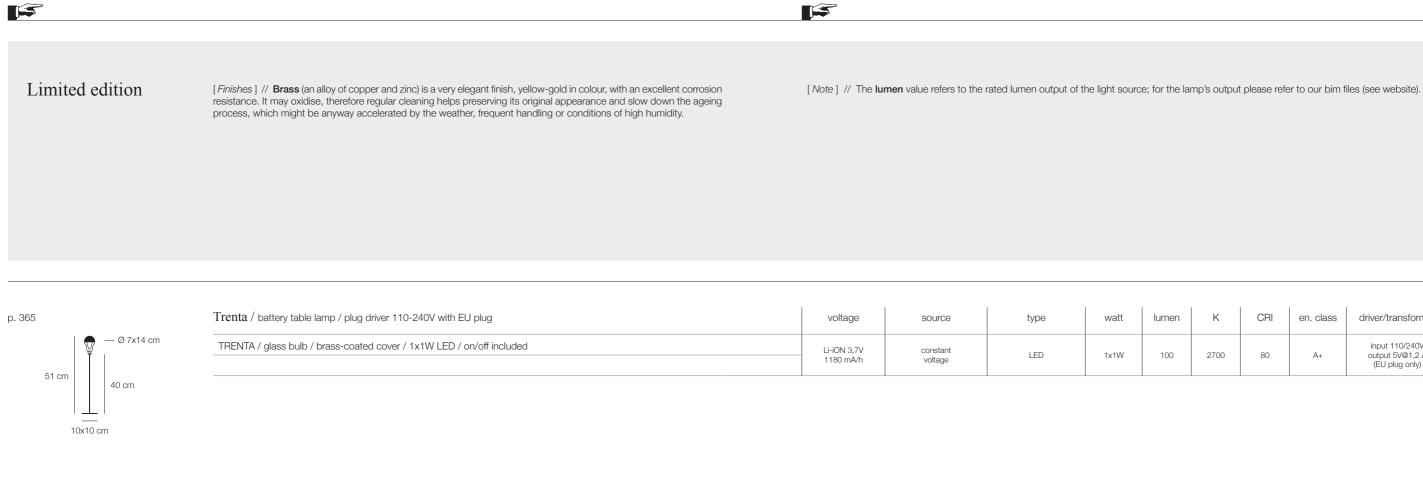
| Fil de Fer F / outdoor floor lamp | voltage | source | type | watt | lumen | к | CRI | en. class | driver/transformer | dimmer |
|--|----------------------------|--------------------|---------------------------------|-------------------|-------|------|-----|-----------|---------------------------|--------|
| F5IPL / Ø 50 cm / aluminium / metal braided cable / black box and plug cable | | | | 8x max 1W 8W | 552 | | | | | |
| F7IPL / Ø 70 cm / aluminium / metal braided cable / black box and plug cable | 240V (110V available on | 12V DC LED bulb | G4 bulbs (IP65 lampholder)** | 16x max 1W 16W | 1104 | 2700 | 80 | G | electronic 12V DC IP67 | NO |
| F10IPL / Ø 100 cm / aluminium / metal braided cable / black box and plug cable | - request) | | | 20x max 1W 20W | 1380 | | | | | |

cable 12V 450 cm / cable 230V (EU or CH) 200 cm



| Uomo della Luce XXL / outdoor standing lamp | voltage | source | type | watt | lumen | К | CRI | en. class | driver/transformer | dimmer |
|--|-------------------------------|--------------------|---------------------------------|-------------------|-------|------|-----|-----------|---------------------------|--------|
| UIPL / rough iron structure / aluminium sphere / black cable, box and plug cable | 240V (110V av. on request) | 12V DC LED bulb | G4 bulbs (IP65 lampholder)** | 20x max 1W 20W | 1380 | 2700 | 80 | G | electronic 12V DC IP67 | NO |

[*Note*] // The **lumen** value refers to the rated lumen output of the light source; for the lamp's output please refer to our bim files (see website). / (*) The drivers for the dimmable version of our outdoor products are larger than their not-dimmable standards. They are available on request with custom sized bases and boxes (see our website for further references). / (**) IP specifics: lampholder IP65 (not protected against immersion); wires and connectors IP68; drivers



| nen | К | CRI | en. class | driver/transformer | dimmer |
|-----|------|-----|-----------|---|---------------------------------|
| 00 | 2700 | 80 | A+ | input 110/240V output 5V@1,2 A (EU plug only) | NO on/off switch included |

TECHNICAL INFORMATION



NO (Normally Open) Button

The LED modules and COB LED we supply in the Lederam (exception made for Lederam F0) and Medousê collection can be connected directly to the mains voltage because they do not require any driver (other than the one already mounted on the module). Compared to traditional light sources, mains voltage LED modules are more sensitive to any interference in the electricity mains, including voltage fluctuation and harmonic distortion, because they have a faster response to changes in voltage.

This means that consequently to this variations occasional flickering or functioning anomaly may occur, but since not depending on the product, they cannot be considered a flaw or defect.

Further than by problems on the line voltage, fluctuations and harmonics may be produced by variable power loads, as those caused by many types of motors and electronic devices. In case of anomalies we suggest to check the electrical system to apply protective modules reducing overvoltage at the connection terminals of electronic components. By means of this modules / filters, any residual voltage is then reduced to an appropriate protective level in relation to the discharge current.

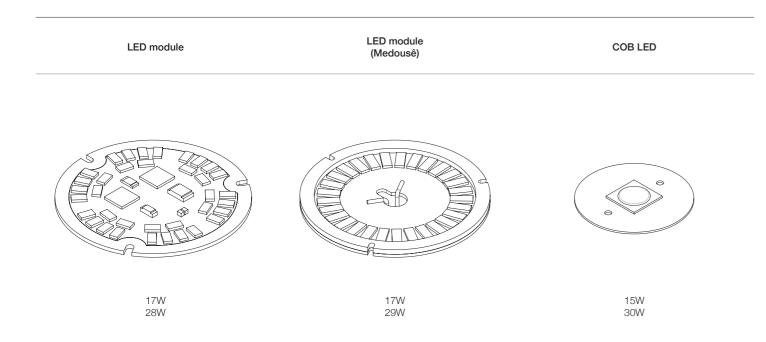
Dimming

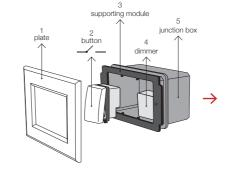
Mains voltage LED modules and COB LED are dimmable using IGBT (trailing edge) dimmers designed specifically for LED sources. Their dimming is extremely delicate: incompatible dimmers may cause irreparable damage to the LED.

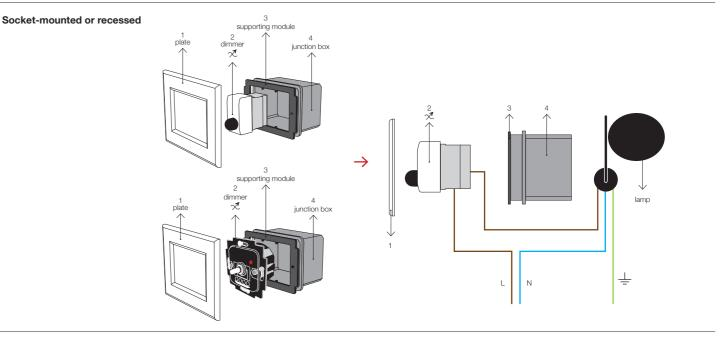
Some dimmers on the market have a NO button (Normally Open button) or they are specific connector socket-mounted or recessed. They are generally inserted into junction boxes; their limited thickness facilitates the installer's task and makes the dimmer fit for installation even in shallow boxes.

Dimmers with an integrated radio dimmer for both manual (NO button) and wireless control are also available.

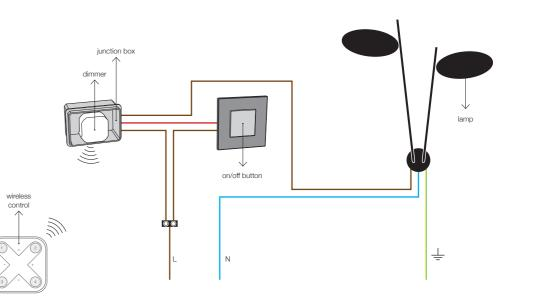
It is important to note that during adjustment (for instance with a cord dimmer) the dimming appears less precise, with some flickering. Furthermore some types of dimmer, even if they have been recommended by the manufacturers themselves, have visible flickering (almost essentially down to a minimum) depending on the mains and on the type of interference present. The problem can be solved by increasing the minimum value setting of the potentiometer on the dimmer.

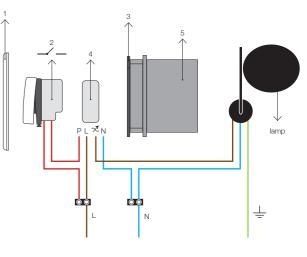


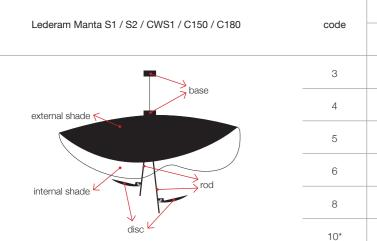




Wireless





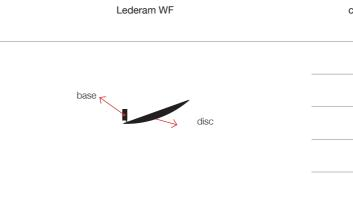


| | sha | ade | | | base | |
|------|----------|----------|-------|--------|-------|--|
| code | external | internal | rods | discs | | |
| 3 | black | gold | black | gold | black | |
| 4 | black | copper | black | copper | black | |
| 5 | white | white | gold | white | white | |
| 6 | white | gold | satin | white | white | |
| 8 | white | white | satin | white | white | |
| 10* | white | white | white | white | white | |

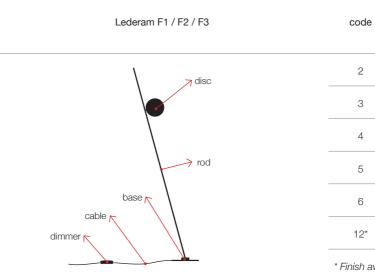


* Finish not available for model Lederam Manta S2









| de | di | SC | joint | base | |
|----|----------|----------|--------|-------|--|
| | external | internal | joint | | |
| 1 | black | black | nickel | black | |
| 3 | gold | black | nickel | black | |
| 1 | copper | black | nickel | black | |
| 6 | white | white | nickel | white | |

| a a da | dis | base | | |
|--------|----------|-------|-------|--|
| code | external | Dase | | |
| 1 | black | black | black | |
| 3 | gold | white | white | |
| 4 | copper | white | white | |
| 6 | white | white | white | |

| de | discs | rods | base | cable | dimmer |
|----|--------|-------|-------|-------|--------|
| 2 | black | satin | black | black | black |
| 3 | gold | black | black | black | black |
| 1 | copper | black | black | black | black |
| 5 | white | gold | white | white | white |
| 3 | white | satin | white | white | white |
| 2* | brass | black | black | black | black |
| | | | | | |

* Finish available for model Lederam F0 only

CHANDELIER



| GOLD MOON | JACKIE O | POSTKRISI | SWEET LIGHT | GOLD MOON | JACKIE O |
|--|--|--|--|---|--|
| Gold Moon Chandelier is supplied | Jackie O Chandelier is supplied with | PostKrisi Chandelier is supplied with | Sweet Light Chandelier is supplied | | Standard Jack Mounting (NG |
| with single pendants with black wires, irregular black/gold shade dia. 20 cm ca. and copper curl directing the beam of light upwards to the shade. Each shade is handmade, therefore the dimensions can slightly change from pendant to pendant. | single pendant with blue cable and nickel curl with lens, to define the beam of light of each pendant. | natural fibreglass spheres with a diameter of 14 or 20 cm. On request it is also available with spheres in different colours or lined with gold/silver/copper coloured leaf. | with aluminium spheres with a diame- ter of 10 cm. On request it is also available with brass or silver coloured spheres. | | ant is mounted onto the base by means of a conne e can therefore be shipped separately from the per |
| | | | | The standard maximu Jackie O Chandeliers is 1 base 5 cm + max per Starting from the maximu | IDARD m height of the codified 20 cm (obtained from H of dant height of 115 cm). m height, the cable lengths s by about 5 cm. |
| | | | | | EQUEST |
| | Ba The Chandeliers are supplied with sat | (up to max 300 cm – dim nearest 5 cm) and dow proportions of the stand composition c Any further customisatio requiring a quotation (NB Each capillary is manually be | aximum cable length lensions rounded up to the nsizing while retaining the ard codes, a custom made an be produced. n entails a bespoke design customized production). ent. A tolerance of about 1 to 2 cm ust be considered as acceptable | | |
| | | | | | On Request (ADJU |
| | | | | TENS | SIONER |
| square 30x30x5 cm / 60x60x5 cm / 9 | 0x90x5 cm 150x30x5 cm / 150x6 | | round Ø 40 cm / Ø 78 cm | cases where the leng adjustment du The tensioner is su Once you ha cable at the desired h reconnected to th (this operation helps pre | ioner is available in those th of the cable requires ring installation. pplied disassembled. ave placed the eight, it must be cut and e inside of the base venting voltage drops and inside the base). |
| | are anchored to the white painted metal frame by are head screws; the nickel cube that covers the s | | | C | 9, (|
| | white | E satin steel | | e push | e release |
| nickel | I cube | | | | Cust |
| | 8) — B | • | | | |

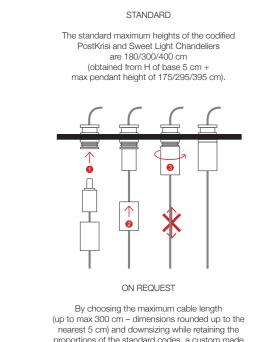
On request we can supply customized designs with different base dimensions, a different number of pendants or with a tensioner instead of a jack connection. The PostKrisi and Sweet Light pendants are interchangeable on the bases, therefore we can also supply mixed Chandeliers.

POSTKRISI

SWEET LIGHT

(NOT ADJUSTABLE HEIGHT)

pendents, facilitating both the shipping and installation itself.

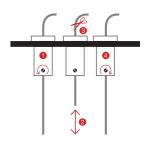


(up to max 300 cm – dimensions rounded up to the nearest 5 cm) and downsizing while retaining the proportions of the standard codes, a custom made composition can be produced.
 Any further customisation entails a bespoke design requiring a quotation (customized production).

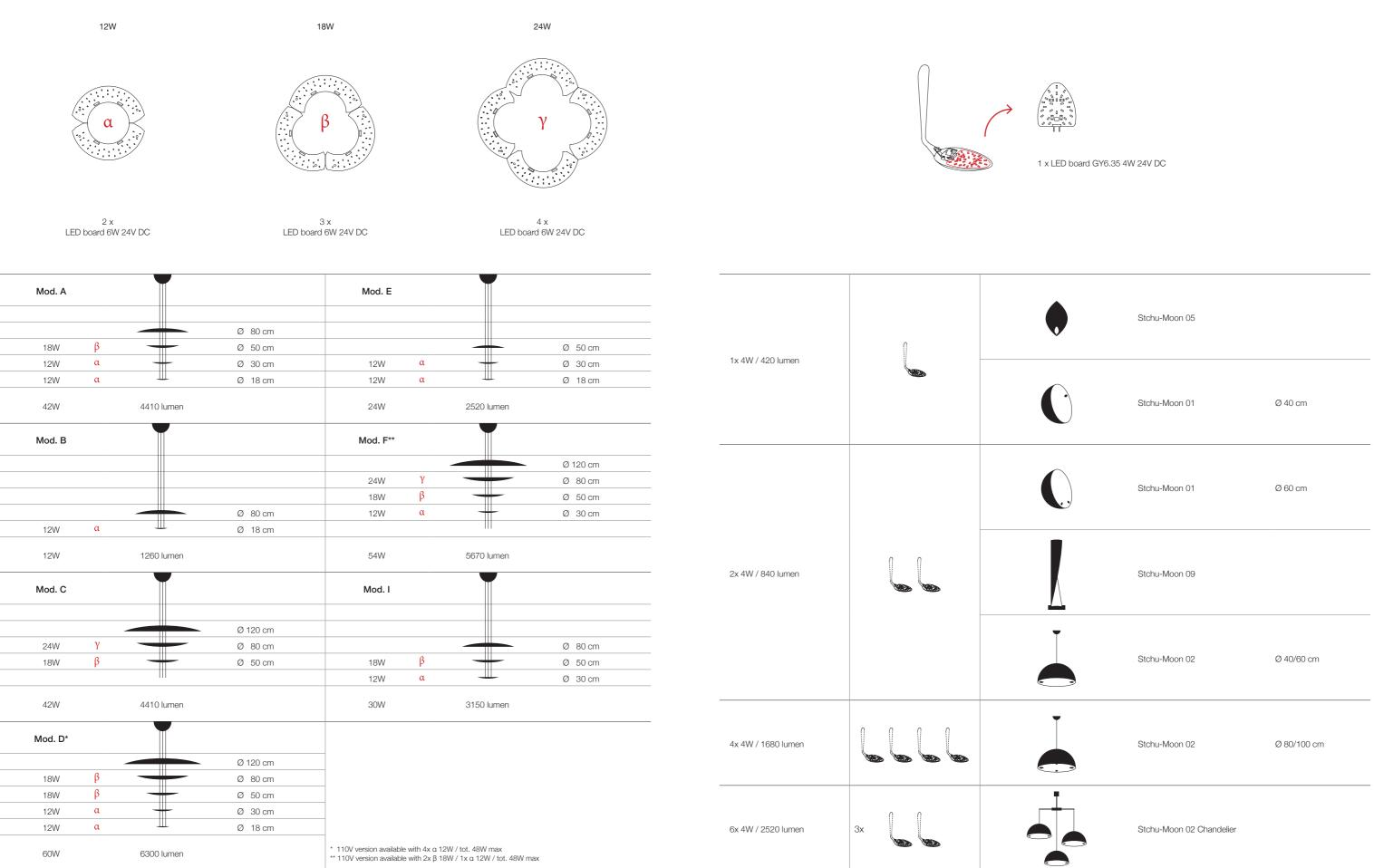
JUSTABLE HEIGHT)

CABLE LOCKING

The version with cable locking is available in those cases where the length of the cable requires adjustment during installation or in case of custom chandelier with bigger PostKrisi spheres (dia. 40 or 60 cm). The cable locking is supplied disassembled. Once you have placed the cable at the desired height, it must be cut and reconnected to the inside of the base (this operation helps preventing voltage drops and tangled ables inside the base).



ustom







| | MB1 | Mini gel box IP68 | _ | | ED6CR | Driver 10W 1 |
|-------|----------------|---|---|---------------------------------------|--------|----------------|
| | | 5,3x3,9x2,4 cm | _ | 230V 230V | | 230V and 12 |
| | | (max 2 connections - connectors included) | _ | | | 3,7x2,3x7 cm |
| | | | _ | OUT 12V | | not dimmable |
| | | | _ | u u u u u u u u u u u u u u u u u u u | | (max 9 lamps |
| | MB2 | Mini gel box IP68 | _ | | CRM | Quick IP68 r |
| | | 5,2x5,3x2,9 cm | | ALLA ALLA | | (max 5 connect |
| | | (max 6 connections - connectors included) | _ | | | |
| | | | _ | | | |
| | | | _ | | | |
| | KP1 | Extension cord kit | _ | | CRS | Quick IP68 I |
| | | 5 mt | _ | | | (max 1 connect |
| | | with mini gel box IP68 for single connection | _ | | | |
| | | (max 1 lamp) | _ | | | |
| | | | _ | | | |
| | ED6 | Driver 10W 12V DC 220-240V IP67 | _ | | KP2 | Extension co |
| Υ | | 7x3,7x2,3 cm / cables 45 cm ca. | _ | | | 5 mt |
| | | not dimmable | _ | | | (max 1 lamp) |
| | | (max 9 lamps) | _ | OUT IN | | |
| | | | _ | | | |
| | ED7 | Driver 30W 12V DC 220-240V IP67 | _ | | FKIPL | Kit box drive |
| Ý | | 11x3,7x2,3 cm / cable 12V 45 cm ca. / plug cable 200 cm | _ | | | Ø 5x20 cm / |
| | | not dimmable | _ | A | | not dimmable |
| | | (max 30 lamps) | _ | | | standard |
| _ | | | _ | | | |
| | ED7D | Driver 30W 12V DC 220-240V IP67 | _ | | FKIPLD | Kit box drive |
| X I I | | 8x8x3 cm / cables 12V 45 cm ca. / plug cable 200 cm | _ | | | 16x10x4 cm |
| | Triac dimmable | | _ | | | Triac dimmab |
| | | (min. 12 max 30 lamps) | _ | | | available on r |
| | | | | | | |
| - | | | _ | | | |

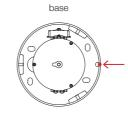
| 0W 12V DC 220-240V IP67 |
|--|
| d 12V connectors included |
| 7 cm - cables 45 cm ca. |
| nable |
| amps) |
| 268 multiple connector / 1 IN & 5 OUT 12V |
| nnections) |
| |
| |
| |
| 268 IN single connector |
| nnections) |
| |
| |
| |
| on cord kit with quick IP68 connectors CRS |
| |
| amp) |
| |
| |
| driver |
| cm / cable 12V 45 cm / plug cable 200 cm |
| nable (driver ED7) |
| |
| |
| driver |
| cm / cable 12V 45 cm / plug cable 200 cm |
| imable (driver ED7D) |

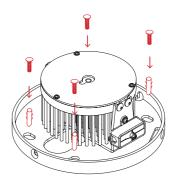
on request

| | MSMP | Supporting modular plate | | |
|---|------|---|---|---|
| A | | for More (MR70/MR100/MR130) | | |
| | | 32x32x32 cm | | WARNING |
| | | (max 3 lamps) | | For stability reasons the lamp must be fastened to a solid surface such as a well or basement; in alternative it can be mounted on the modular supporting plate (ref. L / code MSM) available on request. Before installing the lamp, please check the levelling of the soil and |
| | | | | make sure that it can support the weight of the fitting. |
| | MPT | Peg | | (Medousê weight Ø 30 cm 15 kg / Ø 50 cm 31 kg) |
| | | for More (MR70/MR100/MR130) | | |
| | | 25 cm | - | Example 1 |
| | | | | with basement and supply cable from the side |
| | | | | |
| | MSM | Supporting plate | | base |
| | | for Medousê F | | |
| | | 31x31 cm ca. | | |
| | | | | |
| | | | | |
| | MDCV | Plug cable 230V standard EU (CH available on request) | | Example 2 |
| | | for Medousê F | | with well and supply cable from underneath |
| | | 350 cm | | base |
| | | | | |
| | | | | |
| | | | | |

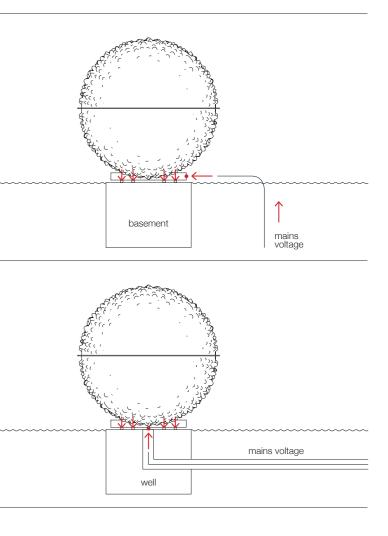
Example 3


with supporting plate 1x code MSM with plug cable 230V 1x code MDCV





lamp base with holes for the fastening (plugs not included)



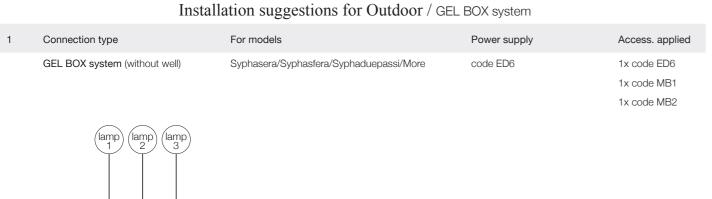


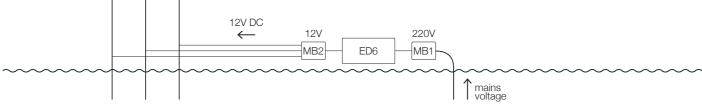
Connection type

GEL BOX system (with well)









Syphasera/Syphasfera/Syphaduepassi/More

Power supply

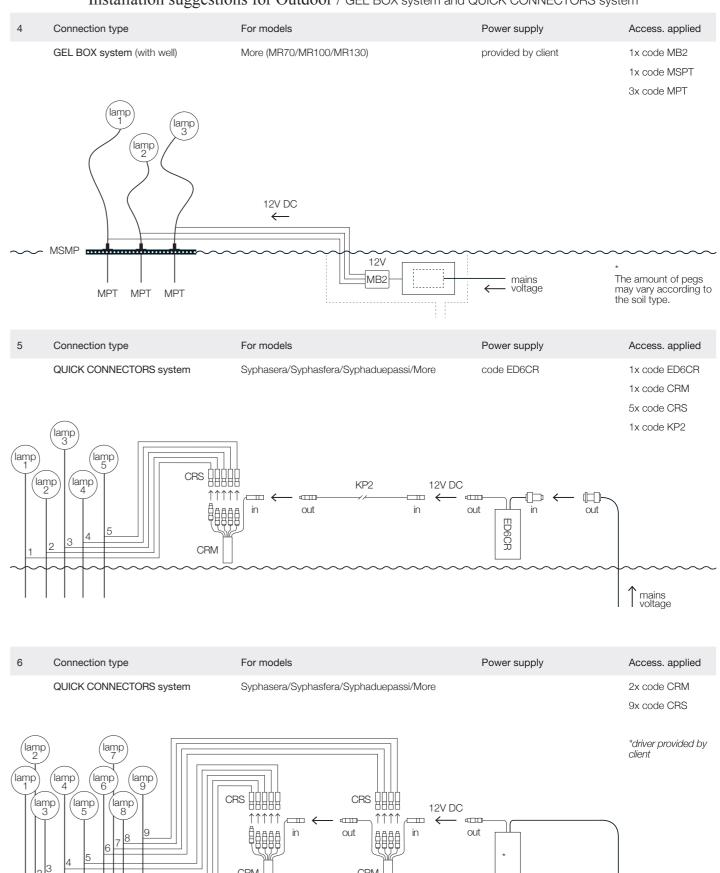
provided by client

Access. applied

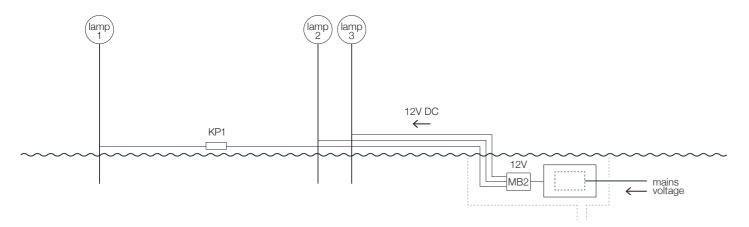
1x code MB2

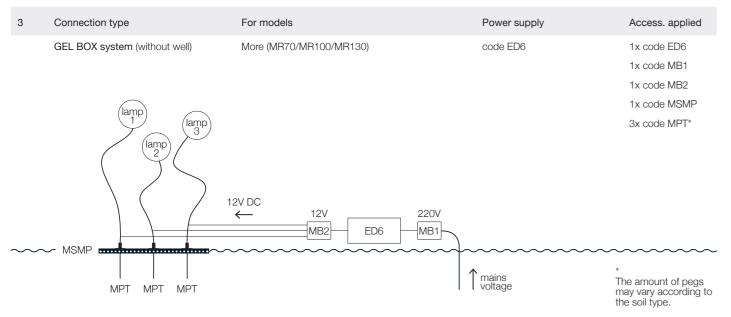
1x code KP1

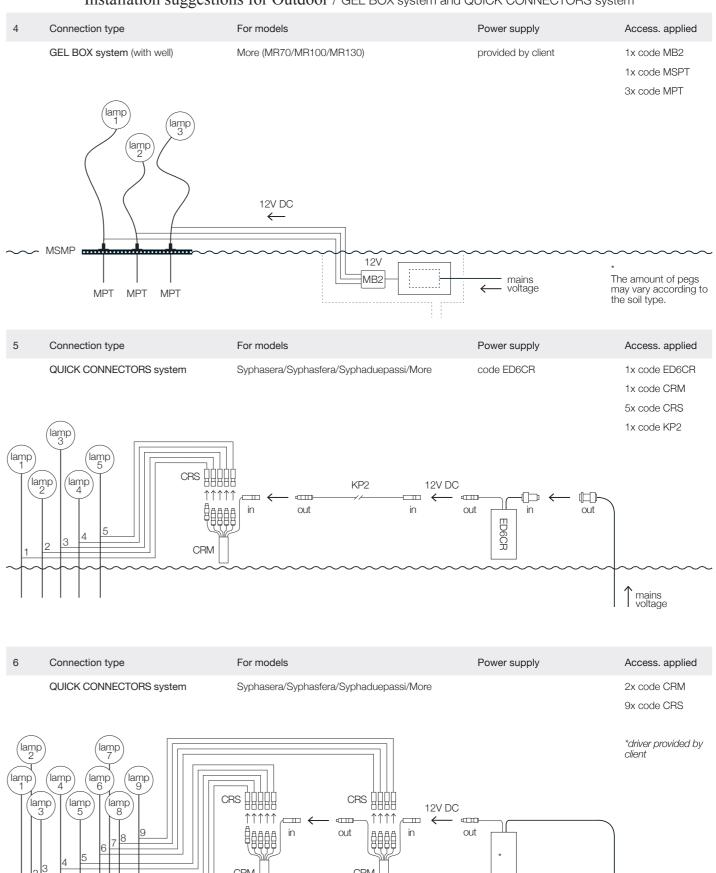
For models

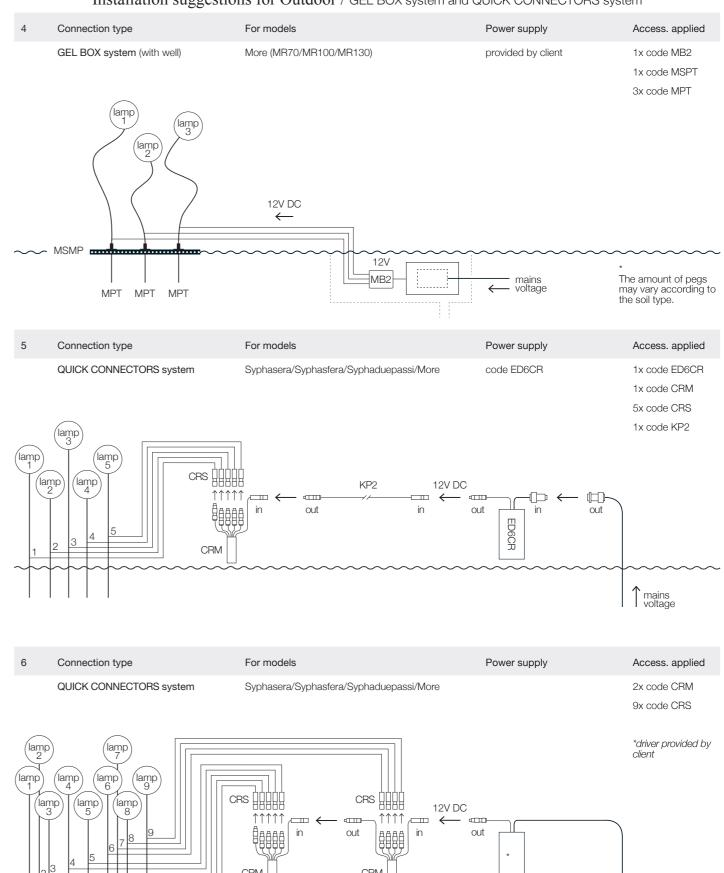


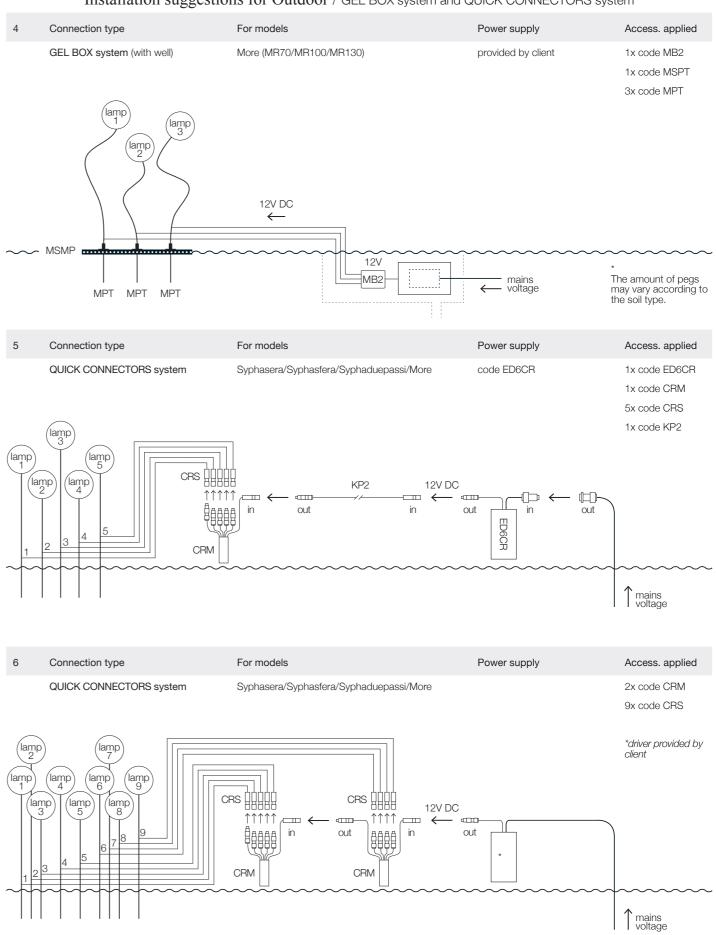
| 5 | Connection type | For models |
|---|-------------------------|-----------------------------|
| | QUICK CONNECTORS system | Syphasera/Syphasfera/Syphad |

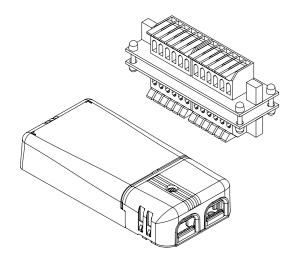








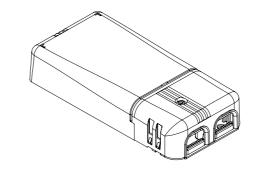




By means of the PSU kit, multiple LED lamps can be controlled simultaneously through a multiple connection board (9x3x5 cm) connected to a driver. In the event of a failure of even a single LED, the board allows the other LED to continue working properly.

It is advisable to install the kit in a technical compartment accessible for inspection at a maximum distance of about 5 meters from the point of installation of the jacks or tensioners, in order to avoid voltage drops.

The technical compartment must be located in an easily accessible place and large enough to accommodate both the wired multiple connection board and the power supply.



By means In the ever properly. It is adviss for inspec installation The techni large enou

| | PSU KITS | |
|---------|---|--|
| K9WS12 | 20W driver kit 220-240V (with ED9) | |
| | min 5 max 12x1W lamps | |
| | Triac dimmable | |
| | driver dimensions 11x5,2x2,2 cm | |
| K10WS12 | K10WS12 20W driver kit 110-240V (with ED10) | |
| | min 2 max 12x1W lamps | |
| | 110V or PUSH dimmable | |
| | driver dimensions 11x5,2x2,2 cm | |
| K11WS12 | 20W driver kit 110-240V (with ED11) | |
| | min 2 max 12x1W | |
| | DALI dimmable | |
| | driver dimensions 11x5,2x2,2 cm | |
| K12WS24 | 30W driver kit 220-240V (with ED12) | |
| | min 13 max 24x1W | |
| | Triac dimmable | |
| | driver dimensions 18x6x3,5 cm | |
| K13WS24 | 36W driver kit 110-240V (with ED13) | |
| | min 2 max 24x1W | |
| | DALI or PUSH dimmable | |
| | driver dimensions 16,5x4,1x3,5 cm | |
| | | |

| | DRIVERS @24V dc | |
|------|--|--|
| ED9 | rated voltage 220-240V | |
| | rated output 20W (min 3 max 16x1W lamps) | |
| | Triac dimmable | |
| | dimensions 11x5,2x2,2 cm | |
| ED11 | rated voltage 110-240V | |
| | rated output 15W @110V / 16W 240V@ (min 1 max 12x1W la | |
| | DALI dimmable | |
| | dimensions 11x5,2x2,2 cm | |
| ED14 | rated voltage 110-240V | |
| | rated output 4W (min 1 max 3 lamps) | |
| | not dimmable | |
| | dimensions 4x2,7x2,1 cm | |
| | | |

By means of the driver, multiple LED lamps can be controlled simultaneously. In the event of a failure of even a single lamp, the other lamps continue working

It is advisable to install the driver in a technical compartment accessible for inspection at a maximum distance of about 5 meters from the point of installation of the lamps, in order to avoid voltage drops.

The technical compartment must be located in an easily accessible place and large enough to accommodate the power supply.

| V lamps) | |
|----------|--|
| | |
| | |
| | |
| | |
| | |
| | |



1.

INSTRUCTIONS FOR THE CONNECTION OF MULTIPLE LAMPS RECESSED FOR PLASTERBOARD WALL/CEILING PEPITA 65 / PEPITA 102 / AMETISTA

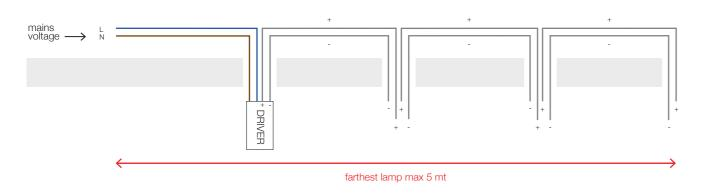




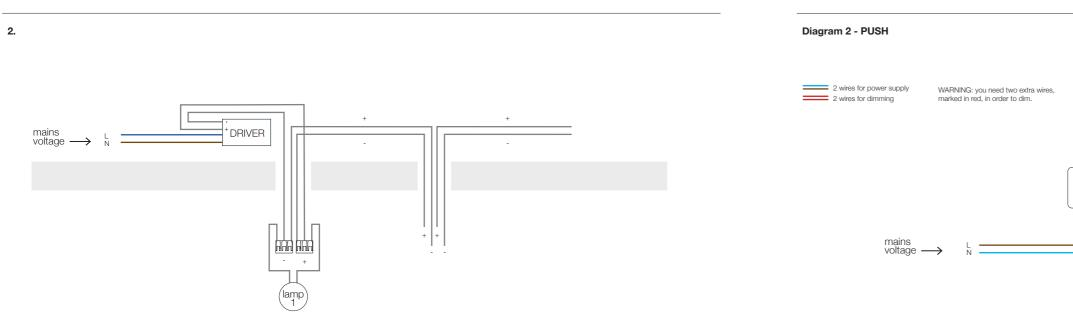
 $_{
m voltage} \longrightarrow$

 1 wire for power supply 1 wire for dimming

WARNING: Our LEDs can be dimmed by using compatible dimmers tested specifically to dim very low loads. We suggest checking the minimum load of the dimmer before installation.



it is recommended to respect the polarity



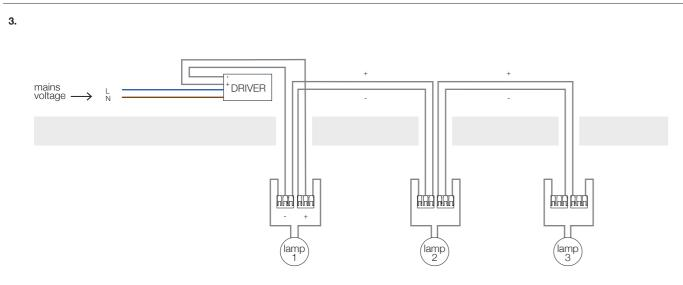
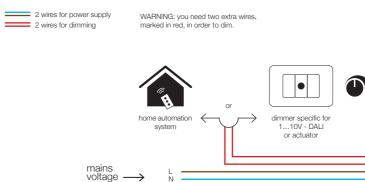
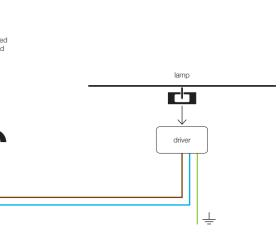


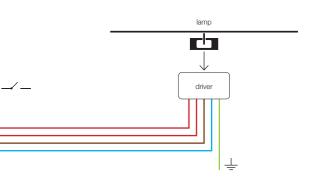
Diagram 3 - 1...10V - DALI

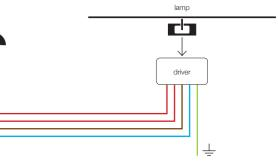


the cable between the lamps is not supplied,

it is recommended to use one with a minimum section of conductors of 1 mmq







Catellani & Smith

Offices

via Cimitero 1/A I-24020 Villa di Serio, BG T. +39 035 656088 info@catellanismith.com

Showrooms

Bergamo Via Borfuro, 1 Bergamo T. +39 035 210193 show-room@catellanismith.com

Milano Salvioni Milano Durini Via Durini, 3 Milano

London Ltd. 7-15 Rosebery Ave Clerkenwell London EC1R 4SP, U.K.

www.catellanismith.com

